

tt spectrum Inc. O

Football Manager

Designed by Kevin Toms This outstanding game of skill and strategy is now widely available and you can join the many thousands of satisfied customers who have purchased the game. This is no five minute wonder you will be playing this game for hours over many weeks (we know - our customers tell us!).

Some of the features of the game:-

- * Matches in 3D graphics * Transfer market
- * Promotion and relegation * F.A. Cup matches
- * Injury problems * Full league tables
- Four Divisions * Pick your own team for each match
 - As many seasons as
 - you like
 - Managerial rating
 7 skill levels

Kevin Iom

Save game facility

Zxet Chart. Home Computing Weekly 16.8.83

originator, Addictive Games, certainly deserve the name." Rating: 19/20 (Practical Computing – August 1983).

"It's my own fault you *did* warn me – I am totally and completely hooked on FOOTBALL MANAGER." (Mr. A. Wright – Lancashire.)

"It is by far the best software game that I have seen for the Spectrum." (Mr. N. Lincoln – Surrey.)

"I congratulate you for a marvellous game which keeps the player enthralled." (Mr. N. Creasey – Gerrard's Cross.)

"I am writing to say what a great game it is. I have spent over 45 hours on it." (Mr. D. Feam – Gloucestershire.)

"Your FOOTBALL MANAGER game is terrific." (Mr. N. Cumming – West Bromwich.)

FOOTBALL MANAGER is the best game I have yet seen on the Spectrum and my personal favourite of all the games on any micro. To the ordinary person if is an excellent view of what can be done in the field of computer games. The crowning glory of this game is the short set pieces of match highlights which show little stick men running around a pitch, shooting, defending and scoring... It is a compulsive game but people who cannot take game sessions of 9 hours or so, which happened on one happy Sunday, will be grateful to know that there is a 'save to tape' option. FOOTBALL MANAGER has everything it could ... The GOAL

Action from the Spectrum version

Available from computer software stockists nationwide, including @ & WHSMITH .

Comments about the game from press and our customers

FOOTBALL MANAGER is the best game I

Spectrum 48K £6.95 Prices: ZX8116K £5.95 (N.B. 3D GRAPHICS ARE NOT INCLUDED IN THE ZX81 VERSION). Overseas orders add \$150

Programmers

To order by mail (p&p tee) send cheques or postal orders to:

Dealers! For urgent stocks send your headed notepaper direct to our address.

Addictive Games Albert House, Albert Road, Bournemouth BH1 182. Spectrum version onl

"YOUR SAME-DAY SERVICE IS BY A LONG WAY THE BEST" (J FARMER, EDINBURGH)

ARE SUPERM

CONFUSED by the vast choice of Spectrum programs? Don't be, we can help. We've played hundreds and chosen just the best of each sort. Details are in our catalogue - free with your first order. It's the only catalogue brave enough to put in the best, leave out all the rest and quote all the reviews! (We produce no programs ourselves - so our choice is impartial) Of course, we have VALHALLA and THE HOBBIT (each £14 95) and MANIC MINER (£5 95), but here are just a few others that may surprise you (and will amaze you if you buy them!)

WE TRY TO SEND YOUR PROGRAMS BACK ON THE SAME DAY WE RECEIVE YOUR ORDER. Phone orders for VISA or ACCESS. 24 hours a day from any country where your own laws allow this! Mail order or phone credit card only All games work with KEYBOARD CONTROL and joystix as shown

Spend more time playing the great programs - and less time trying to find out which they are! In over 40 countries you rely on us to pick the best and send them fast. All games in stock - and tested by us - BEFORE they are advertised! Try us and see

ANY SPECTRUM

DEATHCHASE "Life in the fast lane" Deathchase is essential some of the best 3D graphics I ve seen." (PCGames) Speed your Big Bike through the forest, you can only fire at top speed to kill the enemy bikers, tanks, helicopters. It's a night and day 3D chase that gets faster and faster Amazingly realistic! KEMPSTON STDX. (Micromega) 65.95

THRUSTA HIGHLY ORIGINAL AND FASCINATING NEW ARCADE GAME from a new company⁴ Very near graphics as your beautiful spaceship (with 'real' gravity) pushes and drops rocks to crush the revolung wobbling monsters' eggs before they hatch. Watch out for the guards' Great big smooth graphics make you feel you are really there! Takes a long time to complete each screen. Wellchosen keys but also KEMPSTON STIX (Software Projecta) (5.95

PHEENIX This program has everything superb presentatic graphics and sound Highly recommended (HomeCompWeekly) The full accade-action 5 screens in the best-ever Spectrum 'Phoenix' 5 skill levels. Choice of character sets: demo mode. Crams 48K quality into 16K. KEMPSTON/ AGF STIX (Megadodo) (5.50

THE TRAIN GAME An excedent game original action: absorbing and amusing " (S User) Run your own railway! Change the points to avoid crashes: watch out for hijacking by irate passengers. Full-screen graphics: 30 command keys 2 track layouts: 7 skill levels: 14 sub-levels: Demo mode and Pause while you strike? Very catching hobby NO STIX (Microsphere) 65.95

3D SEIDDAB ATTACK One of the most programs I've seen " (PopCompWeekly) Great 3D view through the turnet of your tank as you patrol the city at night - glowing, luminous skyscrapers. Radar plan shows where you are and were They are 1 or 2 players and amazing flying saucers? You can see the damage they do to your tank as it happens! KEMPSTON STIX (Hewson) (5.95

48K SPECTRUM ONLY

WHIEELIE "Lovely graphucs. very. very dufficult and challenging Excellent value" (Crash) Take off on your SuperDream Bike jump buses and cars, watch out for hedgehogs as you search for the ghost rider. Will you find him? Will you beat hum? Keyboard or ANY STIX. Some of the most spectacular graphics and

sound we've met. Totally involving (Microephere) 55.95 **PI-BALLED** THE PMANIAC'S O'BERT'' Forget the homble reggae fipmide (you will eventually) and concentrate on anging the colour of the PYRAMID OF PI. Watch for the Piman and Sid the Snake, the Bouncing Balls, Col and Jas. 66 screens: transporter discs: graphic jokes: Buy it, it a conderful! KEMPSTON STIX (Automata) CS.00

HUNTER-KILLER AN EXCELLENT SIMULATION ' (PersCompNews) Captain your own S Class submarine hunt down and kill the enemy sub 18 controls (PROTEK STICK helps) dive, surface, chart your course, watch through your periscope the 3D target. Full-screen control room: chart room: penscope view. Quick-kill practice mode. Good full-screen graphics. Watch the track as your torpedoes run towards the enemy (Protek) 67.95

DENIS AMUSING and highly original text adventure As Denis Thatcher, you travel up to 96 locations, seeking peace in the pub You need to find a drink every few moves, while dropping in on the Royals, the MPs and, eventually, the Pope wearing a truss and carrying a lawnmower. It is all guite mad and lots of fun. 100% m/c. NO STIX. Written with THE OUILL (only £14 95) The Thatcher adventure is by (Applications) CS.50

PAINTBOX 'If you we been looking for a Spectrum graphics and this is one of the best "(PopCompWiky) We we tried it. and, as they say, even a child can use at to define up to 84 User-Definable Graphics, draw all of them on-screen, save them to your programs, then there's the 2-speed haves drawing program and the 28-page manual and it is the most useful utility we've ever used KEMPSTON/ANY CURSOR STIX (Print&Piotter) £7.70

ALCHEMIST 'Graphically, this is probably the best game Imagine have produced '(PopCompWeekly) Beautifully graphic arcade/adventure - as pretty as ATIC ATAC (£5.50) but enturely different Amazing full-screen apparently endlessly different graphucs as you search for the 4 parts of the Spell, turning yourself into a Golden Eagle from a Wistard (and back). Cast spell, fight the monsters with lightning bolts - and don't forget to eat too! Astounding MOST STIX. (Imagine) (S.50

THE FOREST The world a most realistic adventure game (PersCumpNews) RAVE PEVIEWS all over for thus mputer simulation of onenteering, you really feel you are map-making as you for the Control Points. Draw 3D diagrams of the terrain, contour maps and feature

waps. And there is 37kms of unmapped country for you to discover 32 page manual helps STEX (Phippe) £9.95

STONKERS Excedent the best war game / we seen very addictive "(Crash/ The best battle game graphics yet. NOT an accede game: Simple psysterk (MOST STDK) control but the brain is in your strategy and tactors as you deploy and supply your troops. Beautiful large and small-scale maps of the battle area, moving graphics, great sound, tickertape messages. 2 skill levels. You are on the your first decision. NOW' (Imagine) (5.50

GO TO JAIL Excellent graphics are used to make a very impressive display indeed highly recommended The best computer version of the famous game. From 2 to 5 players uncluding the Spectrum if you wash It is ruthless, but honest. Every original feature is faithfully reproduced ind the screen display (which scrolls helpfully) is simply incredible. NO STIX. (Automata) 05.00

HALLS OF THE THINGS ne Thave seen no other game runs with such speed smoothness of action hocal quality " (ZX Compl Explore an 8 storey maze, find treasures, avoid hastles but this time it a all graphic and you can see yourself waving your sword' Brilliant use of 19 command keys NO STIX (Crystal) £7.50

CHARGE PROGRAMS TO **VISA OR ACCESS** CALL 01-789 8546 (24 Hours)

	RE SUPERMARKET, 87 Howards Lane London want to cut this magazine, write your order out carefu	and the second second
and quote this :	number: ZXS.	
IOWD 8 3	Computer which is a SPECTRUM Lenciose a cheque ware Supermarket OR Charge my VISA/ACCESS/EUI	POmade
MASTERCARD	number	
Signature	and the second	
iease write cie Vame	arly. If we can't read if, you won't get it	
Address		
*		
	Postcode	
Phone, if any, if	n case of query	
14.8	PROGRAM NAME	Price
		£
	and the second second	£
	and the second sec	£
	A LOCAL PROPERTY AND A	£
		£
A 202		6
POSTAGE	U K Add Stip only per order	£0.55p
AND	EUROPE Add 55p for each program	1
PACKING	OUTSIDE EUROPE Add E3 for each program airmail	6
1	OUTSIDE EUROPE ADD LI TO TOTAL TOTAL	6

Editor: Ray Elder Editorial Assistant: Fiona Eldridge Group Editor: Wendy J Palmer Advertisement Manager: Barry Bingham Divisional Advertising Manager: Beverley McNeill Copy Controller: Ann McDermott Managing Editor: Ron Harris Chief Executive: T J Connell

Origination and design by MM Design & Print, 145 Charing Cross Road, London WC2H OEE.

Published by Argus Specialist Publications Ltd, 1 Golden Square, London W1R 3AB.

where we get our say and you get yours. Galactoids14

Incredible! A machine code game for any Spectrum, easily entered in BASIC and provided by master programmer, Gavin Smyth.

Logo and Turtles . 20

There has been a lot of interest lately in the use of languages on the Spectrum other than BASIC – FORTH is already available. In this article, Tim Hartnell discusses Logo, a language currently under development for the Spectrum.

Taken to Book 2

A scoop for ZX Computing! A program taken from the new book, '100 Programs for the ZX Spectrum' by I McLean and J Gordon.

Spectrum Lessons 28

Mike Edmunds goes back to school to give us his thoughts on some of the new educational software available for the Spectrum.

Battlefield . .

Tanks for the memory! A real challenge to your driving skills from James Thurlby. Martiple Martin

CONTENTS



. # 577

Guitar Tutor

Our thanks to Alan Renwick for this superb Spectrum program. Use it yourself, enter it for a musical friend or take it to school to impress your music teacher.

Moonlander 44

Can you bring the Spectrum shuttle to a safe landing? Find out with Gary Moore's excellent game.

Readers' Reviews . 48

Cutting comment or pleasing praise the opinions in this section are entirely up to you.

Editor's Project ... 53

How did we produce the listings herein? Can the Spectrum be used for word processing? Find out all this and more in this month's exciting instalment!



'Cleanliness is next to Godliness' - so says J Dave Rogers in this ZX81 game!



There must be 101 uses for Nigel Salt's all-purpose Spectrum filing system. How about keeping track of all the ZX Computing contents?

ZX Computing is published bi-monthly on the fourth Friday of the month. Distributed by: Argus Press Sales & Distribution Ltd, 12-18 Paul Street, London EC2A 4JS. 01-247 8233. Printed in the UK by: Garnett Print, Rotherham and London.

The contents of this publication including all articles, designs, plans, drawings and programs and all copyright and other intellectual property rights therein belong to Argus Specialist Publications Ltd. All rights conferred by the Law of Copyright and other intellectual property rights and by virtue of international copyright conventions are specifically reserved to Argus Specialist Publications Ltd. Any reproduction requires the prior written consent of Argus Specialist

Publications Ltd. Argus Specialist Publications Ltd 1984

Shoot and Decide . 68

Gone but not forgotten - we bring you Shoot the Target and Decision Maker two ZX80 programs from Mike Haslam.

he ZX81 Soft Selection72

Nick Pearce gives us his considered opinion of some of the latest ZX81 software releases.

Club Corner 76

Want to find out more about computing? Exchange articles and ideas? See our club page for details of national and international ZX user groups.

Ouicksoft . . .

Clive Smith looks at a miscellaneous selection of Spectrum software.

Competition . 80

Fed up with untidy leads? Putting pen to paper could be the answer to all your problems! Win a super computer cabinet in our easy-to-enter competition.

Maniac Munchers . 83

Go for your guns in this original Spectrum challenge from M Parrish.

All Change

Put more character into your Spectrum programs with this useful utility from P Matthews.

The 1K Corral

The best of 1K programs to try, modify and enjoy from a selection of readers.

Graph It!

Don't just write it, graph it! A plotting program from Paul Bates.

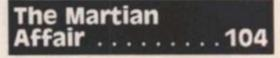
The Petron Trichord

Making music and sound effects on the ZX81 or Spectrum is easy with this unit or is it? Colin Christmas investigates.

97

The Soft Touch . . 100

What's new on the Spectrum software scene? James Walsh has taken a look.



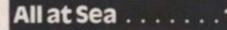
The ZX81 takes you where no man has ever been before! A Turner pilots you to this adventure game.

Biorhythms

How are your emotional, physical and intellectual states? More to the point, what are they? All is revealed by Patrick Garfield.

News 117

Our regular round up of new releases and events in the world of ZX computing.



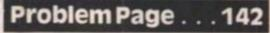
Sail round the world in the comfort of your own home. A fascinating simulation for the ZX81 from Eric Hutchinson.



Fight the forces of evil with HT Walker's Spectrum adventure.

Bookshelf

Patrick Cain examines a selection of the latest computer books and is pressed into giving a report.



Peter Shaw gets to grips with more of your difficult, unusual and infuriatingly awkward guestions.

Conversion Tips 145

The grass is always greener... David Nowotnik helps you get to the other side of the fence with the aid of his conversion sheet.



A reference guide to the ZX80, ZX81 and the ZX Spectrum. It's all here!

Please note that Sinclair, ZX, ZX80, ZX81, ZX Spectrum, ZX Microdrive, ZX Interface, ZX Net, Microdrive, Microdrive Cartridge, ZX Printer, and ZX Power Supply are all registered trademarks of Sinclair Research Ltd.

Subscription rates: UK £12.70 including postage Airmail and other rates upon application to ZX Computing, Subscriptions, PO Box 35, Wolsey Wolsey Road, Hemel Hempstead, Herts **HP2 45S**

ZX Computing is constantly on the look-out for well-written articles and programs. If you think that your efforts meet our standards, please feel free to submit your work to us for consideration. All submitted material should be typed if possi-ble; handwritten work will be considered, but please use your neatest handwriting. Any pro-grams submitted should be listed, a cassette of your program alone will not be considered. All pro-grams must come complete with a full explanation rams must come complete with a full explanation of the operation and, where relevant, the struc-ture; Spectrum programs should be accompanied with a cassette of the program as well as the listing

All submissions will be acknowledged and any published work will be paid for at competitive rates. All work for consideration should be sent to the Editor at our Golden Square address.

GET THE RIGHT ANGLE ON YOUR SPECTRUM

Trickstick turns your Spectrum into the most sophisticated games machine in the world. Your fingers rest on the Trickstick's six sensitive pads (four directions and two fire buttons) and the harder you press the faster you go or the harder you turn.

Trickstick works by picking up mains hum from your body and converting it by an ingenious circuit design directly into digital input. Proportionality gives vast possibilities for more interesting games.

- Each Trickstick comes with its own interface included in the price.
- Up to eight interfaces can be stacked into each other for 1-8 simultaneous players. (Own 1-8 player game is Attaktics at £10).
 - Works with most Kempston compatible software, and with our new programmable adaptor (£10 for Trickstick owners) it works with ANY software.

RICKSTICK

- * Easy to program, even for proportional games.
- * In the shops soon. Now available by mail telephone order at £34.50

TRICKSTICK-The revolution that Runs Rings round ordinary joysticks

THE 80k SPECTRUM - 257.50

Upgrade your 16k Spectrum to a full 80k with the SP80 a 64k expansion kit giving two 32k pages above address 32767 Not recommended for beginners, but ideal for the serious programmer Pages are switched using software instructions only and an LED indicates which page you are on The other page is isolated from the system, but retains, all its information until switched back

The SP80 simply plugs into the sockets in the 16k Spectrum. Full fitting instructions are provided it is easy to fit and no soldering is required

See 48/80 FORTH for another angle.

UPGRADE YOUR ISSUE 2 OR 3 SPECTRUM FOR JUST £23 AND GET A E4.50 COPY OF **BEYOND HORIZONS** ABSOLUTELY FREE

The SP48 simply plugs into the sockets provided by Sinclair in your Spectrum. Easy to fit, full instructions provided and no soldering. Fits both Issue 2 and Issue 3 machines and gives you a standard 48k Spectrum. And no other expansion kit allows you to upgrade later to the 80k Spectrum. Over 20,000 16k Spectrum

owners have already upgraded with the SP48 Join them And you get a free copy of BEYOND

HORIZONS, so there's yet another angle to look at

48/80 FORTH - E14.95

The latest, best and most complete version of this popular language for the spectrum FORTH runs many times faster than machine a tonic if you re fed up with all those 20100

Each tape includes both a 48k version and an 80k version ifor use on Spectrums upgraded with our SP80 SP48 owners are offered a part-exchange price of £18 if they

The manual provides both the normal technical definitions of the language and an outstanding brief introduction for the beginner Each tape also includes a superb EDITOR program to give you full control of the 16 (48k) or 32 (80k) disk screens

A FORTH TOOIKIT Igiving floating point etci and an extension for the Microdrive will be available shortly 48 80 FORTH uses standard FIG-FORTH definitions with extensions to exploit the special characteristics of the Spectrum, including BEEP ifor real arcade quality sound), DRAW, PLOT and CIRCLE

BEYOND HORIZONS - £4.50

This teaching program has already made computing less mysterious for thousands of people. It guides you through the Spectrum 48k memory, teaches you to PEEK and POKE systems variables, shows you how the display file and colour attributes work, how a BASIC program is stored byte by byte, and much much more. Outstanding value for those who get stuck on the second half of the Spectrum manual

Trickstick £34.50	
Attaktics £10.00	
SP48 (Issues 2 & 3 £23	
SP80 £57.50 (Please specify which issue) 48/80 FORTH £14.95	
Beyond Horizons £4.50	
Programmable interface £10 (with Trickstick)	
Postage E0.65	0.65
My Access/Visa number is	
Name	
Address	
East London Robotics Ltd., Cate 11, Royal Albert Dock, London E16	
London E16 24 Hour Access and Visa ordering 01-474 4430	

Welcome

An anniversary

Two years ago this month, I had my first close encounter of the Sinclair kind. The speed of development in the field of home computing has already created a generation gap and many old hands can be heard muttering "I remember when"

Way back in the good(?) old days (1981-2) computers were for the dedicated hobbyist; fanatics huddled in secret dens reading underground publications and wielding unlicenced soldering irons.

Sir Clive, then simply "Uncle" Clive, changed all that with ads in the national press for the ZX81. The result of this flagrant exposure was an interest in the erstwhile 'boffin' magazines and they in turn began to cater for the users of the new machine.

I remember looking for these rare publications lurking at the back of the occasional specialist newsagents, the joy and excitement when one actually featured a 1K ZX81 program! Who cared if it was bug ridden and mediocre — it was recognition!

Then came the advent of the magazine for the "home computer user", two at first, catering for all the machines: one being for games players and the other with a bias toward programming.

A strange phenomena was observed with these generalised magazines — the programs for the other machines always looked better than the ones for your machine. The era of the program converter was born.

At this stage of the proceedings, the breed of computists was special indeed. Owing to late deliveries and especially the infamous RAM pack wobble, programmers tended to be possessed of infinite patience and almost mystical fatalism.

Many names which were to become part of the legend of Sinclairology were born at this stage, often in garages, back rooms and other unlikely places. Names to set the heart pounding, DK'Tronics, Artic, Mikro-Gen, to mention only a few.

I suppose commercialism arrived with the Spectrum. The possibilities for high class pro-



gramming, from games to home business, was soon spotted by the software houses.

Meanwhile, on the publication front, the magazines had expanded and developed into a specialist range. Each of the makes of machine had at least one magazine and in the newsagents, they had emerged from behind the 'glamour' magazines and womens' weeklies and taken over whole counters.

Soon the first colour, full page advert appeared, the era of professional software had arrived. More monthlies, bimonthlies, quarterlies, weeklies: the shelves creaked!

Today's programmer seems to be generally more demanding and less likely to accept delays and problems. Quite rightly too, we have now reached the age of mass production.

Although many bemoan this raising from the level of the specialist to that of the "every home should have one", I continue to be excited by the expanding field of human ingenuity.

The launch of the QL, the latest in the Sinclair range, continues the saga and, whilst I don't long for the "good old days", in the words of the well known welsh comedian, I'm glad that "I was there!"

(Excerpt from "A Biased View" by Ed)

Who and what

Seriously though, this issue is something special. All our regular writers are here plus a few new names to grace the pages of ZX Computing.

We welcome and introduce Mike Edmunds who assesses some of the educational software, Clive Smith who looks at the more unusual programs and Colin Christmas, a man of music, who checks out a musical box for the ZX81/Spectrum.

And of course, our readers who provide some of the best programs published. Try Galactoids, a machine code game for any Spectrum which is entered by an easy BASIC program; Datafile, a comprehensive filing program or Guitar tutor, have you ever fancied yourself as a budding Eric Clapton? Programs abound for all tastes; games of logic or reaction, utilities and hints and tips. Also news, reviews - what more could you want? A competition? Of course!

This issue also sees the result of my project to produce a clearer listing printout and I'm sure you'll agree that they are much easier to read. This should mean less eyestrain and less chance of making an error when entering them. I tell you all about how it was set up in this issue, and also how feasible it is to use the Spectrum for word processing.

Service with a smile?

Being a computer nut myself, I often phone companies as a private individual and not in my capacity as Editor. There seems to be a wide range of attitudes between companies and, in general, this tends to reflect on their product.

The next time you decide to spend your well earned cash on that ingenious device advertised in the mags, try giving the company a phone call first to ask for more details. You'll get a good idea of the product from the attitude they adopt on the phone!

I think this ties in with my comments on the development of the market, there are many who are meeting the challenge and are full of enthusiasm and energy but unfortunately, some are still in the back room days.

Contributions

We are always on the lookout for good programs and articles for future issues of ZX Computing, and where better to look than to our own readers. If, when reading through the magazine, you think you can write programs as well, or better than, our present contributors, then let's hear from you.

All contributions are, of course, paid for at very competitive rates. So if you've got your eye on a new ZX add-on or you'd just like to supplement your pocket money, get writing! It is vital, though, that all the programs you send us are totally original, and not 'borrowed' or 'adapted' from other magazines or books. (When Tim Hartnell was siting in the Editor's chair, he even received 'original' contributions he himself had written for his own books!)

Any kind of program (business, domestic, educational, or just fun) will be welcomed, but particularly those which use ZX BASIC in clever and efficient ways, or those which employ certain routines which can be re-used on other programs.

Program listings are vital, along with a clear explanation of how the program is constructed, what it does and what the user can expect to see once the program is RUN (a screen dump is particulary valuable in this respect). When submitting Spectrum programs, it is very important to remember to enclose a cassette of the program as well as the listing, as this will allow us to check the program before publication.

The last word

Enough of the introduction, on with the show!

Ray Elder

Home and DI?

Dear ZX Computing,

It was great to see my program, Home Base, published in the Feb/Mar issue of the magazine. However, I have noticed a couple of small faults which I would like to correct.

In line 5, the GO TO 8 can of course be omitted as line 8 comes next anyway! A more serious fault occurs on line 2025 where it reads 7 and not 8. The correct line should be:

LET DI = DI + 1:IF DI < 8 THEN GO TO 2035

This error means that there would be no level 7. I hope this didn't spoil anyone's enjoyment of the game and apologise.

Yours faithfully, David Naylor Leeds

Don't get the hump!

Dear ZX Computing,

Thank you for the review of our utility, Grasp (price £6.50) in the Dec/Jan issue of ZX Computing, but you gave us the wrong name! To avoid confusion, it should be Came! Micros (not software) at 33a Commercial Road, Weymouth, Dorset.

Could we also mention that, in response to users' requests, a separate User Guide with fully worked examples should now be available. This will complement the reference manual provided with the cassette.

Yours faithfully, J R Keneally Weymouth



Ins and outs of Nuclear Attack Dear ZX Computing,

I'm sure that many of your readers who typed in the Nuclear Attack game in the Dec/Jan issue will have had trouble with their bombsight and firing. This is because the keyboard scanning system which the author used does not give the same result on all Spectrums. He is not alone, some commercial companies have slipped up on this!

The command which is causing all the problems is the IN function and any program published which uses this is likely to give some people problems. The easiest way to change your program is to check the value returned by the IN function when no key is pressed: the value assumed by the program is 255 but mine returned 191.

To check enter the following line:

9200 PRINT AT 0,0;IN 65278: GO TO 9200

You can have the original program in the computer while you do this if you wish, and type GOTO 9200 newline. The number displayed at the top of the screen is the default or base value; pressing any key on the left-hand half of the bottom row will cause the value displayed to change.

Once you know the base value and the specific values for particular keys then you can adjust the control values accordingly. Replace 65278 with each of the numbers used in the program. (Note 65022 is checked but not used – probably left over from an earlier version and can be left out.) Find out the values for specific keys and then alter lines 135,990,1010 to 1 0 3 5, 2050. Here are my alterations based on the base value of 191, if this is the number which your Spectrum produces then you only need to make these changes. 135 and 990 to:

IF IN 65278+IN 64510+IN 57342+IN 49150<764 THEN GO SUB 1000

Delete lines 1010 to 1035 inclusive and replace with:

1010 LET x = x + (IN 64510 = 187ANDx<30) - (IN 64510 = 189 AND x>0) 1020 LET y = y - (IN 57342< 191 AND y>0) + (IN 49150< 191 AND y<19)

Alter line 2050 to:

2050 IF IN 65278 < 191 THEN GO SUB 6000

I hope that this will help you to get this and other programs working and I would like to say that even with the odd error, I think ZX Computing offers the best variety, reviews and all round value of any of the magazines on the market.

Yours faithfully, A Herbert . Somerset

p

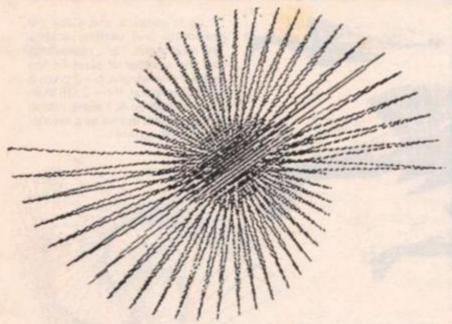
Round and round

Dear ZX Computing, I enclose a short program which draws Spirals. Usually you input 1 for the x and y values but if you enter a greater or lesser number, then the pattern drawn is bigger or smaller.

5 INPUT X,Y 10 INPUT "A Number please ? "; 15 PLOT 128,88 20 FOR a=0 TO 500*PI STEP PI/P 30 DRAW X+a+5IN a,Y+a+COS a 40 NEXT a

As is usual, x and y are the horizontal and vertical scales. The next input, "p", represents half the number of sides of the spiral. For example, p = 2 gives a four sided spiral. If p = 2.05 then there should be 4.1 sides which the computer draws as a revolution of the square.

ZX COMPUTING APRIL/MAY 1984



Try these values for p, with x and y equal to 1 in each case:

0.98, 2.05, 0.85, 1.55, 2.35, 1.33

Then try varying x and y eg:

x=0.5, y=0.4, p=0.77;x=0.2, y=0.15, p=1.33

An even wider range of pattern can be obtained by adding "OVER 1" to the program.

Yours faithfully, Simon White Gloucestershire

ZX international

Dear ZX Computing, We take this opportunity to introduce ourselves as one of the leading institutes providing computer education and training in India. We conduct courses in BASIC and COBOL as well as System Analysis and Design.

We have been retained by some of the leading schools in India to conduct computer training classes for school children in the age group of 8 years and above. We have developed some schedules for these lessons and have commenced experimental classes already. These classes have been designed so that practice sessions are held on the ZX Spectrum.

Through the columns of your magazine we would like to request readers to let us know about any special educational software that may be available for this age group. Since this is a pioneer venture in India where computer training has been introduced at middle school level, we request readers to give special consideration and send us as much material as possible to make this scheme a success. Thanking you. Yours faithfully,

Aren Luther, Systems Manager International Systems Services (P) Ltd 810 Meghdoot

94 Nehru Place New Delhi India

Dear ZX Computing,

Could your readers help me with a problem that I have come across? Are there any companies that sell programs of basic or intermediate German for the 16K ZX81?

I would be grateful for any help you may be able to give and may I say many thanks for a brilliant magazine which even manages to find its way to Germany.

Yours faithfully, LCPL M A Jones W Germany

We will forward any information from readers that will help Mr Jones with his lanuage problem.

Motor mechanics

Dear ZX Computing, I have enjoyed Toni Baker's

"CAR RACE" LINE "race code"CODE 10200 60 SAVE "race SAVE 32768, VERIFY ""CODE 40 50 STOP 60 32768: LI PRINT AT LOAD CLEAR CLS : PRINT AT 3,1; "CODE 1; "STHEFT"; " = LEFT"; AT 3,19 "; AT 4,19; "SECOS"; " = RIG T 7,10; "SYMBOL"; AT 8,10; "SH " = ACCELERATOR"; AT 21,5; "P ANY KEY TO START" PRUSE 0 AT 4 ĤΤ HT";AT RESS ANY KE 80 Ø RANDOMIZE USR 33661 CLS 100 2

Listing to load the machine code in the racing car game, Dec /Jan

series of articles on machine code and would love a lot more on machine code in future issues.

Could I point out eight faults in an otherwise superb racing car game in the Dec/Jan issue. All the following is in hex:

1 At address 8103 it should be 69 instead of 49. This produces the correct lower case "i" in "Distance" in the window. 2&3 At address 8164 and

283 At address 8164 and 8165 these bytes were missing and should be 11 (Code for PAPER) and 07 (Code for WHITE).

4 At address 82A1 it should be D8 RET C and not C8 RET Z. 5 At address 82C7 there should be a RET instruction eg C9. This

one was missing. 6&7 Now comes the crucial mistake that was difficult to find. The call address to the ROM CL-SCROLL for scrolling the lower part of the screen was in the reverse order eg: CD 0E00 which means CALL 000E, and is not the place to call. It should have been CD 000E which calls at address 0E00.

8 The last error is at address 8351 which is C0 meaning RET NZ. It should have been C8 which means, as the mnemonic at the side in the magazine says, RET Z.

Thank you again for a wonderful magazine and I hope these corrections are of help to some of your readers though I think Toni Baker's articles are so good that most of your readers will have worked out the program for themselves.

Yours faithfully, Adam M Momcilovic West Yorkshire

Our thanks also to Ray M Tarr of Bracknell and Andrew R Broome of Macclesfield who pointed out these errors in the Dec/Jan issue. Andrew sent in the listing above which loads the machine code, prints screen instructions and starts the prooram.

Feeling sheepish

Dear ZX Computing,

I think Toni Baker's machine code series has been superb. Once again could I point out several bugs that have crept into the printed version of the Wordsheep program in the Feb/Mar edition of ZX Computing.

Starting from page 45, the corrections are as follows:

1 23 instructions after ORG EB00, the mnemonic LDIR is correct but the coding says ED80 which means LDI. This should have read EDB0.

2 On the same page, the first instruction after ORG EB68 reads LD, BC, 0060 which is correct but the two bytes in the coding are the wrong way round. They should be 016000 and not 010060.

3 Over on page 46 the next instruction after A RANDOM should read JR NZ, R RAN-DOM. The coding, 20FD, is then correct.

4 Seven instructions after TRANSFER U in the next column, the nmemonic LD BC,8003 is correct but the

coding should read 010380 and not 013080.

5 At the third instruction of WIPE, the instruction reads INC DE which should be INC HL. The coding is then right with 23.

6 On page 48, two instructions before PR LOOP, the coding should read 21COEA and not 2100EA.

7 & 8 The last bugs are to be found two instructions after PR_LOOP on page 48 and two instructions after R_FIND_2 on page 49. In both cases the mnemonics should read JRNZ... and not JRZ...

I hope my letter is of some use to your readers but again, I would imagine that most of them would have been able to debug the program for themselves.

May I suggest that the "YOUR" subroutine in Toni's final paragraph could be a SAVE file routine so that set letters could be SAVEd for further use?

Yours faithfully, Adam M Momcilovic West Yorkshire

Our thanks to Mr F J Cooper of Basildon and Patrick Giordmania of E London who also spotted these errors.

New horizons

Dear ZX Computing, I was interested to see the use made of the large characters routine from the Horizons tape in the Christmas Card program Dec/Jan issue, as I also have been investigating how to use it in my own programs.

The procedure described in the article is fine provided your program runs within the standard 16K. To use it in a larger program requiring the 48K machine, the routine must be relocated higher up the memory, but since there are jumps to specific addresses within the routine certain bytes must be changed.

The simplest procedure I have found is as follows:

1 Enter CLEAR 65023 2 Find "walls" on HORIZONS

2 Find ''walls'' on HORIZONS but do not load it, 3 Enter LOAD ''c''CODE

65024,300 and load the bytes, then

4 POKE the value 254 into the following addresses: 65111, 65131, 65152, 65179 and 65276,

To call the routine incorporate the BASIC subroutine (lines 3000,3010 in Christmas Card) with 32256 changed to 65024 (argument of USR next to last statement). Save after the program by typing SAVE "c"CODE 65024,300 and load by beginning your program (the autorun line) with CLEAR 65023:LOAD "c"CODE 65024.

Of course, if your program runs in 16K it is better to leave the routine at 32256 so that it will work on a 16K machine.

Perhaps it may be useful to set down the variables needed to use the routine. xs is the enlargement factor horizontally, ys is the enlargement factor vertically, yy is the number of pixel lines from the top of the screen to the top of the characters (the corresponding xx is calculated in line 3000), p\$ is the string of characters to be printed (max length 32/xs). The routine also uses the variables i,n and w so these should not be in use when the routine is called.

Yours sincerely, J B Thorpe Lancashire

Many a slip . . .

Dear ZX Computing,

I received a letter this week from A J Sheasby who thought he had come across a small bug in my program, Valley of Death, in the Feb/Mar issue. I regret to say that he is absolutely right – there *is* a bug which manifests itself, only in special circumstances at the very end of the game.

I had fixed this bug even before I sent you the program. Indeed, the fault is cleverly solved by line 765. What is not nearly so clever though is that line 765 is never actually reached! The problem is that, in renumbering the lines just prior to sending you the program I made a careless slip and forgot to alter one of the GOTO statements. The error lies in line 730 which reads:

730 IF A(X,V)<>0 THEN GOTO 770

The line should read as follows:

730IFA(X,V)<>0 THEN GOTO 765

This small change allows line 765 to do its duty in ridding the program of its minor flaw which, admittedly, only crops up on the rarest of occasions.

Thank you for publishing the program and I humbly apologise for the slip-up.

Yours faithfully, Jerome K Laskowski London SE6.

Vital statistics

Dear ZX Computing,

Thanks for printing my program, Statistical Analysis for the Spectrum in the Oct/Nov issue of your magazine. However, unfor tunately you used notes from an early copy of the program with the updated listing.

The program actually gives you mean, SD, CV(%), SEM, minimum, maximum, median, print/alter data, print ranked data. The tests are regression, correlation, F-test, 2-sample t-test plus graph drawing and bar-chart routines. Any page can be copied by pressing 'c' instead of enter. Data output to the ZX printer is automatic if n is greater than 21, although this could be changed to just PRINT if no printer is available.

The original bubblesort routine I devised was slow as you said, However, I later altered this to a Shell-Metzner type of routine which only takes about three minutes to sort 100 data pairs and not 15 minutes. It is extremely fast for less than 50 data pairs. I hope this did not deter any readers from typing in the program.

NB: CV = Coefficient of variation, not variables.

All the best, Greg Turnbull Sunderland

Break in

Dear ZX Computing,

I was messing about one day with the IN statement on my 48K Spectrum and discovered an alternative way to break into a program: pressing keys Z, Symbol Shift and Caps Shift at the same time stops the computer. It then gave the report, L BREAK into program, 10:1.

This is useful if you do not want to use the Break and Caps Shift keys.



Sorryl

Danger UXB: Feb/Mar issue. Unfortunately, the author of this game was incorrectly given as Roger Harmsworth. Our apologies to Mr Mark Harmsworth who should have received the credit for this program.

A slight error crept into the Pelmanism program in the Feb/Mar issue: in line 460 the word copy should be deleted and replaced with the plus (+) sign.

Our apologies for any confusion!

JUST AROUND THE CORNER, A NEW

BLACK CRYSTAL



BLACK CRYSTAL

The Classic, six program adventure game for the 48K Spectrum and 16K ZX81 computers. No software collection is complete without it. Black Crystal is an excellent graphics adventure and a well thought out package. Sinclair User, April 83 Black Crystal has impressed me by its sheer quantity and generally high quality of presentation. I am afraid I have become an addict. Home Computing Weekly, April 83 Spectrum 48K 180K of program in six parts only £7.50 ZX81 16K over 100K of program in seven parts only £7.50 WHY PAY MORE FOR LESS OF AN ADVENTURE?

THE CRYPT by Stephen Renton

Prepare yourself for the many challenges that shall confront you when you dare to enter THE CRYPT. You will battle with giant scorpions. Hell spawn, Craners, Pos - Negs and if you are unlucky enough — the Dark Cyclops in this arcade style adventure.

Available now for the 48K Spectrum at £4.95





THE ADVENTURES OF

An exciting, fast moving, machine code, arcade game where you guids your intrepid St. Bernard through the perils of the icy wastelands to rescue his Mistress from the clutches of the abominable snowman.

Available for 48K Spectrum £5.75

STARFORCE ONE

Take on the robot guardians of the central computer in a superbly stylised three dimensional battle (100% machine code arcade action)

Available for 48K Spectrum £5.95



ZX COMPENDIUM



ZX81 COMPENDIUM

Alien Intruder, Wumpus Adventure, Numerology, Hangman, Hieroglyphics, Movie Mogul.

The ideal software package for all 16K ZX81 owners. Six major programmes on two cassettes for only £6.50 Alien Intruder/Hieroglyphics — Both programs make good use of graphics and words to make a very entertain-ing package *Sinclair User Aug 82* Alien/Hieroglyphics/Wumpus/Movie 100 g package strikes/Wumpus/Movie A varied mix from Carnell, all aturing imaginative responses and aphics and all of them good games r all ages (Hieroglyphics is articularly good for children). opular Computing Weekly Aug 82

THE DEVIL RIDES IN

(Fast moving, machine code, all action, Arcade game)

Available for 48K Spectrum £5.95

The above are available through most good computer stores or direct from:

CARNELL SOFTWARE LTD., North Weylands Ind. Est., Molesey Road, Hersham, Surrey KT12 3PL.

DEALERS: Contact us for your nearest wholesaler.



RANGE FROM CARNELL SOFTWARE

COMING SOON

"THE WRATH OF MAGRA"

The first born has been destroyed. The Black Crystal of Beroth has been banished. The alliance of Evil has been defeated by the armies of Lord Fendal. So ends the Third Age. Now we invite you to write your name in the history of the Fourth Age of the Third Continent.

You will meet friends and enemies, old and new, in the long awaited sequel to Volcanic Dungeon. Using high resolution graphics and combining the best qualities of "Black Crystal" and "Volcanic Dungeon", we will allow you to become part of this tale of revenge.

"The Wrath of Magra" comes as three, 48K programmes on cassette, boxed with instruction manual and book detailing the history of the Third Continent and the many spells you will be using throughout the game.

NOTE: "The Wrath of Magra" is a complete adventure. You need not buy "Volcanic Dungeon" or "Black Crystal" to play it.



CARNELL SOFTWARE LTD

An amazing arcade game from Gavin Smyth of Londonderry. A must!!

At last! A program that overcomes the problem of the speed (or lack of it) of Sinclair BASIC. This machine code space invaders-type game occupies just over 1K and so will run on either the 16K or 48K Spectrum. This is not at attempt to teach machine code programming, but with the instructions given, anyone can run the program without having to understand it.

The object of the game is to destroy the eight coloured spiderlike aliens randomly moving about the screen dropping bombs all the time. Naturally you have to hit them dead centre, but if a bomb touches your gun at all, bang! If you are invaded, you only lose a life, not the whole game. To begin with, the game is easy since the gun moves at eight times the speed of an invader but after you have bumped off the first three without trying, the remaining aliens move at a fifth of the guns speed - to get the last one, you have either to be pretty quick or very lucky! After this, you get another sheet with an extra life, but games do not normally last for more than three screenfuls of aliens.

The aim of the program

There are several reasons for writing this program:

1 To make a game less predictable than the familiar legions marching across the screen in neat rows. This randomness adds to the difficulty, keeping games short and defeating those show-offs who hog the space invaders machine all evening.

2 To keep kids (and adults!) out of the way by making the games colourful, noisy, simple to operate and totally uncrashable (famous last words). The controls are: Z for left, X for right and space to fire. There is no return to BASIC in the program (to prevent cries of ''Hey! They've stopped moving!''), so the only way to dispel the menace forever is to pull the plug-out — but beware, the game is addictive.

3 To cause endless frustration with the aliens' continuous chirping and high scores not even in three figures. (My best so far is a mere quarter century and the score counter can clock up to 9999.)

4 Finally, to show how the Spectrum ROM can be used to simplify progamming by performing the more fundamental duties such as printing.

Interesting routines

Here are a few of the techniques used in the program to get a lot out of the machine without typing too much in:

RANDOM NUMBERS: The subroutine RND (address 32056d) returns a fairly random number in the A register. What it does is step a pointer through the ROM and return the value of that location (random enough for this purpose although there is a distinctly non-random region) an unused region of over 1K starting at 14446d, where all the memory locations contain 255d. This provides an interesting short period every three sheets or so when the aliens move uniformly without dropping bombs and with a distinct sound, but they are still just as frustratingly tricky to hit.

SOUND: The subroutine BLEEP (31677d) is used to emit a random short tone. It is there simply to slow the program a little, it can be slowed still more by increasing the value of DE in this routine (equivalent to POKEing a larger number of locations 31683d). This routine calls the ROM subroutine BEEPER (949d) which controls the loudspeaker. This is one of the few routines that corrupts the IX register pair, hence the PUSH IX and POP IX near it in the program in places.

To use BEEPER, DE should contain a number equal to INT(frequency * duration) and HL should contain INT(437500d/ frequency-30.125d). For example, to play the note A 440Hz for 2.5 seconds:

DE contains INT(440*2.5) =

1100d HL contains INT(437500/440-30.125) = 962d

INVADER CONTROL: The IX register pair is used to hold the start of the individual invader databases, greatly simplifying code since, for example, the invader column is always (IX + 1) regardless of the invader being used.

Graphics galore

The remainder of the routines deal with graphics:

CLS (3435d): This routine

simply clears the screen.

BORD1 (8859d): This sets the border to the colour contained in the A register. For example, to set a red (code 2) border:

LD A,2 CALL BORD1

CHANOPEN (5633d): Before writing to the screen, it must be opened for printing. The upper screen is channel "S" with code 2, so to prepare for printing:

LD A,2 CALL CHANOPEN

PRSTRING (8252d): This prints a string of characters of length BC which starts at the address contained in DE. For example, to print the word "Sinclair" which is held in the ROM at 5440d:

LD DE,5440d LD BC,8; length of word CALL PRSTRING

OUTNUM1 (6683d): This routine prints out the integer contained in BC, it is used to print line numbers. The number must be positive and less than 10000.

No check has been made for overflow of this type since it is unlikely that such a score will be reached.)

CLSET (3545d): There are two

ways to move the print position. One is to use the AT code (22d) followed by position with PRSTRING or RST 10. This method is used in the PRINT routine, address 32034d. The other method is to use CLSET: for this, B contains 24d-row; C contains 33d-column. For example:

PRINT AT 5,6 ;is equivalent to: LD B,19d ;(24-5) LD C,27d ;(33-6) CALL CLSET

You will notice that RST 10 occurs frequently in the program - this calls the main printing routine which displays the character with code held in A. It will cope with any character, including tokens, paper and ink controls, and position controls. For example, to print a blue "X":

LDA A,16d	;INK control code
RST 10	
LD, A,1	;colour code for blue
RST 10	
L A,88d	;code for "X"
RST 10	

The subroutine MAININIT (31206d) takes care of setting up some system pointers:

UDG: Rather than move all the data for the graphics characters into the user defined area, the program changes the system variable UDG (23675d) to

point to the graphics data at the end of the program. (If Mohammed can't come to the mountain...)

ATTRP: Loading location 23693d with 7 is equivalent to PAPER 0: INK 7. In general, this system variable contains:

FLASH*128d+BRIGHT* 64 d + PAPER*8+1NK

MASKP: Loading 23694d with 255d is equivalent to INK 8: PAPER 8: FLASH 8:

BRIGHT 8 — setting ink and paper to transparent so that screen colours will not be affected by anything printed the alternative to this would be complex colour controls before each print.

There is also a general listing of the whole program (see listing 4).

Most of the information on ROM routines was found in Dr Ian Logan's book, 'Understanding your Spectrum', which contains a lot of valuable information on other routines and machine code for the Z80.

Typing it in

We received the listing of this program in full HEX, Mnemonics and REM formunfortunately this ran to 16 pages! The present form was obtained by a program which created the lines in listing 1 by PEEKing at the code from the tape of the program supplied.

Each line of the listing consists of ten DATA bytes plus a checksum to help ensure that errors are eliminated. The method of entering these codes 10 DATA 205,230,121,205,7,122 ,205,64,122,33,1314

- 20 DATA 81,125,6,8,58,78,125, 167,40,82,770
- 30 DATA 58,75,125,167,40,61,9 4,35,86,35,776
- 40 DATA 229,197,213,221,225,2 21,126,1,167,40,1640

50 DATA 40,205,203,121,221,22 9,6,8,33,81,1147

- 60 DATA 125,94,35,86,35,229,1 97,213,221,225,1460
- 70 DATA 221,126,1,167,40,9,20 5,131,121,205,1226
- 80 DATA 151,121,205,168,121,1 93,225,16,228,221,1649
- 90 DATA 225,193,225,16,185,24,178,33,78,125,1282

100 DATA 52, 17, 64, 0, 33, 0, 32, 20 5, 181, 3, 587

110 DATA 24,160,205,196,122,24,152,221,126,0,1230

120 DATA 254,21,192,205,27,124,42,73,125,43,1106

- 130 DATA 34,73,125,205,208,123,201,221,126,0,1316
- 140 DATA 33,79,125,190,192,221,126,1,35,190,1192

150 DATA 204,208,123,201,221,1 26,5,254,21,192,1555

160 DATA 221,70,6,58,76,125,20 5,187,121,205,1274

170 DATA 186,124,201,61,184,20 4,27,124,60,184,1355

180 DATA 204,27,124,60,184,204 ,27,124,201,205,1360

190 DATA 1,123,205,249,124,221 ,126,6,167,196,1418

200 DATA 118,124,205,129,123,2 05,228,124,58,80,1394

210 DATA 125,167,196,150,124,2 01,33,74,126,34,1230

220 DATA 123, 92, 62, 7, 33, 141, 92

,119,62,255,986 230 DATA 35,119,175,205,155,34 , 58, 120, 92, 111, 1104 240 DATA 237,95,230,31,103,34. 118,92,201,175,1316 250 DATA 50,73,125,62,4,50,78, 125,205,107,879 260 DATA 13,62,2,205,1,22,17,1 53, 125, 1, 601 270 DATA 32,0,205,60,32,1,5,24 ,205,217,781 280 DATA 13,237,75,71,125,205, 27, 26, 17, 197, 993 290 DATA 125,1,133,0,205,60,32 ,62,191,219,1028 300 DATA 254,230,1,32,248,201, 205, 107, 13, 62, 1353 310 DATA 2,205,1,22,17,153,125 ,1,32,0,558 320 DATA 205,60,32,1,5,24,205, 217, 13, 237, 999 330 DATA 75,71,125,205,27,26,1 ,26,24,205,785 340 DATA 217, 13, 237, 75, 73, 125, 205, 27, 26, 1, 999 350 DATA 15,24,205,217,13,237, 75,78,125,6,995 360 DATA 0,205,27,26,33,0,88,6 2,7,6,454 370 DATA 128,119,35,16,252,61, 254, 2, 32, 245, 1144 380 DATA 62,8,50,75,125,33,81, 125, 6, 8, 573 390 DATA 94, 35, 86, 35, 213, 221, 2 25, 175, 221, 119, 1424 400 DATA 6,221,112,0,221,52,0, 205, 56, 125, 998 410 DATA 230, 2, 61, 221, 119, 4, 20 5,56,125,230,1253 420 DATA 15, 198, 8, 221, 119, 1, 16 ,218,62,7,865 430 DATA 50,76,125,175,50,80,1 25, 201, 17, 185, 1084 440 DATA 125,1,12,0,205,60,32, 33, 32, 88, 588 450 DATA 17,33,88,6,82,229,213 ,197,205,56,1126 460 DATA 125,1,127,2,119,237,1 76,241,245,47,1320 470 DATA 230,7,60,103,205,56,1 25, 111, 17, 16, 930 480 DATA 0,205,181,3,193,209,2 25, 16, 222, 33, 1287 490 DATA 0,48,17,80,0,205,181, 3,201,221,956 500 DATA 126,0,221,119,2,221,1 26, 1, 221, 119, 1156 510 DATA 3,205,56,125,230,15,3 2, 15, 205, 56, 942

520 DATA 125,230,3,32,5,221,53 ,0,24,3,696 530 DATA 221, 52, 0, 221, 126, 4, 22 1,134,1,221,1201 540 DATA 119,1,254,1,40,15,254 , 30, 40, 11, 765 550 DATA 221, 126, 0, 167, 40, 5, 25 4,21,200,24,1058 560 DATA 12,221,126,2,221,119, 0,221,126,3,1051 570 DATA 221,119,1,221,126,1,2 54, 2, 204, 120, 1269 580 DATA 123, 254, 29, 204, 120, 12 3,205,56,125,230,1469 590 DATA 15,204,120,123,221,12 6, 6, 167, 192, 205, 1379 600 DATA 56,125,230,1,192,221, 126,0,221,119,1291 610 DATA 5,221,126,1,221,117,6 ,201,221,126,1247 620 DATA 4,237,68,221,119,4,20 1,205,189,123,1371 630 DATA 33,76,125,62,127,219, 254,230,1,32,1159 640 DATA 15,58,80,125,167,32,9 .126,50,80,742 650 DATA 125, 62, 21, 50, 79, 125, 1 26,50,77,125,840 660 DATA 62,254,219,254,203,87 ,32,1,52,230,1394 670 DATA 2, 32, 1, 53, 126, 254, 4, 4 0,3,254,769 680 DATA 27, 192, 58, 77, 125, 119, 201,205,56,125,1185 690 DATA 246, 15, 17, 16, 0, 38, 1, 1 11,221,229,894 700 DATA 205, 181, 3, 221, 225, 201 , 33, 75, 125, 53, 1322 710 DATA 62,147,221,70,0,221,7 8,1,205,73,1078 720 DATA 124, 175, 221, 119, 1, 50, 80,125,42,73,1010 730 DATA 125, 35, 34, 73, 125, 58, 7 2,125,188,40,875 740 DATA 7,56,11,34,71,125,24, 6,58,71,463 750 DATA 125,189,56,245,1,26,2 4,205,217,13,1101 760 DATA 237,75,73,125,205,27, 26, 1, 5, 24, 798 770 DATA 205,217,13,237,75,71, 125, 205, 27, 26, 1201 780 DATA 201, 58, 76, 125, 6, 21, 79 ,62,144,205,977 790 DATA 73, 124, 1, 15, 24, 205, 21 7,13,33,78,783 800 DATA 125, 53, 6, 0, 78, 205, 27, 26,62,22,604

810 DATA 215, 58, 79, 125, 215, 58,

80, 125, 215, 62, 1232 820 DATA 32,215,175,50,80,125, 201, 221, 229, 245, 1573 830 DATA 197, 6, 21, 120, 50, 77, 12 5, 193, 197, 62, 1048 840 DATA 150,205,205,124,193,2 41, 245, 197, 205, 205, 1970 850 DATA 124,58,77,125,71,16,2 32, 193, 205, 14, 1115 860 DATA 125,241,221,225,175,2 05, 155, 34, 205, 186, 1772 870 DATA 124,201,62,22,215,221 ,126,5,215,221,1412 880 DATA 126,6,215,62,32,215,2 21, 52, 5, 62, 996 890 DATA 22,215,221,126,5,215, 221, 126, 6, 215, 1372 900 DATA 62, 154, 215, 201, 33, 79, 125, 62, 22, 215, 1168 910 DATA 126,215,58,80,125,215 ,62,32,215,53,1181 920 DATA 40,13,62,22,215,126,2 15, 58, 80, 125, 956 930 DATA 215,62,153,215,201,17 5, 50, 80, 125, 201, 1477 940 DATA 62,22,215,221,126,5,2 15,221,126,6,1219 950 DATA 215,62,32,215,175,221 ,119,6,201,205,1451 960 DATA 34, 125, 38, 2, 22, 0, 205, 56,125,230,837 970 DATA 31,95,205,181,3,205,5 6,125,205,155,1261 980 DATA 34,201,58,77,125,6,21 ,79,205,14,820 990 DATA 125, 58, 76, 125, 6, 21, 79 ,62,144,205,901 1000 DATA 34,125,201,221,70,2,2 21,78,3,205,1160 1010 DATA 14,125,221,70,0,221,7 8,1,62,147,939 1020 DATA 205, 34, 125, 201, 62, 22, 215, 120, 215, 121, 1320 1030 DATA 215,62,8,215,6,4,62,3 2,245,215,1064 1040 DATA 241, 16, 251, 201, 245, 62 ,22,215,120,215,1588 1050 DATA 121,215,62,8,215,241, 245,215,241,60,1623 1060 DATA 245,215,241,60,215,20 1,229,42,118,92,1658 1070 DATA 35,62,63,164,103,34,1 18,92,126,225,1022 1080 DATA 201,0,0,0,0,8,0,0,3,0 ,212 1090 DATA 0,97,125,104,125,111, 125, 118, 125, 125, 1055 1100 DATA 125, 132, 125, 139, 125, 1 46,125,0,0,0,917

1110 DATA 0,0,0,0,0,0,0,0,0,0,0 1120 DATA 0,0,0,0,0,0,0,0,0,0,0 1130 DATA 0,0,0,0,0,0,0,0,0,0,0 1140 DATA 0,0,0,0,0,0,0,0,0,0,0 1150 DATA 0,0,0,0,0,0,0,0,0,0,0 1160 DATA 0,0,0,22,0,0,32,83,67 ,79,283 1170 DATA 82,69,32,48,32,32,32, 32,76,105,540 1180 DATA 118,101,115,32,52,32, 72,73,83,67,745 1190 DATA 79,82,69,32,48,22,11, 11,71,65,490 1200 DATA 77,69,32,79,86,69,82, 22, 4, 11, 531 1210 DATA 73, 78, 86, 65, 68, 69, 82, 83, 13, 13, 630 1220 DATA 13, 32, 32, 32, 32, 32, 60, 90,62,32,417 1230 DATA 109,111,118,101,115,3 2,108,101,102,116,1013 1240 DATA 13, 32, 32, 32, 32, 32, 60, 88,62,32,415 1250 DATA 109,111,118,101,115,3 2,114,105,103,104,1012 1260 DATA 116, 13, 32, 32, 32, 32, 60 ,83,80,67,547 1270 DATA 62, 32, 102, 105, 114, 101 ,115,13,13,32,689 1280 DATA 32,80,114,101,115,115 , 32, 60, 69, 78, 796 1290 DATA 84,69,82,62,32,116,11 1, 32, 98, 101, 787 1300 DATA 103, 105, 110, 13, 13, 13, 13, 13, 147, 148, 678 1310 DATA 149, 32, 32, 153, 32, 154, 32,153,32,32,801 1320 DATA 150, 151, 152, 32, 32, 150 ,151,152,32,32,1034 1330 DATA 153, 32, 154, 32, 153, 32, 32, 147, 148, 149, 1032 1340 DATA 0,0,1,0,4,31,51,254,6 0,255,656 1350 DATA 90, 36, 126, 255, 189, 24, 0,0,128,0,848 1360 DATA 32,248,204,127,8,20,3 4,65,1,102,841 1370 DATA 24,0,0,126,219,153,25 5, 195, 126, 60, 1158 1380 DATA 24,36,67,128,130,76,4 8,0,224,30,763 1390 DATA 0, 31, 224, 7, 56, 192, 129 ,66,36,129,870 1400 DATA 129, 36, 66, 129, 3, 28, 22 4,7,248,0,870 1410 DATA 120,7,0,24,60,60,60,2 4,60,0,415 1420 DATA 102,60,24,24,60,126,6

0,0,0,0,456

are slightly different for the 16 and 48K Spectrums:

48K Enter both listings 1 and 2a and RUN the program, correcting any errors that are reported.

16K Do not enter listing 1 but enter listing 2b and RUN the program, enter each of the 11 numbers in each DATA line one number at a time. If you make a mistake the program will tell you and you will need to reenter that line.

Saving

Before testing the program it MUST be saved on tape. Even though we have taken great pains to foolproof the entering system, it is still possible for an error to slip through!

LISTING 2a

1999 REM ** 48K LOADER ** 2000 CLEAR 30999: RESTORE 2010 FOR i=31000 TO 32417 STEP 1 0: LET c=0 2020 FOR j=0 TO 9: READ a: POKE (i+j),a: LET c=c+a: NEXT j 2030 READ a: IF a () c THEN CLS FLASH 1; "ERROR AT LINE : PRINT "; i-30990: FLASH 0: STOP 2040 NEXT 1

LISTING 2b

0

1999 REM ** 16K LOADER ** 2000 CLEAR 30999: RESTORE 2010 FOR i=31000 TO 32417 STEP 1

2020 LET c=0: FOR j=0 TO 9: INPU T a: POKE (i+j), a: LET c=c+a: NE XT j 2030 INPUT a: IF a () c THEN CL

S : PRINT FLASH 1; "ERROR AT LIN E "; 1-30990: FLASH 0: GO TO 2020 2040 NEXT i

LISTING 3

9 REM ** INITIAL PROGRAM ** 10 CLEAR 30999 20 LOAD "" CODE 30 RANDOMIZE USR 31000 40 SAVE "galacts" LINE 10 50 SAVE "mc" CODE 31000,1418

LISTING 4

1 REM ** CHECKING PROGRAM ** 5 CLEAR 30999: LOAD "" CODE 10 FOR i=31000 TO 32417 20 PRINT "Address-";i; "="; PEE i

```
30 NEXT i
```

First, remove the BASIC listing (if you entered it in the 48K mode make a copy on tape just in case by using NEW the machine code is quite safe then enter listing 3. To save both the loader and m/c enter GOTO 40, start the tape and press and key. After a few seconds the "start tape" message appears again, press another key and the m/c will be saved. Verify both sections by VERIFY''' and then VERIFY'''Code.

To start the game either reload it from tape or enter RANDOMISE USR 31000. If all is well the instructions will be displayed and look out!

If it crashes then switch off, enter listing 4, RUN, reload the program and check each number until you find the mistake (not forgetting to ig-DATA line), POKE the address

given with the correct number. nore the last number of each Now follow the saving procedure again.

e				
er d	START	Call MAININIT	:Set system variables, 'random'	
s	NEWG	Call NEWGAME	number pointer. :Reset score(0), lives(4); print instructions; wait until ENTER is	
e		-	pressed.	
y n	SCREEN	Call SETUP	:Print score, hiscore, lives; set screen attributes (in bands of different inks).	
r	MAINLOOP	For each invader		
er H		lives; if none, GO		
e		ENDGAME. If inv to is dead, try ne		
		GOTO MOVES.	and the second brand	
é			:1 in 16 chance of row change	
h e	Call OPDATE	Call NOVINVDA	(¼ up, ¾ move down).	
			Check limits; if on edge or top,	
			restore old position. If on bottom, return from	
			MOVINVDR.	
			If on edge, reverse direction. Random 1 in 16 chance of	
			reverse.	
			If bomb not dropped, ½ chance of drop; copy invader position	
			into bomb.	
		Call INVDRPRNT	Erase old invader, print new one.	
		If bomb dropped,	a store are all reply	
		Call MOVBOMB	:Erase old bomb; move down a row; print new bomb.	
		Call KEYBOARD	:Call BLEEP.	
			If SPC pressed and bullet not fired, copy gun position into	
			bullet.	
			If Z pressed, move left.	
			If X pressed, move right. If new position out of range,	
		C. II. CUMPONIT	restore old co-ordinates.	
		Call GUNPRINT If bullet fired,	Erase old gun, print new one.	
		Call MOVBULLET	:Erase old bullet; move up a	
			row; If at top row, reset bullet else	
	-	0.01 iss.e	print new bullet.	
	For each invad CHECK	ler If alive, Call	:If invader on bottom line, blow	
		LASTROW	up gun and invader.	
	Call HITINVDR	I:If bullet and invader co-	:Explosion (flashing, beeping). Reset bullet; signal dead	
-		incident,	invader; decrease number	
		Call	the second s	
		BLOWINVDR	:invaders; increase score; update hiscore if necessary;	
	-		print score and hiscore.	
	Call HITGUN	:If bomb has hit gun, Call	:Explosion; reset bullet; decrease lives; print lives.	
		BLOWGUN	C. Berry milder Oud 2	
		If bomb is on bottom line, Call	:Erase bomb; reset its co- ordinates.	
-		ERASEBOMB	Multitude.	
			24. 10-051.24.35b	
		CHECK for next in MOVE8 until all 8	vader. I invaders updated.	
	Go back to M	AINLOOP to repea	t sequence.	
		Award extra life;	beep low tone; start another	
	ENDGAME	:Call DISPLAY pr	int end message; flash screen	
	CALL STORES T	and beep; beep v	ery low tone.	
	Start another	game by jumping	to ive vvla	

Start another game by jumping to NEWG.

K





REF. BHU300 £46.95

Ref. CC.100 — Especially designed for your home computer system whilst also giving plenty of storage space for software, magazines or perhaps a video recorder. Keeps your equipment dust free.

Standard Features!

Smooth sliding shelf locks in position just when you require it - and neatly 1.

Stroom sliping shell looks in position just when you require it — and reality glides away after use.
 The computer shell has been designed to allow adequate 'Knee room' for you to sit comfortably, and will avoid 'programmers back-ache'.
 Adequate room to position tape recorder, printer, disc-drives, etc. alongside computer for ease of use.
 All cables control use.

All cables neatly and safely out of sight, while allowing all units to be permanently connected if desired.
 Lots of storage space for cassettes, cartridges, books, listing paper,

joysticks, etc. 6. With shelves and doors closed, instantly becomes an elegant piece of

furniture. The lower shell suitable for your video recorder or storage of software, etc.

Smart Teak effect finish. Supplied as a flat-pack. Very simple to assemble, using just a screwdriver. R

Full instructions supplied. 10. Measurements: Height 321/2 in., Width 36 ins., Depth 161/4 ins.

PRICE only £79.95 incl. VAT.



Ref. DLC.200 — This cabinet has the same basic features as model CC.100 but comes in a real wood veneer finish. Built in traditional English style to a very high standard of workmanship this cabinet will grace any home. Available in teak. oak, mahogany or walnut with brass fittings.

PRICE £185 incl. VAT - fully assembled.

Ref. BHU 300 - A basic home computer housing unit in a teak effect finish. Storage shelf for magazines etc. Supplied as a flat-pack, very simple to assemble. Full instructions supplied. Measurements - 32" wide x 31" high x 18" depth plus VDU bridging unit 21" x 6" x 12" (available as a separate unit). See Ref. BU.500 below

PRICE only £46.95 incl. VAT

Ref. BHU 400 – Similar to BHU 300 but without the storage shell. Measurements — 32" wide x 27" high x 18" depth plus VDU bridging unit 21" x 6" x 12"

PRICE only £39.99 incl. VAT.

Ref. BU.500 --- Bridging Unit only --- Price £12.50 incl. VAT

TERMS OF OFFER:- UK Mainland Customers only. Please allow 28 days for receipt. Cash with order or charge to one of the credit card accounts specified. Money back if not satisfied provided goods are returned undamaged at the customers expense to Marcol Cabinets, Southampton within 72 hours of taking delivery.

ORDER FORM

Please supply n	ne with the fe	ollowing cabinets:-			I enclose my cheque for £ or please debit my
Ref. No.	Qty.	Colour	Price	Total	Access/Barclaycard No.
			£ each	£ 2	Name
			£ each	£ 3	Signature
			Delivery Charge	£ 5.00	Address
			Grand Total	2	
			£ each Delivery Charge	£ 3	Signature

MARCOL CABINETS, PO BOX 69, SOUTHAMPTON SO9 7EQ. TEL: (0703) 731168 (24hr ANSWERING)

PROGRAMMING LANGUAGE

We welcome back Tim Hartnell who this issue gives us a fascinating article on Logo, a new language for the Spectrum and an introduction to turtle graphics.

Logo is quite different from BASIC. It was designed with the lofty aim of being a language which would 'teach learning' and, to a certain extent, this aim has been realised.

Pioneered by Dr Simon Papert when he was a Professor of Mathematics and Education at the Massachusetts Institute of Technology in the US (he has now moved to France where he is one of the leaders of the World Computer Centre), Logo is intended to be the very first programming language a person learns. The first language you learn inevitably colours the way you program and the way you think about programming for the rest of your life. Proponents of Logo claim that the base provided by initial exposure to Logo is a far more suitable one for future programming excellence than is a language such as BASIC.

Is there a basis for such a claim? Papert says that many teachers have only seen computers as devices which can extend the traditional ways of doing things in the classroom, rather than as utterly new teaching tools. In contrast to this, Papert says Logo is a liberating device, which enables computers to be used to teach new and important skills, including the skill of 'learning how to learn'.

Following observations made by Jean Piaget that children are able to learn quite complex skills – such as being able to talk and walk – without formal training, and the fact that this highlyeffective informality was absent in traditional classroom teaching, Papert set out to create a language which would remedy this deficiency. Papert says most school instruction in computer programming puts the child almost in the position of being programmed by the computer. Logo, by contrast, puts the child firmly in charge.


It does this by allowing the programmer to create new shapes and actions — such as one which draws a triangle and then get the computer to execute this on demand, simply by entering TRIANGLE. BASIC has no such way of creating new commands and functions.

Put just about anyone in France, let them live there for a while and they will become skilled French speakers, even if they had a prior concept of themselves as 'not good with languages'. The same holds true for mathematics, claims Papert. Part of Logos function is to allow users to 'live in Mathland' where there is no such thing as a person who is 'not good at Maths'. In an article, 'Logo in the Schools' (BYTE magazine, August 1982, pp 116-134), Daniel Watt reports that 'teachers found that students who had taken part in the Logo classes were more willing to "argue sensibly about mathematical issues" and to explain their "mathematical difficulties clearly".'

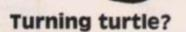
When computers were first developed, memory was at a premium. Programmers had to bend their thinking to the demands of the machine (such as integer variable name starting with specific letters), regardless of how much extra work this added. The thinking that human beings should continue to humble themselves before the computer's demands has continued.

Although BASIC is relatively easy for a computer to interpret as well as easy to teach, it is not a flexible language and labyrinthine program constructions are sometimes needed. Papert and his team at MIT decided when developing Logo that they would not allow their work to be limited by computer technology. Rather than gear their thinking to the cheap (for the time) computers available when they began their work in the late sixties, the team worked with the biggest mainframes they could.

The most familiar aspect of Logo is 'turtle graphics' when the computer controls the movement of a 'turtle' (a triangular shape on the screen) which leaves a trail behind it as it moves. Therefore, if the turtle moves up the screen for an inch, turns through 80 degrees and moves another inch, turns and moves, turns and moves again , it will have traced out a square.







Turtles move in 'turtle steps' (with a screen being about 200 turtle steps high). A turtle command is often in the form of a direction (such as FOR-WARD) followed by the number of turtle steps – FOR-WARD 100 would cause the turtle to move half way up the screen (FORWARD is the direction the triangular cursor is facing).

With Logo, the computer can be taught a sequence of moves, such as the one we described to trace out a square, and the sequence can be 'remembered' by the computer under the name, say, SQUARE. Then, whenever we want the turtle to draw a square, we just enter SQUARE. A sequence of moves like this is called a procedure. The process of drawing a square could be even simpler. Think of FORWARD 100. The computer draws a line up the screen. The word **RIGHT** followed by a number turns the turtle to the right the number of degrees specified by the following number, so RIGHT 90 will make it turn through a right angle. Moving FORWARD 100 again will draw a line at right angles to the first. Follow this with RIGHT 90 and the turtle will turn through another 90 degrees (and will now be facing down the screen). Going through the sequence FOR-WARD 100 RIGHT 90 four times will draw a square.

This should give us a hint as to how the procedure SQUARE

can be created more simply. The Logo word REPEAT means just that. A number follows REPEAT, and the computer repeats the instruction which follows the number however many times are specified. So, to create a square-drawing program, we need the following:

TO SQUARE REPEAT 4 (FORWARD 100 RIGHT 90)

Note that the first line of this program, TO SQUARE, is the procedure title line. Run it, and the computer then knows what a square is, and can produce one whenever it encounters the command SQUARE. As I'm sure you can appreciate, there is no such facility in BASIC for creating new commands at will.

Logo has other useful commands, as such as CLEAR-SCREEN, and PENUP (which 'lifts the pen' from the screen) and PENDOWN. You can draw a line, lift the pen up and move it to another part of the screen, put the pen down and continue drawing.

Looking back to our definition of the procedure SQUARE above. You can see that if we had a way of entering the size (the 100 in our example) each time we ran the program, SQUARE could be used to draw squares of any size. Logo allows for this. If you include the variable name in the procedure title line, preceded by a colon, the computer will wait for you to enter the required information.



TO SQUARE: LENGTH REPEAT 4 (FORWARD :LENGTH RIGHT 90) END

To run this, you enter SQUARE 64 (replacing 64 with the side length you choose).

From this, it is easy to see that we could do much more than just change the length of the side. We could easily define a procedure which allows you to specify not only the length of the side, but the number of repeats, and the angle through which the turtle will turn. If you're creating mental pictures of the effects of each of these changes, you'll see what a powerful tool we now have on our hands.

TO SHAPE :MANY :ANGLE :LENGTH REPEAT :MANY (FORWARD :LENGTH RIGHT :ANGLE) END

This simple procedure holds a wealth of extraordinary effects.

To draw a triangle, with sides 35 steps long, you'd just enter:

SHAPE 3 120 35

A star with each line 55 steps along could be drawn with:

SHAPE 5 144 55

We will end our brief introduction to turtle graphics by pointing out that once the computer has been taught a word such as SQUARE, this procedure can be used within further definitions. That is, if you wanted the computer to print a shape, then move just a little to the side, then draw the shape again, and repeat this a number of times, you could define the following procedure (assuming that the procedure SQUARE had previously been defined):

TO AMAZING :MANY REPEAT :MANY (SQUARE 50 FORWARD 1) END

There are four important features of Logo:

PROCEDURES The language works by defining sequences of steps called procedures which are then called. Procedures can incorporate other procedures. The closest BASIC equivalent (and it is generally NOT helpful to learn Logo by drawing attention to barely-equivalent BASIC statements) would be a series of subroutines which were called by name (such as GOSUB PAUSE, where PAUSE was a variable which had previosuly been assigned a value of the line number where the subroutine PAUSE began). 2 INTERACTION Any command, whether it's one which is part of the original language (such as FORWARD or PENUP)

or one defined as a procedure, can be triggered just by entering the command, such as the word SHAPE or SQUARE.

3 LISTS The language supports compound structures called *lists* which are much easier to manipulate than are data structures such as arrays. They can be manipulated very flexibly. Procedures can be handled as lists.

4 TURTLE GEOMETRY The 'cybernetic animal', the turtle, will follow instructions to draw shapes on the screen. Turtle graphics have proved an ideal way of introducing the concept and practice of computer programming, and also as the basis upon which a computerbased mathematics curriculum can be built.

Further reading on Logo:

Mindstorms: Children, Computers an Powerful Ideas -Simon Papert (Basic Books, New York, 1980)

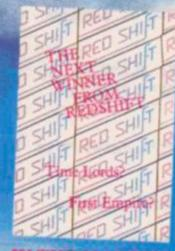
Logo for the Apple II – Harold Abelson (BYTE/McGraw Hill, Peterborough, 1982)

Learning Logo on the Apple II — Anne McDougall, Tony Adams, Pauline Adams (Prentice-Hall of Australia, 1982)

The August 1982 (Volume 7, number 8) issue of BYTE magazine is dedicated to Logo and is an extremely useful introduction to both the language, and to its implications.

(This article is reprinted, with permission, from an appendix in the book 'Educational Uses of the ZX Spectrum', Hartnell, Johnson and Valentine, published by Sinclair Browne, and distributed by John and Wiley and Sons.)





pris I

IN THE MAKING!

ORDER

LAUNCH ...

Post to; REDSHIFT LTD, 12C MANOR ROAD, STOKE NEWINGTON, LONDON N16.

Please send me the following items; (tick item required)

	REB	ELSTAR	RAID	ERS
		Req		
	NEB	ULA		
	(No.	Req)
l enclo	se my	cheque/P.	O. for	£

APOCALYPSE (No. Req.... Please send details on Apocalypse and other games.

.

NAME ADDRESS.

TEL: (Day)

Please allow 7 to 28 days for details on Apocalypse and other games.

SPECTRUM PROGRAM

TCIKEN to the sector of the se

Prentice Hall International are publishing a new collection of programs for the Spectrum by authors, Ian McLean and John Gordon. The book is a large paperback which, as can be deduced, contains 100 program listings! A tape of these can also be purchased. The book is priced at £6.95 and the cassette at £11.50.

I have sent the book to Patrick Cain for a full review, but meanwhile, Prentice Hall have allowed us to publish a sample program from the book.

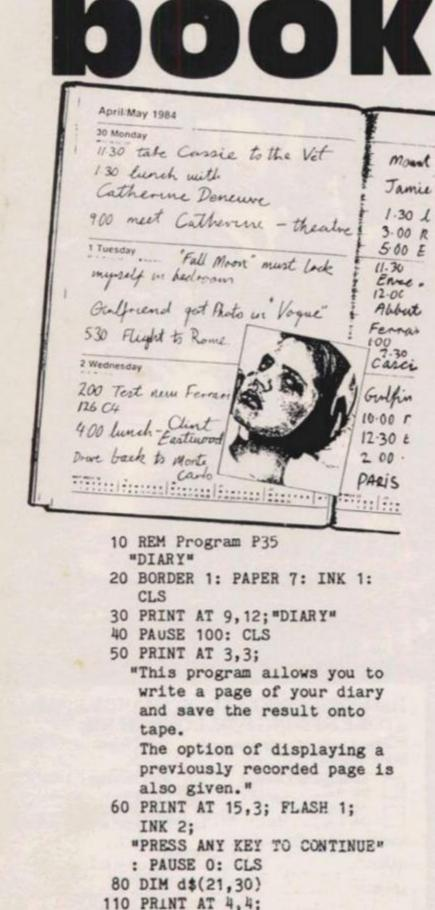
All the programs are given in this format, some have more detail given and longer explanations but all are set in the same typeface which is easier to read than the Sinclair printer reproduction often found nowadays.

The programs are split into ten sections with the following headings:

Introduction Games Business In the Home Graphics Data Handling Recreation In the Science Lab Mathematics School

Our sample is taken from the 'In the Home' section. Diary could be used both to store diary information and as a simple word processor. Key in the program and RUN following the instructions.

"Do you wish to 1. Review an old page 2. Write a new page 3. End the program" 120 PRINT AT 14,5; INK 1; "ENTER CORRECT RESPONSE" 130 INPUT "Option 1,2 or 3 "; opt 140 IF (opt<>1) AND (opt<>2) AND (opt<>3) THEN CLS : PRINT AT 17,9; "WRONG RESPONSE Press any key." 150 CLS 160 IF opt=3 THEN STOP 170 IF opt=1 THEN GO SUB 430 180 IF opt=2 THEN GO SUB 220 200 STOP : REM End of program 220 PRINT AT 9,8; FLASH 1; "PRESS ANY KEY": PAUSE O: CLS 230 INPUT "What is today's date? ",t\$ 240 CLS 250 PRINT AT 8,4; "Type your diary page for ";t\$




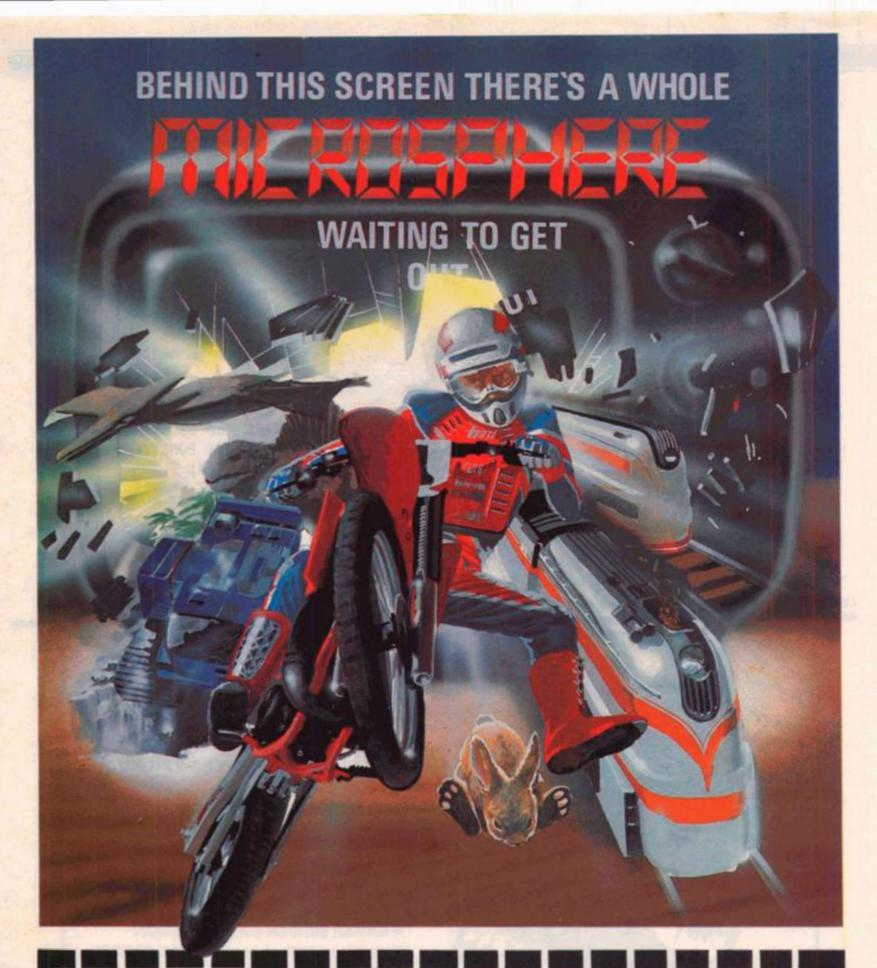
SPECTRUM PROGRAM

260 PRINT AT 18,5; FLASH 1; "PRESS ANY KEY TO START" 270 PAUSE 0: CLS 280 FOR 1=1 TO 21 290 FOR j=1 TO 30 295 IF j<1 THEN LET j=1: BEEP 1,2 300 IF INKEY\$<>"" THEN GO TO 300 310 IF INKEY\$="" THEN GO TO 310 311 IF CODE INKEY\$=13 THEN LET j=30: GO TO 330 315 IF CODE (INKEY\$)=12 THEN PRINT CHR\$ 8; " "; CHR\$ 8;: LET j=j-1: GO TO 295 320 LET d\$(i, j)=INKEY\$: PRINT d\$(i, j); 325 IF j=28 THEN BEEP 1,2 330 NEXT 1 335 PRINT 340 NEXT 1 350 FOR 1=1 TO 5: BEEP .2,1: NEXT 1 360 INPUT "Has your recorder been set up correctly with a tape in

it ?(y/n) ";resp 370 IF resp<>y OR resp<>Y THEN GO TO 360 380 SAVE t\$ DATA d\$() 390 PRINT AT 9,3; "REWIND TAPE FOR VERIFYING" 400 VERIFY t\$ DATA d\$() 410 RETURN 420 CLS 430 INPUT "What is the date of the page that you wish to review? (Enter date as before) ";p\$ 440 PRINT AT 6,3; "LOAD RECORDER WITH CORRECT TAPE AND REWIND TO CORRECT POSITION " 450 PRINT AT 16,4; FLASH 1: "PRESS ANY KEY WHEN READY" 460 PAUSE O 470 LOAD p\$ DATA d\$() 480 CLS 490 PRINT d\$ 500 RETURN

Listing reproduced from 100 Programs for the ZX Spectrum by kind permission of Prentice Hall International.





WHEELIE (48K Spectrum)

WHEELIE (48K Spectrum) As proud owner of the ultimate racing motorbike, you find yourself in a strange world – a world full of double-decker buses to leap and where even the hedgehogs are out to get you! Your only hope of escape is to find the elusive ghostrider and then beat him is a live or double provider to get you? in a life-or-death race. 100% machine-code action, keyboard

and joystick options, demonstration-mode, and amazing graphics combine to make WHEELIE one of THE games for 1984. . . . only £5.95

THE TRAIN GAME (16/48K Spectrum) The than that starts where model railways left off. Full graphics featur-ing passenger, goods & express trains; tunnels; stations; turntable bonus games; irate passengers; collisions derailments; and everything else you'd expect from a major railway! just £5.95

"..., an excellent game which is original, well thought-out and full of action" (S. User Nov 83) "Fun, fun, fun to play (Home Computing Weekly 27/9/83)

OMNICALC (48K Spectrum)

The best Spectrum spreadsheet you can buy. Written in machine code, to be faster, to give you more space for data, and to include more features, it is guaranteed uncrashable. Complete with comprehensive manual **C9.95**

"If more programs shared the quality of OMNICALC then we might see more Spectrums in offices" (Home Computing Weekly 3/6/83)

EVOLUTION (48K Spectrum)

Meet Tyrannosaurus Rex, Podopteryx, Brontosaurus and many more fascina-ting creatures on the journey from the start of life to man. See 3500 million years of evolution compressed into half an hour £6.95

CBM 64 and BBC owners - WHEELIE and THE TRAIN GAME will soon be ready for your micros.

.

Items marked * are available from selected branches of

vailable at good computer shops everywhere, or by mail order from MICROSPHERE, 72, Rosebery Road, London N10 2LA (Tel: 01-883 9411)

TAXI £5.50 Any Spectrum Xi

ONLY SURVIVE IN

NALYSIS

48K Spectrum League Analysis --Easy to use Pools Prediction. With 9 methods of team performance analysis – let your Spectrum guide you to your pools selection. DIGITAL



้อ

Sease send me t tollowing games to the Spectrum

FOOTBALL £7.95

FIGHTER PILOT £7.95 48K Spectrum Joystick compatible

A spectacular flight simulation of the world's most exciting jet lighter with stunning 3-D cockpit view and the most realistic air to air combat ever seen on the spectrum!

	Night Gunner 48K	C] \$6.95
	Fighter Pilot 48K	□£7.95
	Football 48K Taxi (Any Spectrum)	□£7.95 □£5.50
De	VAT and p. & p. inclusive w (Overseas inc. 55p. per car	

ithin UK sette) Trade and Export enquiries welcome.

DIGITAL NTEGRATION more Trade Centre

Watchmore Road, Camberley Surrey GU15 3AJ

Lifetime Guarantee Cheques payable to Digital Integration I enclose a cheque/P.O. for_ Total Name_ Address

BY R.J.SWIFT

EATURES

LE THAT AIO TESTOU MIT-ENENN AIO ESTOU MIT-ENENN TCHESTY LIMIENENEN THE BLAZ ATTACK 3D ATTES THE BLAZ ATTACK 3D ATTA

ZING 8

JOYSTICK COMPATIBLE INempsion, AGF, Sinclair, Protek and Others)

£6.95

CULTY

Or debit my Access/Barclaycard Account No. Tele Sates Camberley (0276) 564959

Please send to Digital Integration, Dept ZX1 Watchmoor Trade Centre, Watchmoor Road, Camberley, Surrey GU15 3AJ

SOFTWARE REVIEWS

Spectrum lessons

Mike Edmunds takes his Spectrum into school and reports on some of the latest educational software available.

With an increasing amount of educational software now on the market, we felt that we ought to have a special review spot for these programs. Mike Edmunds has enough computing experience to be able to assess the standard of programming and, as a professional teacher, can give a qualified opinion on the educational value of the cassette. Of course, he can also test out the programs on the pupils at his school — the lucky lot!

Early Punctuation, The Apostrophe, Capital Letters and Speech Marks — Sinclair Research

Spelling and punctuation have never been the easiest of subjects for children, so any material that makes the task easier should be welcomed. A new range of software by Blackboard Software under the Sinclair banner aims to bring 'a light-hearted clarity...to these tricky subjects.'

Designed for use both at home and in the classroom these cost £7.95 each. Not cheap if you intend to use the whole series, but all have something of value to offer. Each is a fairly well-structured package with a definite purpose which offers the user a 'one-to-one relationship' and experience that would be difficult to achieve without a computer.

These programs are not intended as teaching packages in themselves, rather as an accompaniment to a lesson. As such, each comes with a pamphlet briefly outlining the aims and giving full instructions as to how to 'tailor' the program for children of differing abilities. A list of useful books for further practice is also included.

Although the theme of each program is different, the format is very similar. Instructions are followed by a 'step by step' example section and brief examples are given before the exercises proper. Successful completion of these gives entry to the next level or the reward game. These rewards are fairly basic in nature, being mainly keyboard trainers, but do aim to be instructive as well as entertaining and manage to succeed in both a colourful and amusing way. Graphics and sound are used to good effect in all of the programs.

In Early Punctuation the child has to decide what punctuation is required and an animated figure drops in the appropriate mark when the correct key is pressed. Good hand/eye co-ordination is needed here as the figure is in constant motion: movement via cursor keys would have been better. Each correct answer brings a tune and builds up a further element of a picture used as part of the final 'shoot-em-down' reward game.

Capital Letters again uses the matchstick figure (this time controlled by cursor keys) to correct sentences with missing capitals. As with all the programs in this series, incorrect responses bring an invitation to try again — the computer eventually providing the answer after repeated errors.

In The Apostrophe a bird is guided to drop a worm (the apostrophe!) into the correct place. The worm gets its own back in the keyboard trainer reward game, when it can munch the flowers if your responses are too slow. This game is rather spoilt by 'chunky' target letters.

Speech Marks is of a rather



SOFTWARE REVIEWS

more complex nature and therefore offers three levels of difficulty. Sentences can contain one or two sets of speech marks; direct or reported speech or a mixture of each. This was the only program with a bug, a missing set of speech marks which remained uncorrected by the computer.

On the whole though, Blackboard have produced a nice package of programs to enliven the rather dull and mechanical process of puntuation...a pity some of the games lack imagination!

All programs are priced at £7.95 and available from Sinclair Research Ltd, Stanhope Road, Camberley, Surrey GU15 3PS.

Learn to Read (Programs 1-5) — Sinclair Research

A series of programs entitled Learn to Read is one of the latest educational offerings from Sinclair in collaboration with Macmillan Education. Together they have produced a comprehensive package for use by both parents and teachers to take children through the early stages of reading. The programs are based upon the popular Gay Way reading scheme, but can be used independently or alongside any reading scheme, using such techniques as word recognition, phonics (the matching of letters with sounds) picture matching, match and spell and so on.

All the tapes are attractively packaged in a sturdy box and come complete with a detailed booklet which outlines the way in which the parent can help, as well as detailing the role that the computer can play in their child's reading development.

The programs have been designed to make full use of the Spectrums graphic and sound capabilities and in this they succeed admirably. Loading is reliable and the initial screen displays give a taste of the fun to come! In Learn to Read 1 we are introduced to colourful representations of Sam the fox, the fat pig and their friends and these characters play leading roles throughout the series. Familiar tunes accompany each stage of the programs and serve to enhance the excellent graphics.

Although the programs can be used by the child alone, active participation by an adult is encouraged and indeed is necessary for the early tasks. On screen instuctions have been kept to a minimum, but initial 'reading aloud' by an adult is essential for the younger child.

All the programs in the series provide a substantial amount of activity and will keep any child entertained for a long time. Each section is very userfriendly and above all, fun to use, helping the child to realise that learning can actually be enjoyable!

Learn to Read 1, 2 and 3 use the same format, consisting of 'Names' - an introduction to the characters and new vocabulary; 'Kim' - exercises in logical thinking and memory; 'Spell' - phonic and spelling practice and 'Card' a pelmanism game for the matching of pictures, phonics or spellings. Learn to Read 4 deals primarily with alphabetical sequencing under the titles 'next' and 'middle'. 'Find', the final title, is a con-solidation program. The last program in the series deals with 'positional' terms; inside, on, at the bottom of and so on using 'snap' and spelling games.

A lot of thought has gone into these programs. They are well structured and help the child move in easy stages towards becoming a reader. The programs aim to be diagnostic in approach, in that they gently prompt when an error is made, then reinforce by giving the mistake and follow it with an invitation to try again. Emphasis is placed on correct spelling at all stages but the necessary capitals and punctuation are built into the programs. Sinclair and Macmillan seem to be on to a winner here as this is an excellent series of 'teaching' programs. They are rather expensive but, in this case, the price is justified by the quality. However, as with all things, the proof of the pudding...

Learn to Read programs are £9.95 each and available from Sinclair Research Ltd.



Joystick and Interface

for Sinclair Spectrum with these features to give you endless hours of enjoyment.

- 1. Super positive response fire button
- 2. Firm suction cups for stable
- one hand operation. 3. Snug fit hand moulded grip. 4. Additional fire button. 5. Extra long 4 ft lead.

The interface supplied with the Quick Shot m has a two joysticks facility

The first port simulates 6789 & 0 keys. The second port simulates in [31] command. It will run any Software.

- Using keys 6, 7, 8, 9 and 0.
 Having redifinable key function.
- 3. Using in [31] I.e. Kempston. 4. Any Software you write
- yourself.

.

Light pen

The LIGHT PEN enables you to produce high resolution drawings on your own TV screen simply by plugging into the ear socket of your Spectrum. The controlling software supplied with the light pen has 16 pre-defined instructions. You can change colour (Border, Paper, Ink), draw circles, arcs, boxes, lines and insert text onto the screen at any chosen place, you can also draw freehand. There is a feature to retain the screens and animate. On the 48K Spectrum you can retain 5 screens. You can also use the machine code on its own in your own programs, for selecting out of a menu etc. The LIGHT PEN is supplied with a control interface, to adjust the sensitivity/pen alignment.

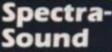


Keyboard for use with a Spectrum

£45.00 or ZX81 Our cased keyboard has 52 keys, 12 of which form a numeric pad. The 12 keys comprise 1-9 numeric plus full stop and shift keys, all in red, to distinguish from the main keyboard keys which are in grey, the keys contrast with the black case to form a very attractive unit. The case has been designed to take a ZX81 or Spectrum computer. 16K, 32K or 64K can also be fitted to the motherboard inside the case [81 model only]. The case is also large enough for other add-ons like the power supply to be fitted, giving a very smart self-contained unit with which other add-ons e.g. printer etc. can still be used. **Our ZX Professional** keyboard offers more keys and features than any other model in its price range making it the best value keyboard available.

diffronics

£22.95



The so-called speaker in your Spectrum is really on a 'buzzer'. With the DK Tronics 'SPECTRA SOUND" you can generate fully amplified sound through the speaker on your TV set. SPECTRA SOUND is a very simple but highly effective add-on. This means that you no longer have a faint beep but a highly amplified sound, which can be adjusted with the TV volume control. The SPECTRA SOUND fits

compactly and neatly inside the Spectrum case and is connected by three small crocodile clips.



Please se	endme	 	 	 		8	į.,				 		
Please se Please ad						-					 	-	
I enclose or debit r					onic	sti	ota	IE.	-		 	~	
	1.000				T	1			Г	1			
Signatur	e	 		 			-						
Name		 	 	 							 		
Address													

DK Tronics Ltd., Unit 6, Shire Hill Industrial Estate Saffron Walder, Essex CB11 3AQ Telephone: (0799) 26350 (24 hrs) 5 line

Send to: DK Tronics Ltd., Unit 6, Shire Hill Ind. Est., Saffron Walden, Essex CB11 3AQ. Tel: (0799) 26350 (24 hrs) 5 lines

Try to escape from the upper Try to escape from the upper regions of an alien space station . . . Fight the deadly Pac-Droids and Baby Droids Pac-Droids and Baby Dree are but do not relax _ there are other aliens waiting) BONKERS other aliens waiting! - Arcade Action! *High Score pricel for any ZX Spectrum £5.50

* Bermuda Triangle

SPECT

Credit Card Holders (Access/Barclaycard only) can purchase by telephone. Please give card no _name, address and items required _and your-order will be despatche

Simply write your requirements in the coupon provided, enclose your cheque P.O. or use your Access or Barclaycard. Please make cheque payable to; PRGCOM SOFTWARE and post to address below Allow 7 days for delivery.

HOW TO ORDER

Telephone orders (01) 508 1216

BY POST

IN PERSON

WORKS ON 48k ZX SPECTRUM

A game for all the family to

for 48K ZX Spectrum

A game for all the family to enjoy: A draw can never be achieved . . . or can it? Lots of fund

£4.95

GRID MASTER

fun!

TIME IS BUNNIN

arantee and frus GU

- * Bonkers and Breakaway are available from Prism, Woolworths, Rumbelows, John Lewis and Debenhams.
- * Dealer inquiries welcomed
- * Overseas inquiries welcomed

NYZI

DO YOU HAVE A GOOD IDEA FOR A GAME? CALL US!

COMING SOON!

IT WILL DRIVE YOU ...

- * Bricky Micky
- * Time Bug * Magic Orchard
- * Final Frontier

ask for details . .

EMS

Visk our premises, at the address below for a great selection — we will be delighted to see you PROCOM PROCOM SOFTWARE SOFTWARE

PROCOM SOFTWARE

Runs on ZX Spectrum 16k/48

Be the modern Robin Hood!

de the modern Robin Robin Time based, you have 15 seconds to rescue the damsel in distress, . . Commende the term

damsel in distress . . . Can you do it? Try! Fun for all the family for ZK Spectrum 16K/48K

£5.50

BREAKAWAY

POST TO: PROCOM SOFTWARE.

309 HIGH ROAD, LOUG	GHTON, ESSEX.
Please send me the following iten	nse
	irid Master E4.95)
	ist of new ames!
I enclose my cheque/P.O. for E	
	AYCARD er not applicable)
Card No.	
Signature	
Name	- N
Address	
Tel: (Day) Tel: (Eve) _	

309 HIGH ROAD · LOUGHTON · ESSEX

Fancy your chances as a tank commander? James Thurlby of Farnborough lets you try.

0

"Message from HQ to Tank Commander. Destroy enemy sites. Return to base... Warning... Fields contain mines, traps and craters... You have 5 Tanks.... Good Luck..."

If you manage to complete your mission then you get your just reward — another mission with even more obstacles to avoid, and a greater concentration of enemy sites!

To wipe out an enemy site all you have to do is to drive your tank over it: simple but effectivel Once all the sites have been destroyed then you will be told to return to your base camp. At the end of the game you will be given a ranking according to your performance.

This is one of those simple but annoyingly addictive games which appear now and then. Controlling your tank is not as easy as it looks and accurate timing of key pressess is essential. Your computer controlled tank responds to key "q" to go up, "z" down, "7" left and "8" right. However, it only recognises lower case letters so make sure that CAPS LOCK is off or, as an exercise, adjust the program to take this into account.

110	-	-	In I		•	-
Va	Г	d	D	Ц	2	5

S\$(21,31)	Character array holding screen display
tank	Number of tanks left
dest	Number of enemy sites destroyed
stage	Stage of the game
	Random numbers used to calculate
x,y	position of obstacles
ts	Tank UDG different for each of the four directions
a.b	Horizontal and vertical position of tank
a1,b1	Old tank position
res	Number of enemy destroyed in this stage
n\$	Tank direction of movement
m \$	Change of direction on key pressed
f	Loop variable
r\$	Rank achieved by player
100000	Rank achieved by player
c,d	Duration and pitch values for BEEPs
z\$	Input string for questions asked in the
	program

F



Down the lines

100-127 130-200 1005-1990 2000-2990 3000-3140 4000-4060 7900-7930 7940-8230

9000-9190

Initialisation routines Main program loop Move tank routine Checks Tank destroyed and end routine Stage completed routine Screen coordinates Initialisation of all variables etc Instructions and UDG set up

100 REM main program 110 GD SUB 9000 120 GO SUB 7940 125 PRINT AT a, b; t\$: PAUSE 10 127 LET n\$="8" 130 LET ms= INKEYS 135 IF m\$ <> "" THEN GO SUB 10 00 140 IF m\$="" THEN LET m\$=n\$: P RINT AT a, b; INK 7;t\$: PAUSE 5: GO SUB 1000 150 GO SUB 2000 200 GO TO 130 1000 REM move tank 1005 BEEP .01,5: BEEP .01,5 1008 IF m\$ <> "q" AND m\$ <> "z" AND m\$ <> "8" AND m\$ <> "7" THEN LET ms=ns 1010 LET a=a+(m\$="z" AND a(21)-(m\$="q" AND a)1) 1020 LET b=b+(m\$="8" AND b(31)-(m\$="7" AND b>1) 1040 LET t=("A" AND m=="q")+("B " AND ms="z")+("C" AND ms="8")+("D" AND ms="7") 1050 PRINT AT a, b; INK 7;t\$ 1055 PRINT AT a1, b1; INK 4;" " 1060 LET al=a: LET b1=b 1070 LET n==m= 1990 RETURN 2000 REM check safety of move 2010 IF s\$(a,b)=" " THEN GO TO 2990 2020 IF s\$(a,b)="G" THEN FOR f= 1 TO 5: BEEP .1, -20: BEEP .05, -2 0: NEXT f: PRINT AT 0,0; FLASH

1; BRIGHT 1; INK O; " YOU RAN I NTO A TANK-TRAP!! ": GO SUB 30 00: GO TO 2990 2030 IF s\$(a,b)="L" OR s\$(a,b)=" H" OR s\$(a,b)="I" OR s\$(a,b)="J" OR s\$(a,b)="K" THEN FOR f=1 TO 10: BEEP .01,-15: BEEP .05,-17: BEEP .01, -19: NEXT f: PRINT AT 0.0; FLASH 1; BRIGHT 1; INK 0;" YOU DROVE INTO A CRATER !! ": GO SUB 3000: GO TO 2990 2040 IF s\$(a,b)="E" THEN FOR f= 1 TO 5: BEEP .1, -20: BEEP .1, -19 : BEEP .1,-18: NEXT f: PRINT AT 0,0; FLASH 1; BRIGHT 1; INK 0;" YOU HIT A LAND MINE !! ": GO SUB 3000: GO TO 2990 2045 IF s\$(a,b)="M" AND res >= s tage#2 AND m\$ <> "8" THEN GO SU B 4000 2047 IF s\$(a,b)="M" THEN GO TO 2990 2050 IF s\$(a,b)="F" THEN PRINT AT 0,0; BRIGHT 1; INK 0;" MI SSION SUCCESSFULL 2060 RESTORE 2070: FOR f=1 TO 8: READ c.d: BEEP c.d: NEXT f 2070 DATA .2,15,.1,15,.3,16,.3,1 5,.3,17,.3,14,.2,13,.5,12 2080 LET dest=dest+1: LET s\$(a,b)=" " 2085 PRINT AT 0,0; PAPER 4;" 2090 GO SUB 8200: LET res=res+1: IF res(stage#2 THEN GO TO 2990 2100 REM all destroyed 2110 PRINT AT 0,0; FLASH 1; INK O; PAPER 7; "ALL destroyed - Ret urn to base. 2990 RETURN 2999 REM tank destroyed 3000 FOR f=1 TO 400: NEXT f: PRI NT AT 0,0; PAPER 4;" TANK D ESTROYED 3010 LET s\$(a,b)=" " 3020 PRINT AT a, b; " ": LET a=10 : LET b=1: LET a1=a: LET b1=b: P RINT AT a, b; "C": LET ts="C" 3030 LET n#="8": LET tank=tank-1 3040 FOR f=1 TO 300: NEXT f: PRI NT AT 0,0; PAPER 4;" 3050 GO SUB 8200

3050 GO SUB 8200 3060 IF tank>0 THEN GO TO 3140 3070 REM end of game 3080 CLS : PRINT AT 2,2;"End of game."; AT 5,3;"You rescued ";d est;" m";("e" AND (dest>1 OR des t=0))+("a" AND dest=1);"n." 3090 LET r\$=("NOVICE" AND dest(1 0)+("CADET" AND dest >= 10 AND d est(20)+("JUNIOR" AND dest >= 20 AND dest(30) + ("SENIOR" AND dest >= 30 AND dest(50)+("CAPTAIN" A ND dest >= 50 AND dest(70)+("COM MANDER" AND dest >= 70) 3100 PRINT AT 10,0; "You have re ached "ir\$i'" status in this exercise." 3105 RESTORE 4035: FOR f=1 TO 44 : READ c,d: BEEP c,d: NEXT f 3110 INPUT "Another game ? (y/n) "; LINE z\$ 3120 IF zs="y" THEN RUN 120 3130 GO TO 9999 3140 RETURN 4000 REM stage completed okay 4010 CLS 4020 PRINT AT 5,2; "Stage ";stag e; " completed.... " 4030 RESTORE 4035: FOR f=1 TO 44 : READ c,d: BEEP c,d: NEXT f 4035 DATA .15,14,.1,17,.25,19,.4 ,21,0,0,0,0,0,0,0,0,0,.1,14,.2,17, .25, 19, .4, 21

	4037 DATA 0,0,0,0,0,0,1,14,.2,1	
	7,.25,19,.4,21,.25,17,.3,14,.2,1	
	7,.3,16,0,0,0,0,0,0,.2,17,.2,17,	
	.3, 16, .5, 14, .3, 17, .2, 21, .2, 21, .4	
	, 19	
	4038 DATA 0,0,0,0,0,0,.3,17,.4,1	
	9,.5,21,.5,17,.55,14,.5,16,.7,14	
	4040 GO SUB 8000	
	4050 LET n#="8"	
	4060 RETURN	
	7900 REM calculate screen co-ord 7910 LET x= INT (RND #20)+1	
	7920 LET Y= INT (RND #20)+1	
	7930 RETURN	
	7940 REM initialise	
	7950 LET tank=5	
	7960 LET dest=0	
and the	7970 LET stage=0	
	S000 LET stage=stage+1	
	8010 DIM s\$(21,31)	
	8020 BORDER 1: PAPER 4: CLS	
	8030 FOR f=1 TO stage*5	Δ
	8040 GO SUB 7900: LET s\$(x,y)="E	
	": PRINT AT x, y; INK 1; "E"	
	8050 GO SUB 7900: LET s\$(x,y)="G	
	": PRINT AT x, y; INK 2; "G"	
	8060 GO SUB 7900: LET s\$(x,y)="L	
	": PRINT AT x, y; INK 0; "L"	
	8070 GO SUB 7900: LET s\$(x, y TO	
	y+1)="HI": LET s\$(x+1,y TO y+1)=	
	"JK": PRINT AT x, y; INK 0; "HI";	
	AT x+1, y; INK 0; "JK" 8100 NEXT f	
	8110 FOR f=1 TO stage#2: GO SUB	-
	7900	
	8112 IF s\$(x,y)="F" THEN GO SUB	
	7900: GO TO 8112	
	8115 IF x(12 AND x)8 AND y(4 THE	
	N GO SUB 7900: GO TO 8115	1
STORE OF	8117 LET s\$(x,y)="F": PRINT AT	
	A REAL PROPERTY AND A REAL PROPERTY A REAL PROPERTY AND A REAL PROPERTY A REAL PROPERTY AND A REAL PROPERTY A REAL PROPERTY AND A REAL PROPERTY AND A REAL PROPERTY AND A REAL PROPERTY AND A REAL PROPERTY A REAL PROPERTY A REAL PROPERTY AND A REAL PROPERTY AND A REAL PROPERTY A REAL PRO	
923		
- States		
der.		
11.3	and the second se	į,
1000		
		ŝ
11		
-	Party and a state of the state	
100	al free to be a second and the secon	
	A Providence of the second sec	
		-

x, /; INK 6; "F": NEXT f 8120 LET ts="C" 8130 LET a=10: LET b=1: LET a1=a : LET b1=b 3140 LET res=0 8160 PRINT AT 10,0; "M" 8200 PRINT AT 0,20;" : FOR f=1 TO tank-1: PRINT AT O ,20+f*2; INK 0; "A": NEXT f 8210 FOR #=9 TO 11: PRINT AT 4. 1;" ": LET s\$(f,1 TO 3)=" NEXT f 8220 LET 5\$(10,1)="M" 8230 RETURN 9000 REM instructions 9010 PAPER O: INK 7: BORDER O: C LS : PRINT AT 0,7; "BATTLEFIELD. "; OVER 1; AT 0,7;"_ : OVER O 9020 PRINT AT 2,2; "The game of Battlefield makes you a tank com mander whose job is to cross t he landscape and destroy enemy installations." 9030 PRINT ' INK 5;" The follo wing keys control "'" the tank 1 - " 9040 PRINT '" ""q"" = move up ""z"" = move down"''" **8** = move right*''" **7** = move left" 9100 REM set up UDG characters 9110 RESTORE 9120: FOR b=1 TO 13 : READ z\$: FOR f=0 TO 7: READ a: POKE USR z\$+f, a: NEXT f: NEXT b 9120 DATA "A", 16, 146, 186, 254, 254 ,254,186,130,"B",130,186,254,254 ,254,186,146,16, "C",254,56,124,1 27, 124, 56, 254, 0, "D", 127, 28, 62, 25 4, 62, 28, 127,0 9130 DATA "E",0,0,0,16,124,254,2 54,0, "F", 112, 76, 66, 76, 112, 64, 64, 64, "G", 0, 16, 56, 124, 124, 254, 254, 2 54 9140 DATA "H", 0, 6, 15, 31, 63, 31, 31 ,15, "I",48,124,254,255,254,254,2 54, 252, "J", 63, 63, 63, 31, 31, 7, 3, 0, "K", 255, 255, 254, 254, 252, 248, 176, 32, "L", 16, 124, 255, 255, 255, 126, 28 ,16, "M", 14, 62, 126, 14, 2, 2, 2, 2 9150 PRINT INK 6'" BEWARE of landmines ""E"" , tank-tra ps ""G"" and crater s ""L"" , ""HI""";' TAB 19;"JK" 9160 INPUT "Ready to start ? "; LINE ZS 9170 INK 0 9180 RETURN



Guitar tutor

All you ever needed to know from Alan Renwick

of Norfolk.

In ZX Computing Aug/Sept, we published a ZX81 program to help guitarists. We wondered about the possibilities of the Spectrum in this field, and were promptly contacted by Alan who had been working along these lines already. Written for the 48K Spectrum, this is a must for any guitarist, containing routines for expert and beginner alike, and is also a valuable educational aid.

The program is designed to go one step beyond guitar tutor books by making use of the sound capabilities of the Spectrum to aid tuning and to check that you are playing chords correctly. There are limits to the ability of the Spectrum of course, one of which being the fact that only one note at a time can be played but Alan uses what is available to the full.

The program is structured in a simple manner which makes for easy expansion or contraction of the routines. Each particular subject is coded at a block of lines which is a multiple of 1000. This is selected from line 595.

If you renumbered lines 6000-6030 to 5960-5999 you would have room for three routines of your own at 6,7 and 8000. The possibilites are endless — how about lyrics, song structure and rhythm patterns?


The whole program is built around DATA statements and it is important that these are typed in accurately – especially lines 9210 to 9420. If the correct number of spaces are not left the program will crash. Note that the flat character is the UDG character A, but in the listing I replaced by "b" because my printer would print it as "A" and Ab is clearer than AA!

Twenty chords are included but more can be added if you wish by increasing the 20 in line 9210 DIM. and adding the extra chords to the DATA statements. These are constructed as follows:

to

C\$(x,1 to 12)	Notes which appear under the chord window.
13 to 16	Print position for finger 1.
	Print position for other four fingers.
	Chord name.
	Values of notes for BEEP if user wants
	hear chord.

The program uses approximately 13.5K but 16K users sequential programs. could break the program into

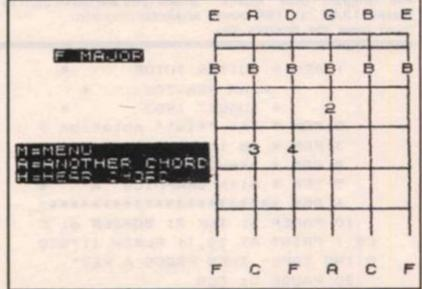


30 BORDER 0: PAPER 0: INK 2: C LS 40 GO SUB 9980 45 PRINT INK 7;AT 11,11;"GUIT AR TUTOR";AT 17,10; MICRO ORAC LE" 50 PAUSE 300: PRINT INK 6; FL ASH 1;AT 0,6;"PRESS ANY KEY TO S TART" 60 PAUSE 0: CLS 200 GO SUB 9000 210 POKE 23658,8

500 REM * MENU * 510 INK 7: PAPER 1: BORDER 1: I NVERSE 1: CLS 520 PRINT AT 1,8; "GUITAR TUTOR. 525 PRINT OVER 1;AT 1,8;"_ . 530 PRINT ''*CHAPTER 1-INTRODUC TION TO TUTOR* 540 PRINT ''*CHAPTER 2-TUNING T HE GUITAR" 550 PRINT '' CHAPTER 3-FINGERBO ARD DIAGRAM" 560 PRINT '' CHAPTER 4-TRANSPOS ING SONGS* 570 PRINT ''CHAPTER 5-TWENTY B ASIC CHORDS" 580 INPUT INK 6; PLEASE TYPE I N THE NUMBER OF THECHAPTER YOU W ANT TO USE (Q QUITS PROGRAM) ";X# 583 TF X\$(>"Q" AND X\$(>"1" AND Y#<>>"2" AND X#<>"3" AND X#<>"4" AND X\$()"5" THEN GO TO 580 585 INVERSE O 586 IF XS="Q" THEN CLS : GO SU B 9980: STOP 590 IF VAL X\$(1 OR VAL X\$)5 THE N GO TO 580 595 GO SUB VAL X\$*1000 600 GD TO 510 1000 REM * INTRODUCTION * 1010 PAPER 6: BORDER 6: INK 1: C LS 1100 PRINT INVERSE 1;AT 0,8; "CH APTER ONE. " 1110 INVERSE O: PRINT AT 3,41 GU ITAR TUTOR IS DESIGNED TO PROVID E BASIC INFORMATION FOR GUITAR PLAYERS. * 1120 PRINT '"IT WILL HELP YOU WI TH TUNING THEGUITAR, LEARNING CH ORDS, AND EVENTRANSPOSING SONGS F ROM ONE KEY TO ANOTHER. * 1130 PRINT ' YOU CAN USE GUITAR TUTOR LIKE A BOOK, DECIDING ON WH TCH CHAPTER YOU WANT TO USE, SO THERE'S NO NEED TO GO THROUGH THE WHOLE PROGRAM IF YOU ONLY WANT ONE BITOF IT. EACH CHAPTER IS SELF-EXPLANATORY. * 1140 PRINT INVERSE 1; INK 2;* TO RETURN TO MENU AT ANY TIME JUST PRESS M. 1150 PRINT INVERSE OF FLASH 11" PRESS M TO CONTINUE 1160 FLASH O: IF INKEYS (>"M" THE N GO TO 1160

1170 IF INKEYS="M" THEN RETURN

2000 REM * TUNING THE GUITAR * 2010 BORDER 7: PAPER 7: INK 0: C LS 2100 PRINT AT 0,8; INVERSE 1; "CH APTER 2." 2110 INVERSE O: PRINT '*THERE AR E MANY TYPES OF TUNING WHICH CA N BE USED ON THE GUITAR, BUT THE MOST COMMON IS THE ONE SHOWN ON THE NEXT PAGE." 2120 PRINT ' "ABOVE EACH STRING I S THE NAME OFTHE NOTE THAT THE S TRING SOUNDS WHEN OPEN. THE DIAG RAM SHOWS HOWTHE GUITAR CAN BE T UNED IN A RELATIVE WAY. " 2130 PRINT ' "THE NEXT PAGE SHOWS HOW TO TUNE THE GUITAR WITH THE HELP OF ANY KEYBOARD. " 2135 PRINT ' "THE LAST PAGE GIVES A METHOD OF TUNING USING THE SP ECTRUM'S OWN LOUDSPEAKER" 2150 PRINT FLASH 11 "PRESS A KEY TO CONTINUE (M/MENU) " 2155 IF INKEYS="" THEN GO TO 21 55 2160 IF INKEYS="M" THEN RETURN 2200 REM * PAGE 2 * 2205 BORDER 1: INK 7: PAPER 1: C LS 2210 GO SUB 9500 2215 PRINT AT 0,7; "RELATIVE TUNI NG"; OVER 1;AT 0,7;"_ 2220 PRINT INVERSE 1;AT 14,9; "A ";AT 14,11; "D";AT 14,13; "G";AT 1 2,15; "B"; AT 14,17; "E" 2225 PLOT 75,62: DRAW 16,83: PLO T 91,62: DRAW 16,83: PLOT 107,62 : DRAW 16,83: PLOT 123,78: DRAW 16,68: PLOT 139,62: DRAW 16,83 2230 INK 7: PRINT AT 15,0; "TO TU NE THE GUITAR IN RELATION TO IT SELF USE THE DIAGRAM ABOVE.E.G.T



ZX COMPUTING APRIL/MAY 1984

a multi multi al annual a sua addi
O TUNE THE "; INVERSE 1; "A"; INV
ERSE O; * STRING TO THE BOTTOM ";
INVERSE 1; "E"; INVERSE O; " , FRE
T THE "; INVERSE 1; "E"; INVERSE
O; * AT THE 5TH FRET GIVING *; IN
VERSE 1; "A"; ".REPEAT FOR OTHER
STRINGS UNTIL ALL ARE IN TUNE."
2235 PRINT INVERSE 1; INK 5;" I
=INFO M=MENU OTHER=CONTINUE "
2240 IF INKEYS="" THEN GO TO 22
40
2245 IF INKEYS="M" THEN RETURN
2250 IF INKEYS="I" THEN GO TO 2
000
2375 REM * PAGE 3 *
2380 PAPER 7: BORDER 7: INK O: C
2385 PRINT INK 1;* TUNING U
SING A KEYBOARD": PRINT OVER 1;
AT 0,51**
2390 PRINT INK 2; INVERSE 1;AT
4,0; "C=MID C"
2395 PRINT INVERSE 11AT 10,201"
ANY KEY TO"; AT 11,20; " CONTINUE
";AT 12,20;" M = MENU ";AT 13,20
; I = INFO "
2400 GD SUB 9500
2410 FOR Y=2 TO 257 STEP 16
2420 PLOT Y, 0: DRAW 0, 30
2430 NEXT Y
2440 LET U=1: GD SUB 9800
2450 FOR U=33 TO 80 STEP 16: GO
SUB 9800
2460 NEXT U
2470 FOR U=97 TO 128 STEP 16: GO
SUB 9800
2480 NEXT U
2490 FOR U=145 TO 182 STEP 16: G
0 SUB 9800
2500 NEXT U
2510 FOR U=209 TO 238 STEP 16: G
0 SUB 9800
2520 NEXT U
EADGBE
B SEVEN

0,30: DRAW 255,0 2540 PRINT ' INVERSE 1; AT 21, 1; "E ";AT 21,7; "A";AT 21,13; "D";AT 21 ,19; "G"; AT 21,23; "B"; INK 2; AT 2 1,25; "C"; INK 0;AT 21,29; "E" 2545 INK 2 2550 PLOT 10,34: DRAW 65,33 2555 PLOT 55,34: DRAW 35,33 2560 PLOT 105, 34: DRAW 0, 30 2570 PLOT 150,34: DRAW -30,33 2575 PLOT 185,34: DRAW -45,33 2580 PLOT 235,34: DRAW -85,33 2585 INK 0 2590 IF INKEY =** THEN GO TO 25 90 2595 IF INKEYS="M" THEN RETURN 2597 IF INKEYS="I" THEN GO TO 2 000 2598 REM * PAGE 4 * 2600 PAPER 7: BORDER 7: INK 0: C LS 2610 PRINT ; TAB 5; "TUNING USING THE SPECTRUM": PRINT OVER 1;AT 0,5;" 2620 PRINT AT 3,0; "USING THE SPE CTRUM'S INTERNAL SPEAKER IT IS POSSIBLE TO TUNE A GUITAR. ALT HOUGH NOT ENTIRELY ACCURATE A VE RY GOOD RESULT IS POSSIBLE." 2630 PRINT AT 9,0; "USING STANDAR D PRACTICE THE STRINGS ARE N UMBERED FROM 1 TO 6AS SHOWN BELO W. SIMPLY PRESS THEREQUIRED NUMB ER ON THE KEYBOARD AND THE CORRE CT NOTE WILL SOUND. BY REPEATING THIS PROCEDURE YOU CAN TUNE THE GUITAR. " 2640 PRINT INVERSE 1; INK 6; IN K 2; AT 18, 0; " PRESSING 7 PLAYS A LL STRINGS. * 2650 PRINT INK 2; AT 19,0; 6 5 4 3 2 1 .*!AT 20,01" E A D G B E . 2654 PRINT " M = MENU I=INF A we ORMATION . 2655 INPUT Q\$ 2657 IF Q#="1" THEN GO TO 2000 2658 IF QS="M" THEN RETURN 2660 IF Q\$ (>"1" AND Q\$ (>"2" AND Q\$<>"3" AND Q\$<>"4" AND Q\$<>"5" AND Q\$<>"6" AND Q\$<>"7" THEN BE EP .3,20: GO TO 2655 2665 IF Q#="1" THEN BEEP 1,4 2670 IF QS="2" THEN BEEP 1.-1 2675 IF Q4="3" THEN BEEP 1,-5

2680 IF Q#="4" THEN BEEP 1,-10

2685 IF Q#="5" THEN BEEP 1,-15

F#

F# B D# A B

2530 PLOT 0,0: DRAW 255,0: PLOT

ZX COMPUTING APRIL/MAY 1984

HER

CHORE

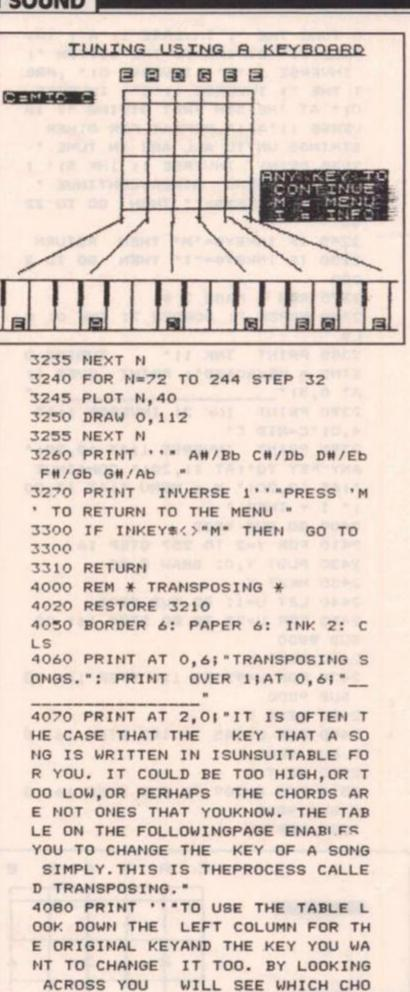
OBD

1=MENU

HEAD

39

2690 IF QS="6" THEN BEEP 1,-20 2695 IF QS="7" THEN BEEP 1,-20: PAUSE 50: BEEP 1, -15: PAUSE 50: BEEP 1,-10: PAUSE 50: BEEP 1,-5 : PAUSE 50: BEEP 1,-1: PAUSE 50: BEEP 1,4 2700 GO TO 2655 2999 PAUSE 0 3000 REM * FINGERBOARD * 3100 BORDER O: PAPER O: INK 7: C LS 3110 PRINT AT 0,7; "FINGERBOARD L AYOUT": PRINT OVER 1; AT 0,7;"_ . 3120 PRINT AT 5,0; "ON THE FOLLOW ING PAGE THERE IS ADIAGRAM WHICH SHOWS THE NOTES THAT ARE PROD UCED BY FRETTING STRINGS AT TH E FIRST 12 FRETS. AFTER 12 FRET S THE PATTERN REPEATS ITSELF." 3130 PRINT '' INVERSE 1; "PLEASE NOTE"; INVERSE O; " THE FOLLOWING NOTES HAVE TWO NAMES: " 3140 PRINT ''" A#/Bb C#/Db D#/Eb F#/Gb G#/Ab " 3150 PRINT '' FLASH 1;" M = MENU ANY OTHER = CONTINUE " 3155 IF INKEYS="" THEN GO TO 31 55 3160 IF INKEYS="M" THEN RETURN 3165 CLS 3167 REM * PAGE 2 * 3170 PRINT AT 0,7; "FINGERBOARD L AYOUT": PRINT OVER 1; AT 0, 7; "___ GIN DEVIN- ENT 3175 PRINT AT 2,8;"E A D C B E" 3176 RESTORE 3000 3180 FOR N=1 TO 12 3190 READ D# 3200 DATA "F Bb Eb GH C F ", "F# B E A C# F#", "G Bb D G", "G# C# F# CF B Eb GH", "A D G C E A", "Bb Eb GH CH F Bb", "B E A D F# B","C F Bb Eb G C", "C# F# B E G# CH","D G C F A D","E b GH CH FH Bb Eb","E A G B E* D 3210 PRINT AT N+3,810\$ 3220 NEXT N 3225 FOR N=2 TO 14: PRINT OVER 1;AT N,9;"_____": NEXT N 3226 PRINT PAPER 21AT 3,91"___ 3230 FOR N=1 TO 12: PRINT INK 6 AT N+3.0; "FRET ";N



RD IN THE NEW KEY CORRESPONDS TO

4100 IF INKEYS="" THEN GO TO 41

4110 IF INKEY#="M" THEN RETURN

4090 PRINT #1; INVERSE 1;*

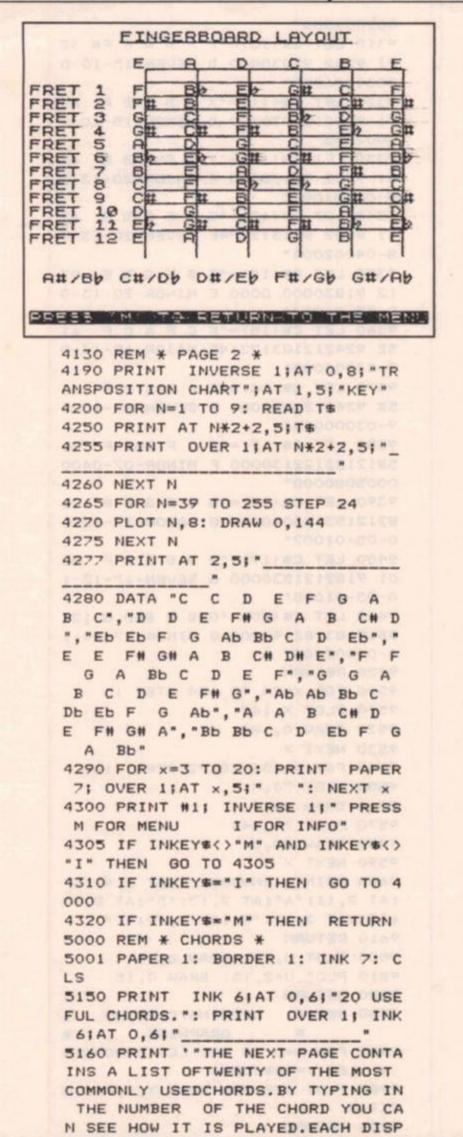
ENU ANY OTHER=CONTINUE "

THE ORIGINAL. "

00

4120 CLS

M=M



LAY ALSO HAS THE OPTION OF LISTE NING TO THE CHORD." 5170 PRINT '' "USING THIS COLLEC TION OF CHORDS IT IS POSSIBLE TO PLAY MOST POP SONGS. " 5180 PRINT INK 6; INVERSE 1;AT 20,0;" M FOR MENU OTHER TO CON TINUE. " 5190 PAUSE 0 5200 IF INKEY = "M" THEN RETURN 5250 CLS 5300 REM * PAGE 2 * 5430 CLS 5444 FOR X=1 TO 20: PRINT AT X,8 :X: PRINT AT X, 12; C\$(X) (33 TO 39): NEXT X 5450 INPUT "ENTER NUMBER OF CHOR D ";Z 5455 IF Z(1 OR Z)20 THEN GO TO 5450 5456 CLS 5457 REM * PAGE 3 * 5460 LET F\$=C\$(2) 5500 FOR X=124 TO 244 STEP 24 5510 PLOT X,144 5520 DRAW 0,-120 5530 NEXT X 5540 FOR X=136 TO 24 STEP -24 5550 PLOT 124,X 5560 DRAW 120,0 5570 PLOT 124,144 5580 DRAW 120,0 5590 NEXT X 5600 PRINT AT 2,15; "E"; AT 2,18; " A"; AT 2, 21; "D"; AT 2, 24; "G"; AT 2, 27; "B"; AT 2, 30; "E" 5700 PRINT AT 21, 15; F\$(1 TO 2); A T 21,18;F\$(3 TO 4);AT 21,21;F\$(5 TO 6); AT 21, 24; F\$(7 TO 8); AT 21 ,27;F\$(9 TO 10);AT 21,30;F\$(11 T 0 12) 5750 LET C=VAL F\$(13 TO 14) 5760 LET D=VAL F\$(15 TO 16) 5770 IF F\$(17)="B" THEN FOR A=D TO 30 STEP 3: PRINT AT C, A; "B": NEXT A 5780 PRINT AT C, D; F\$(17) 5790 LET C=VAL F\$(18 TO 19) 5800 LET D=VAL F\$(20 TO 21) 5810 PRINT AT C, D; F\$(22) 5820 LET C=VAL F\$(23 TO 24) 5830 LET D=VAL F\$ (25 TO 26) 5840 PRINT AT C, D; F\$ (27) 5850 LET C=VAL F\$(28 TO 29) 5860 LET D=VAL F\$(30 TO 31) 5870 PRINT AT C, D; F\$ (32) 5890 PRINT INVERSE 1; AT 5, 3; F\$(33 TO 39) 5900 PRINT INVERSE 1; AT 12, 0; "M

ZX COMPUTING APRIL/MAY 1984

41

=MENU "; AT 13, 0; "A=ANOTH ER CHORD"; AT 14,0; "H=HEAR CHORD 5910 INPUT T\$ 5920 IF T\$="M" THEN RETURN 5930 IF TS="A" THEN GO TO 5430 5960 IF T\$ (>"M" AND T\$ (>"A" AND T\$()"H" THEN GO TO 5910 6000 IF Z=2 OR Z=17 THEN PAUSE 50: BEEP 1, VAL F\$ (40 TO 42): BEE P 1, VAL F\$(43 TO 45): BEEP 1, VAL F\$(46 TO 48): BEEP 1, VAL F\$(49 TO 51) 6010 IF Z=9 OR Z=10 THEN PAUSE 50: BEEP 1, VAL F\$ (40 TO 42): BEE P 1, VAL F\$ (43 TO 45): BEEP 1, VAL F\$(46 TO 48): BEEP 1, VAL F\$(49 TO 51): BEEP 1, VAL F\$(52 TO 54) 6020 IF Z(>2 AND Z(>17 AND Z(>9 AND Z(>10 THEN PAUSE 50: BEEP 1 , VAL F\$ (40 TO 42): BEEP 1, VAL F\$ (43 TO 45): BEEP 1, VAL F\$ (46 TO 48): BEEP 1, VAL F\$ (49 TO 51): BE EP 1, VAL F\$ (52 TO 54): BEEP 1, VA L F\$(55 TO 57) 6030 GO TO 5910 9000 REM * DATA * 9050 RESTORE 9000 9100 FOR N=0 TO 7: READ A: POKE USR "A"+N,A: NEXT N 9120 DATA 64,64,72,84,100,72,80, 96 9210 DIM C\$(20,57) 9220 LET C\$(1)="E A E A C#E 921 1 9242 92730000 A MAJOR-20-15-08 -03001004" 9230 LET C\$(2)="X X E A C#G 921 B 000 000 12302A SEVEN-08-03001 *00000000* 9240 LET C\$(3)="E A E A C E 627 1 9212 92430000 A MINOR-20-15-08 -03000004 " 9250 LET C#(4)="F#B F#B D#F# 915 B152121524315274B MAJOR-18-13-06 -01003006" 9260 LET C#(5)="F#B D#A B F# 621 1 9182 9243 9304B SEVEN-18-13-09 -03-01006" 9270 LET C\$ (6) = "F#B F#B D F# 930 1122721521315244B MINOR-18-13-06 -01002006" 9280 LET C\$(7)="G C E G C E 627 1 92121218312154C MAJOR-17-12-08 -05000004* 9290 LET C\$(8)="G C E BbC E 627 1 92121218312244C SEVEN-17-12-08 -05000004* 9300 LET C\$(9)="X A D A D F# 924 1 9302122730000 D MAJOR-15-10-03 002006000* 9310 LET C\$(10)="X A D A C F# 62 71 9242 93030000 D SEVEN-15-10-0 3000006000" 9320 LET C\$(11) ="X A D A D F 63 01 9242122730000 D MINOR-15-10-0 3002005* 9330 LET C\$(12)="E B E G#B E 62 41 9182 92130000 E MAJOR-20-13-0 8-04-01004" 9340 LET C#(13)="E B E GHD E 62 41 9182 921312274E SEVEN-20-13-0 8-04002004* 9350 LET C#(14)="E B E G B E 92 12 91830000 0000 E MINOR-20-13-0 8-05-01004* 9360 LET C\$(15)="F C F A C F 61 5B 92421218312214F MAJOR-19-14-0 7-03000005" 9370 LET C\$(16)="F C EbA C F 61 5B 9242121830000 F SEVEN-19-12-0 9-03000005" 9380 LET C\$(17)="F C F AbC F 61 5B12182122130000 F MINOR-07-0400 0005000000" 9390 LET C\$(18)="G B D G B G 91 8212153123040000 G MAJOR-17-13-1 0-05-01007* 9400 LET C\$(19)="G B D G B F 63 01 9182121530000 G SEVEN-17-13-1 0-05-01005* 9410 LET C\$(20)="G D G BbD G 121 5B18183182140000 G MINOR-17-14-1 0-05002007* 9420 RETURN 9500 FOR X=74 TO 154 STEP 16 9510 PLOT X, 144 9520 DRAW 0,-80 9530 NEXT X 9540 FOR X=136 TO 72 STEP -16 9550 PLOT 74,X 9560 DRAW 80,0 9570 PLOT 74,144 9580 DRAW 80,0 9590 NEXT X 9600 PRINT INVERSE 1;AT 2,9;"E" ;AT 2,11; "A";AT 2,13; "D";AT 2,15 ; "G"; AT 2, 17; "B"; AT 2, 19; "E" 9610 RETURN 9800 PLOT U, 15: DRAW 0, 15 9810 PLOT U+2,15: DRAW 0,15 9820 RETURN 9950 REM * OPENING/CLOSING * GRAPHICS ¥ * 9980 FOR A=0 TO 43: LET X=70*SIN A: LET Y=70*COS A 9985 PLOT 128,88: DRAW X, Y, PI: N EXT A 9986 RETURN

Stell Software _____for top quality programs





Noondnder

A superior version of the arcade favourite from **Gary Moore in Essex.**

This really is a special version left and right, guide the moonlander is going upwards of the classic lander game. moonlander to a safe landing and positive if going Just like the original, this game uses long range and close up Having landed once on each of views of the lander and the five landing pads, you start moonscape, depending on the again but at a harder level. lander's proximity to the mountains.

The aim of the game is to land your moonlander on all the five landing pads (shown as flashing Xs). There are no on screen instructions as these had to be omitted to fit the program into 16K, so here is a

brief outline. Using the ''9'' key is as the thrust and the ''7'' and ''8'' keys to rotate the moonlander

Variables

on one of the landing pads.

When the program is first run you will see a landscape showing the positions of all five landing pads. When you are a certain distance from a pad the landscape will change to a magnified view of the pad and the surrounding land-scape. To make a successful landing your vertical speed should be less than or equal to 10 (the vertical speed (v/speed) is negative if the

and positive if going downwards). The horizontal speed (h/speed) is the speed at which you are travelling horizontally (positive for right, negative for left). If you land on the same base twice then you will be asked to take off again (or pay the conse-quences). Having landed on all the five pads you get a bonus score (depending on how

much fuel you have left), an extra moonlander and your fuel tanks topped up. You then try to land on the five pads again, but this time your rate of fall is faster



lv	Level.
SC	Score.
z	Number of landers left.
T Lesing	Counts the pause between the blip sounds.
VS	Vertical speed.
hs	Horizontal speed.
pad	Number of pads landed on.
f	Fuel left.
ls	RESTORE number for landscape data.
h	Line number of landing pad when in magnify mod
d	Column number of landing pad when
	in magnify mode.
line	Line number for lander.
column	Column number for lander.
drift	If positive then lander moves to the right, if
ARCENT OF THE OWNER	negative then moves to left, if zero then stays
A CONTRACTOR	in column.
gs	Character code for graphic of lander.
down	If positive then lander goes down, if negative
A CONTRACTOR OF	then lander goes up.
S	Equals 1 if in magnify mode, 0 if in normal
	mode.
Array c	If c(line + column) = 1 then pad has already
and the second s	been landed on.
pl	Previous line number of lander.
pc	Previous coloumn
	number of lander.

Program description

10-	70	Sets up variables.
100-	410	Main program, broken down as follows:
115		Prints information on screen.
116		Checks for landing.
120		Prints lander.
125		Checks for crash.
130-	145	Updates print position.
150-	155	Updates horizontal and vertical movements.
160-	180	Decides which position lander should face.
190		If key "9" is pressed then subtract 10 from
		fuel.
200-	210	
	-	then GO TO 700.
220		Stops lander going off top of screen.
230		Updates horizontal and vertical speeds.
235-	250	
290		If no fuel left THEN GO TO 950.
400		Deletes lander.
410		Starts lines 100-410 again.
500-	580	
600-	696	Checks for landing, crash landing, restricted
		landing pad and to see if all pads have been
		landed on.
700-	795	In magnified mode, if lander is at edge of
		screen then draw new maginified landscape
		next to the one the lander is now in.
800-	895	Crash landing display. If no more landers left
		then end of game.
900-	940	Landed on all 5 pads, bonus score, restart
		program but at slightly harder level.
950-		Routine for "OUT OF FUEL".
9000-9		UDGs for lander.
9500-9	9999	Data for shape of landscape.
9530		Data for starting landscape.
9540		Data for magnified area around base 1 (from
		left to right).
9550		Data for magnified area around base 2.
9560		Data for maginified area around base 3.
9570		Data for magnified area around base 4.
9580		Data for magnified area around base 5.



10 REM Set Up Variables 20 PAPER O: BORDER O: CLS : IN K 4 30 LET 1v=.5: LET sc=0: LET z= 3: LET 1=0: LET vs=30: LET hs=21 35 GO SUB 9000 36 LET pad=0: LET f=3000: DIM c(30) 40: LET 1s=9530: LET h=0: LET d=0: LET line=2: LET column=10: LET drift=3: LET gs=147: LET dow n=4: LET s=0 60 GO SUB 9500 70 PRINT AT 14,4; FLASH 1; "x" ; AT 20,9; "x"; AT 17,15; "x"; AT 15,21; "x"; AT 19,24; "x" 100 REM Run Program 110 INK 7 115 PRINT AT 0,0; INVERSE 1; I NK 6; "v/speed: ";vs;" "; AT 0 ,15; "h/speed: "ihs;" "; AT 0, 31; z; #0; INVERSE 1; INK 6; AT 0, O; "fual: "; f; " 116 IF INT line=h-2 AND (INT column=d OR INT (column+.5)=d) THEN GO TO 600 120 PRINT AT line, column; CHR\$ 95 125 IF ATTR (line+ SGN vs,colu mn+ SGN drift)=4 OR ATTR (line, column+ SGN drift)=4 THEN GO TO 800 130 LET pc=column: LET pl=line 140 LET column=column+ SGN drif t 145 LET line=line+lv* SGN vs*(ATTR (line+ SGN vs,column) <> 13 2) 150 LET drift=drift+(INKEY\$ =" 9" AND gs=146)-(INKEY\$ ="9" AND 95=144) 155 LET down= SGN (down+(INKEY \$ ="9" AND gs=145) - (INKEY\$ ="9" AND gs=147)-down*(INKEY\$ ="")) 160 LET gs=gs+(INKEY\$ ="7")-(INKEY\$ ="8") 170 IF 95=148 THEN LET 95=144 180 IF 95=143 THEN LET 95=147 190 IF INKEYS ="9" THEN LET f =f-10 195 IF INKEY\$ ="9" THEN BEEP .08,20 200 IF column >= 30 THEN GO TO 700 210 IF column >= 0 AND column(1 THEN GO TO 760

220 IF line=1 THEN LET line=2 230 LET vs=vs+5+15*down: LET hs

=drift#7 235 IF \$ <> 0 THEN GO TO 250 240 IF line >= 12 AND s=0 THEN GO TO 505 250 IF s=1 AND line (= 2 THEN RESTORE 9530: LET column=(column /3.1)+22*(1==9580)+19*(1==9570)+ 11*(1s=9560)+6*(1s=9550): LET 1s =9530: CLS : INK 4: LET line=11: LET =0: GO TO 60 270 IF 1=6 THEN BEEP .08,40: L ET 1=0 275 LET 1=1+1 280 IF line <= 2 THEN LET line =2 290 IF f=0 THEN GO TO 950 400 PRINT AT pl,pc;" " 410 GO TO 100 500 REM Change Scenery 505 LET column= INT column 510 LET 1s=9530+10*(column>0 AN D column(7)+20#(column)6 AND col umn(13)+30%(column)12 AND column (18)+40*(column)17 AND column(22)+50%(column>21 AND column(31) 520 CLS : INK 4: LET line=2: RE STORE 15 530 GO SUB 9500 540 LET h=6*(column>0 AND colum n(7)+21*(column)6 AND column(13) +16*(column>12 AND column(18)+9* (column)17 AND column(22)+21*(co lumn>21 AND column(31) 550 LET d=12*(column>0 AND colu mn(7)+9*(column)6 AND column(13) +12*(column>12 AND column(18)+16 *(column)17 AND column(22)+6*(co lumn>21 AND column(31) 560 PRINT AT h.d; FLASH 1; "X" 565 LET column=column-6*(column >21)-5*(column>17)-5*(column>12) -6*(column)6)570 LET column=column*3.1: LET s=1 580 GO TO 100 600 REM Landing 620 IF 95 (> 147 OR VS>10 THEN GO TO 800 630 IF c(line+column) <> 1 THEN GO TO 680 640 PRINT AT 21,0; "RESTRICTED LANDING PAD. GO AWAY. " 650 FOR i=1 TO 500 660 IF INKEY\$ ="9" THEN LET h =0: GO TO 100 670 NEXT 1: GO TO 800 680 PRINT AT 10,7; "GREAT LANDI NG"; AT 11,6; "CONGRATULATIONS!" 690 LET c(line+column)=1: FOR i =1 TO 4: FOR j=0 TO 10: BEEP .08

, j: NEXT j: NEXT i: RESTORE 9530 : CLS : INK 4 693 LET sc=sc+100 695 LET pad=pad+1: IF pad=5 THE N GO TO 900 696 GO TO 40 700 REM Crossing Boundaries 710 IF 1s=9530 THEN LET column =1: GO TO 400 720 LET 1s=1s+10 730 IF 1s=9590 THEN LET 1s=954 0 740 CLS : RESTORE 1s: INK 4 · 750 LET column=(1s=9540)+8*(1s= 9550)+13*(1s=9560)+18*(1s=9570)+ 22*(1s=9580): GO TO 530 760 IF 1s=9530 THEN LET column =29: GD TO 400 770 LET 1s=1s-10 780 IF 1s=9530 THEN LET 1s=958 0 790 CLS : RESTORE 1s: INK 4 795 LET column=6*(1s=9540)+12*(1s=9550)+17*(1s=9560)+21*(1s=957 0)+29*(1s=9580): GO TO 530 800 REM Crash Landing 820 PRINT AT line-1, column-1;" \~["; AT line,column-1;"-*."; AT line+1,column-1; "~(:" 830 BEEP .08,0: BEEP .08,5: BEE P .08,3 840 PRINT AT line-1, column-1;" "; AT line, column-1;" "I AT line+1,column-1;" 850 PRINT AT 10,7; "CRASH LANDE D": LET z=z-1: IF z=0 THEN GO T 0 870 860 RESTORE 9530: PAUSE 200: CL S : INK 4: GO TO 40 870 PRINT AT 2,10; "Your Score: ";sc 875 PRINT AT 10,0;" GAME OVER "; AT 11,11 ;"Press any key" 880 IF INKEY\$ <> "" THEN GO TO 880 890 IF INKEYS ="" THEN GO TO 890 895 RUN 900 REM |Finish Game 905 LET sc=sc+f 910 CLS : INK 7: PRINT AT 5,1; "Well done , you have landed on all the pads with a score of "; AT 8,12; FLASH 1;sc 920 IF z=0 THEN PRINT AT 12,3 , "Press any key to start": PAUSE O: RUN 930 LET z=z+1: LET 1v=1v+.5 940 PAUSE 200: CLS : INK 4: GO

TO 36 950 PRINT AT 10,7; "OUT OF FUEL ": LET z=0: PAUSE 200 960 GO TO 870 9000 REM Lander Graphic 9010 FOR i=1 TO 4: READ n\$: FOR j=0 TO 7: READ n: POKE USR n\$+j ,n: NEXT j: NEXT i 9020 DATA "a", BIN 00000101, BIN 00001111, BIN 01101101, BIN 111 11100, BIN 11111100, BIN 0110110 1, BIN 00001111, BIN 00000101 9030 DATA "b", BIN 11100111, BIN 01000010,255, BIN 01111110, BIN 00011000, BIN 00111100, BIN 001 11100, BIN 00011000 9040 DATA "c", BIN 10100000, BIN 11110000, BIN 10110110, BIN 001 11111, BIN 00111111, BIN 1011011 O, BIN 11110000, BIN 10100000 9050 DATA "d", BIN 00011000, BIN 00111100, BIN 00111100, BIN 000 11000, BIN 01111110,255, BIN 010 00010, BIN 11100111 9060 RETURN 9500 REM Moonscapes 9510 READ x, y: PLOT x, y 9520 FOR n=0 TO 25: READ h,v: DR AW h,v: NEXT n 9530 DATA 0,31,16,0,16,32,8,0,8, only £9.95 inc. VAT & P&P WHAT THE PRESS SAYS: in ingenious low cost Operates cursor keys directl iovstick Pupular · Simply clips onto case Computing Weekly. · Leaves rear socket tree bustly made & hand . for accessories . No wiring Personal Computer

· 8 axis control · One hand operation · Essential for all flight simulation games • Ideal for directional movement with perfect accuracy plotting and drawing . Tough Maranyi Nylon moving parts

Now that most modern programs offer user-defined or cursor key choice. Spectrum-Stick is being used more and more, even by owners of interface type joysticks who prefer the light one-handed control plus the freedom to plug in other accessories to the Spectrum rear sockets.

Games. "an ingenio

the best feel joystick

found it to work well "ZX Computing.

Crash Micro Games Action.

produces 8

We cannot list all the programs suitable for Spectrum-Stick, but here are a few

Atic Atac	Fighter Pilot	Nightflight	Knot in 3D
Apple Jam	Flight Simulation	Paratroopers	Vu 3D
Airliner	Froggy	Paint Box	Wheelie
Bediam	Gold digger	Robot Panic	3D Desert patrol
Bonkers	Gold rush	Scuba Dive	3D Maze of Gold
Bubble trouble	High Rise Harry	Splat	3D Tunnel
Caterpillar	Maze Death Race	Super digger	3D Vortex
Chopper rescue.	Maziacs	Spectrapede	Last Sunset
Cybertanks	Mined Out	Harrier Attack	Corridors of Genon
Earth defence	Missile Defence	Morris meets Bikers	Etc. Etc. Etc.

CLIP-ON AND TURN ON to SPECTRUM-STICK

To: Grant Design Ltd. Bank House, Reepham, Norfolk NR10 4JJ Please rush me a Spectrum-Stick control £9.95 (Payable to Grant Design Ltd). CREDIT CARD HOTLINE 0603 870852 (24 hour)

Please charge my ACCESS I VISA I CREDIT CARD NUMBER

NAME ADDRESS..... Post Code.....

8, 16, -48, 8, -8, 8, 0, 8, 16, 16, 8, 8, 16 ,8,-16,8,0,2,8,2,0,4,8,16,16,8,-24,8,8,8,0,16,-32,8,0,16,40,8,-8 ,16,-8,8,16,6,-8

9540 DATA 0,31,48,0,48,96,24,0,2 4, 24, 48, -128, 24, -16, 24, 0, 8, 16, 0, 0,0,0,0,0,0,0,0,0,0,0,0,0,0,0,0,0,0, 0,0,0

9550 DATA 0,153,48,-128,22,-18,2 4,0,24,48,48,24,24,48,24,-48,24, 0, 6, 12, 4, 0, 0, 0, 0, 0, 0, 0, 0, 0, 0, 0, 0 ,0,0,0,0,0,0,0,0,0,0,0,0,0,0,0,0,0 ,0,0,0,0,0

9560 DATA 0,31,48,24,24,48,22,-5 6,24,0,6,12,6,0,6,24,48,48,24,-7 2, 24, 24, 16, 0, 0, 0, 0, 0, 0, 0, 0, 0, 0, 0, 0 ,0,0,0,0,0,0,0,0,0,0,0,0,0,0,0,0,0 ,0,0,0

9570 DATA 0,55,6,24,6,0,12,24,48 ,48,24,-72,24,24,24,0,48,-96,24, 0,32,104,0,0,0,0,0,0,0,0,0,0,0,0,0 ,0,0,0,0,0,0,0,0,0,0,0,0,0,0,0,0,0 ,0,0,0,0

9580 DATA 0,103,40,-96,24,0,56,1 20, 24, -24, 48, -24, 24, 48, 32, -24, 0, 0,0,0,0,0 9999 RETURN



Reader's reviews

Tell us what you think about the software that's on the market.

This feature provides space for you to air your views on any software, be if for the ZX80, ZX81 or ZX Spectrum. If you've had a good or bad experience of any of the commercial software packages available for your micro, why not write and tell us.

Your reviews should contain your critical thoughts about the software and the relevant details concerning the availability of the package, the price etc. If you can provide any screen dumps to illustrate the review, so much the better. Any reviews published in this section of the magazine will be rewarded with the price of the tape you review. So, if you buy a cassette and send in a review that gets published, you'll get your software for free!

Ground Force Zero Titan Programs Guy Haines

The lengths to which some companies go to in advertising their product, in terms of magazine space, makes you think they have something special to offer. A full page colour advertisement of this type prompted me to buy Ground Force Zero from Titan programs. However, the game simply reaffirms my belief in the old adage 'you can't judge a book by its cover' or in this case 'don't be influenced in purchasing programs by the advertising campaign behind it'.

Ground Force Zero is written totally in BASIC, and suffers all the accompanying problems of programming in this language. On loading you are greeted with the 'Dambusters' theme music and a second world war biplane chugging across the screen with a prompt asking you to select 1 of 10 levels of difficulty. Then, at the bottom of the screen, skyscrapers of varying height are being constructed and when the bottom of the screen is fully occupied by buildings, your plane begins chugging along the top of the screen once again. As it goes off one side of the screen it reappears at the other but this time it is one line lower. Using simply the 'B' key you must drop bombs on the buildings knocking them down to the ground before your decreasing height causes you to collide with one.

Being written is BASIC, the graphics are crude and jerky and the monotony of having only a single key to press brings boredom almost immediately. In my opinion it is the sort of game that you feel you could have whipped up yourself and then put it on some tape and stored away never to be used again. It would appeal to the very young in testing their judgement for the right moment at which to drop their bomb but in todays market, where to stay afloat in the software industry demands high standards, I am surprised that Titan Programs have not been renamed Titanic. At £5 a throw the program is ludicrously priced but it did teach me a lesson. From now on, I'll find out what I'm getting before I part with any money!

Slippery Sid Silversoft P D Jones

The majority of programs available for the 16K Spectrum come in attractive packages and Slippery Sid is no exception. However, often an attractive cover can conceal a poor or even bug-ridden program. Fortunately, this program lives up to all expectations. Basically simple in concept, the game is incredibly addictive.

On running you are seen to be in a walled garden in which a number of frogs are sitting. You take the role of Slippery Sid the snake and your aim is to gobble up all the frogs. But beware! Every time you eat a frog, a white toad will appear at random in the garden. Also, the more frogs you eat, the longer you grow and the harder it becomes to get around the screen. Occasionally a magic mushroom will appear and on eating this you can gobble up a toad and gain extra points. On eating all the frogs, the screen clears and you find yourself in the next garden which contains an extra wall. The game continues as before with more walls and hazards added each time you clear a screen. The control keys are well chosen and a high score can be achieved quite quickly. The battle is not over yet though as you have the choice of five levels of speed - from manageable to well-nigh impossible!

All in all, Slippery Sid is a very enjoyable game with good use of sound and graphics. I highly recommend it but would warn those of you who are married that it can cause marital stress. I am still trying to pry my wife away from the keyboard so that I can have another go. Slippery Sid is available from most good software stockists at £5.95.

3D Tunnel New Generation Software S Brookes

New Generation's latest contribution to the software market is the highly recommended 3D Tunnel. On the cassette there are two versions of the game available, 16K and 48K. The 16K version comes in two parts, playing sequences and practice modes which have to be loaded separately. The 48K version has the added attraction of a demonstration mode (which anyone could watch for a long time in fascination) and a London Underground train to avoid.

The whole object of the game is to shoot as many assorted creatures as possible, and to avoid the underground train (48K only). Points are awarded as follows:

Hitting a bat	20 points
Hitting a toad	40 points
Hitting a spider	60 points
Hitting a rat	80 points
Avoiding the	100 points
underground train	Sec


Provision has been made within the program for the use of joystick control – Kempston Microelectronics and AGF are to be used. If the user does not have this facility, the normal keyboard can be used with a varying combination of control keys.

When the program is loaded, you are greeted with an options page. This shows the selection of speeds available – fast, medium, or slow. There are also practice modes for each phase of the game:

Phase 2 Crawling spiders Phase 3 Leaping toads Phase 4 Scurrying rats Phase 5 London Underground train (48K only)

Golden Apple

LAME SOR



Anyone of these modes can be selected along with the speed to start the practice sequence.

Highly recommended maybe, but my first disappointment came with the start of the game - the so-called 3D Tunnel is no more than variating borders of colour whizzing towards you (depending on the selected speed). I would have liked to have seen, at the least, vanishing points at the corners of the tunnel walls to give the view more perspective although actual graphics within the game are superb.

My second disappointment came when I first started to play the game; the first phase, Flapping bats, has no end! I have sat at my Spectrum for twenty solid minutes without managing to complete this phase. I find this very discouraging - surely the actual game is not another practice mode?

At £5.95 3D Tunnel is good value to anyone who is prepared to sit at the computer for hours just to reach the other end of the tunnel!

Apocalypse **Red Shift Greg Turnbull**

Apocalypse is the new strategic wargame program for 2-4 players from Red Shift. The program comes in a sturdy box with a full 16 page user manual. Tape side A loads the main program and the prompt to load one of the four available maps on side B (Europe, Great Britain, the Caribbean and London). Once the map is loaded you must select the play date from 0 to

ZX COMPUTING APRIL/MAY 1984

7999 AD, the number of players' names (and symbols for the map display), then select the empire centres (of the 24 names offered). Each centre (and all squares) is worth between 0 and 9 revenue points, depending on the location (desert: low, centre: high). These points are the currency of the game.

The screen shows the year and quarter currently being played, player number and decision information, main map plus symbols for each players' areas, the player's power points (sum total of all revenue points) and an exploded window of the current cursor position plus surrounding squares. At the start of each quarter the power points give each player a revenue which he can spend on troops, warships or nuclear missiles. There are four phases to each quarter:

OR THE **48K SPECTRE**

During the main deployment/movement phases of the game, the exploded window is used to observe the strengths of each square (this is scrolled at a rate of 1 or 3 squares, in any direction, by the use of cursor keys). Victory can be decided by the number of names of the centres captured, or the total number of revenue points built-up, or the destruction of the opponent's forces.

The program is a complex wargame that can last from a few hours to a few days depending on how involved you get with it, as it is highly addictive. Luckily, a save game facility is included. It is also easy to break in and list the program with LIST 2, this is endorsed by Red Shift as they welcome any ideas on im-provements to the program and will even supply a listing if you send an sae.

If you get tired of playing on one map there are three

- 1 Nukes phase where nukes can be be seen on the map and launched if required. (If this is done, the target square is destroyed and all 8 surrounding squares as well.)
- 2 Deployment phase where the player can build up armies or fleets on the squares he owns.
- 3 Movement phase where the player can move any army or fleet to occupy new territory (and so build up his total revenue points), or may attack another player's area. (Movement of each force is limited to a certain amount for each turn). If an attack is made, the Combat phase occurs where both players can choose a number (from 1 to 9) without letting each other see the value chosen. This then determines who wins the conflict (alternatively the computer can be left to make the decision).
- End Turn phase where a player may challenge the next to concede.



others to choose from, although every game will of course be different - unlike arcade games. Each map demands different tactics: the Caribbean needs warships and control of the ports, Great Britain relies more on the troop movements. Also, the Nukes option does not have to be used in a game.

If after many weeks of play you need other maps or you are getting too used to them, there are expansion tapes available. Volume 1 contains maps for USA, SE Asia, Africa, Arctic Circle, Star systems and Nether Earth. Volume 2 has historical scenarios such as the fall of Rome, Napoleon's campaigns, the Pacific War and 1984. Red Shift say that they will be altering the rules of play in these further expansions to add to the interest for seasoned players. Plus if you need any help there is a telephone number to ring for advice from Dr Strangelove!

Overall, at £9.95, this is an excellent program which will give you many hours of enjoyment especially as the game is constantly expanding and looking for ways in which to be improved. As such, it is highly recommended but it must be noted that some of the recent tapes will not load due to poor tape duplication processes. If you get one of these tapes (as I did) then just telephone Red Shift and they will very quickly replace the tape.

The Colden Apple Artic Computing Stuart Rogerson

The Golden Apple is the fifth of Artic Computing's adventure

49

games and the first to include colour and sound. The program begins with a colourful picture of the main locations of the adventure, a mansion house, a ship and a mountainous island.

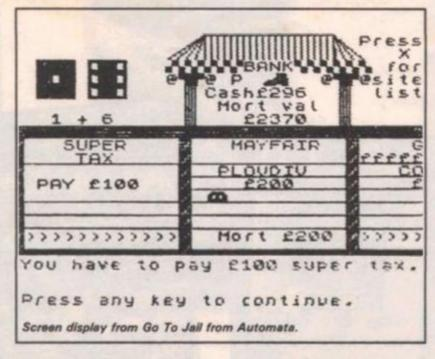
The plot is simple - you on quest to find The are Golden Apple and on the way you must find thirteen treasures and a safe place in which to deposit them. This is not the kind of adventure where you are killed in every second location and meet strange monsters round every corner. Rather, it is a test of skill, insight and ingenuity. You will find yourself seeking water to fill a watering can to water seeds or fishing for salmon (assuming you find the net) and be left puzzling over the unpleasant crocodile.

The program understands over one hundred and fifty words and although a fairly standard textual adventure, it contains three new features for Artic. By requesting instructions you are given a page of useful hints including some of the key words and advice on which abbreviated entries are acceptable. Requesting help produces the message "What and spoil your fun!" followed by Artic's address and the promise of a crib sheet if you really get stuck. Asking for your score not only produces an update on the treasure position but gives you a rating out of one hundred and tells you the number of turns you've had so far. The latter might seem a nice but irrelevant touch but it isn't as I soon discovered.

The whole point of adventure games is to explore new worlds and use your wits to survive, finding uses for the various objects you see lying around. This is a high quality adventure game which more than fulfills this aim. It is for the experienced adventurer only. If you are an adventure game enthusiast it is certainly one worth considering adding to your collection. It is for the 48K Spectrum at £6.95 and the ZX81 at £5.95. Like all Artic adventures so far, The Golden Apple is completely machine code and includes a save routine. Two hints: beware of sunset and don't be tempted by the nice soft bed!

Go To Jail Automata Philip Hickling

Go To Jail for the 48K Spectrum was originally marketed as "Automonopoli" but the



name was changed, if their advertisements are to be believed, for reasons of copyright. It is written largely in BASIC, with several machine code routines to scroll part of the screen one pixel at a time, create fancy border patterns and store and retrieve the screen from above RAMTOP so saving time building up the screen.

The program simulates the board game for between two and five players - one can be the computer if requested, thus one human can play the computer. against Whether the computer is an active player or not, it takes upon itself the role of banker, keeping account of all the player's money, property owned, and collection of fines and taxes etc. The game is authentic in virtually all details to the original, even down to the captions on the chance cards!

At any time during the normal course of play, the screen displays two and a bit squares of a monopoly board in a large format, scrolling them from right to left as the player advances. While at times this may be confusing, the sites are large and the text easy to read if the whole board was to be displayed the information would be compressed to an unreadable degree. On the sites are shown the name, owner, rent and mortgage value. Also shown during a player's turn is the bank, giving details of the player's cash and mortgage value. If during the course of play a player becomes bankrupt, his property is repossessed by the bank and is up for action, as happens when a player lands on property that is for sale and does not buy it. During these

auctions, the computer will make its own bids, according to how highly it rates the value of the property.

The computer plays a fairly skilful game, especially when it has only one opponent. If the player has very little cash on hand, it will take advantage of offering the site up for auction then making a bid just higher than the player can afford so buying half the board at ridiculous prices!

The game incorporates various facilities. Players can trade with each other bypassing the bank, houses and hotels can be bought at will and the game can be saved at any time - usually an essen-tial feature! There are very few unfavourable points in the program. It is possible in a couple of places to cheat but the computer does not use these and all that is needed to overcome them is a little self-discipline on the part of the player. The only major complaint I can make against the program is its limited use of sound.

These drawbacks, however, are easily countered by the excellence of the program in other areas. Overall, it is extremely good value for £6 and I can recommend it to both seasoned addicts and newcomers to the game alike.

Avenger Abacus Programs Mark Davies

Dear readers, if you have been looking for an excellent arcadetype scramble then buy Avenger from Abacus Programs. It's really the best scramble program I have seen available for the 16K ZX81.

The game loads every time

and once loaded, runs automatically displaying the instructions and which keys to use. Then, when you have pressed 'p' as you are told, the next screen of instructions are shown and the points awarded for each target. You then enter the skill level and set off on your intrepid mission.

You fly over mountainous terrain hurtling bombs or lasers at the ground. They are both accurate and the computer responds quickly to key depression (which is just as well!) Guided missiles are launched against you and are only destroyed by bombs whereas factories and missile pads can be flattened by both sorts of ammunition. Watch out! If you miss the guided missles they are sure to get you!

Your plane can be hit as many as five times before you are destroyed but a hit from a missile counts as two shots. You can also be killed by the atomic explosion resulting from the destruction of a power station. As if this isn't enough, interceptors will attack you from all directions and they are hard to destroy as you only have your lasers for defence and they are no match for their rockets. If you manage to score more than 5000 by the time your fifth plane is destroyed then you have beaten the planet at that level.

At the highest level, level 5, the game is very, very fast. Not only are there more guided missiles and interceptors to deal with but your laser is shortened, making it much harder to destroy the interceptors. In addition, there is a high score facility for every level and a hit/time ratio which tells you the average hits you have made in your allotted time.

Avenger, at £4.95 from Abacus Programs is great value for money and really releases the full potential of the 16K ZX81.

Manic Miner Bug Byte Bruce Boughton

This excellent title is a must for ALL arcade enthusiasts. At £5.95 it is well worth a couple of weeks pocket money.

While loading, we are met by a continous rotation of the words MANIC and MINER in large letters which alternate in colour. Once loaded we can hear a fascinating tune played on a piano keyboard with the

keys visibly being played.

On the inlay we are told that miner Willy (that's us) has found a long-lost mine and has to bring out all the treasure he discovers there. We have a choice of keys, but I found that Q ti go left, W to go right and space to jump (with A to pause) are the best keys for the job. We also have a choice of having the tune (Hall of the Mountain King) on or off while we play.

So, onto the game itself. On pressing 'enter', the first cave (called the Central Cavern) flashes up instantly. We are in the bottom left-hand corner and have to get all the keys that are placed in awkward positions around the rest of the screen. This is not as easy as it seems as there are nasties like poisonous pansy bushes all over the place which must be jumped over or otherwise avoided at all costs. A mad mining-robot must also be missed as an added peril. Conveyeor belts also must be negotiated as well as disintegrating floors. If these are not enough complications for you then I'll add that you have a limited air supply, which only takes about 21/2 minutes to run out.

If you safely get all the keys and manage to return to the lowest level, you can go through the flashing door into the next sheet. You get a bonus depending on how much air you have left, with the keys at 100 points each. If you get killed for the third time a boot comes down on the end of a very long leg and steps on you. What a good idea!

If you make it through the first cavern you have got another 19 more caves to go through before you reach home, each one progressively harder. Cave 2, the 'cold room', has penguins on ice skates after you, and rather than keys you have to get snowshoes. The third cave, the 'Menagerie', obviously got its name from the three emus which eagerly patrol the different levels. Deadly spiders appear for the first time on this sheet, making it even harder.

My favourite cave (also the furthest I can get) is 'Eugene's Lair', cavern number 5. In this we must obtain five bricks to get to the next cave. Eugene is a small round man with stubby legs and glasses and is clearly named after a certain well known programmer. He does his best to stop you getting all the bricks, as do the ferocous toilets, which are complete with flapping seats. This game is highly addictive as there is always the motivation to try and reach the next cavern. Each cave holds its own secret, which must be learned before any progress can be made.

Well done to Mathew Smith for writing an ingenious program with such super graphics, and thanks to Bug-Byte for issuing it. All in all, an excellent game for the 48K Spectrum.

Super C Complier Softek Mcoder 2 Compiler PSS David Harrison

Wouldn't it be lovely to write a program in "slowly but surely" Sinclair BASIC and, at the touch of a button, convert it into machine code to run at between 20 and 100 times the original speed? Well, that's what Softek and PSS claim in their adverts for these two compilers. But do they work?

Both compilers cost £9.95 but each has its own characteristics and idiosyncrasies. There are some things, however, that both compilers have in common. Both work with integer numbers only and can handle numbers from - 32768 to 32767, while Super C also handles numbers from 0 to 65536 on a simulated INPUT.

Most BASIC commands can be compiled, with a few exceptions. Neither complier can handle LOAD, SAVE, VERIFY or string arrays. However, MCoder 2 can handle strings (but not string splicing), where Super C can't. This is the big difference between the two utilities. The Super C manual does tell you how this can be done but it is fiddly, involving PEEK and POKE.

MCoder 2 can also handle numeric arrays (one dimensional), LEN, LPRINT and IN-PUT. Super C cannot cope with these but instead, can use STEP in FOR-NEXT loops and SCREEN\$ (with code), where MCoder 2 can't.

RND is special on each compiler, giving an integer number between 0 and 32767. This is fiddly to work into a BASIC program but, on MCoder 2, you can simulate this function with:

LET R = USR 59997

This is useful when testing your BASIC program before compilation. REM, on both compilers, is put to very good use. On Super C, you can use REM to enable the BREAK key to run machine code (which follows the REM in the line, in decimal), or to erase everything, including the Compiler, without pulling the plug. (Both compilers can survive NEW).

On MCoder 2, REM #n, gives a choice of the mode in which the compiled program will run: variables. It is also a little easier to use. However, since about June, Softek have been promising an enchancement package for Super C allowing for string arrays, string splicing and floating point. This will probably push up the price to around £15.00. Whether this will ever become available, we shall have to wait and see. At the moment, MCoder 2 still represents the best value for money.

Mode 0 Gives the fastest code disabling the BREAK key. Mode 1 Gives longer and slower code by enabling the BREAK key.

Mode 2 Gives code that runs at almost the same speed as BASIC, with TRACE on.

By default, Mode 1 is chosen.

Both compilers have good error messages, if a bit concise at times. Only MCoder 2 gives you the number of bytes which your code takes up, after compilation. It seems that the only way to save a compiled program is to save the whole of memory, machine code, compiler, work space, the lot. However, this is not difficult, and, with a microdrive, hardly time consuming.

One important point to note is that Super C allows only A to Z as variable names, giving only 26 available, without POKEing into memory. MCoder 2 on the other hand, happily accepts, 'LIVES' 'HS' and 'SCORE' without question. Both compilers are called with simple RAND USR commands.

Finally, to documentation, MCoder 2 was supplied by return of post in a cassette case with an inlay-card size, eight sides of "manual". This, however, tells you enough to make full use of the compiler, including a full description of all the commands available.

Super C took more than three weeks to arrive, and was sent in a large package, about the size of a video cassette box. Super C's manual can only be described as a work of art. Written by Tim Langdell, it gives a superb description of everything about the compiler including the commands, the error reports and just about everything else, finishing off with a plug for the rest of their programs.

If I had to choose between these two very powerful packages, I would prefer to use MCoder 2 from PSS, mainly because it can handle strings and can use more than 26 For further information on the cassettes reviewed in this article you can write to the following addresses:

Silversoft Ltd, London House, 271/273 King Street, London W6.

New Generation Software, Freepost, Oldham Common, Bristol BS15 6BR.

Red Shift, 12c Manor Road, London N16.

Artic Computing, Main Street, Brandesburton, Driffield YO25 8RG.

Automata UK Ltd, 65 Osborne Road, Portsmouth, Hampshire PO5 3LR.

Abacus Programs, 716 Llangyselach, Treboeth, Swansea SA5 9E1.


Bug Byte, Mulberry House, Canning Place, Liverpool L1 8JB.

Softek Software, 329 Croxted Road, London SE24.

PSS, 452 Stoney Stanton Road, Coventry CV6 5DG.

The authors of any of the reviews published within this section of the magazine will receive payment equal to the amount spent on the software reviewed unless another financial arrangement has already been settled on. All contributions should be typed, double spaced and accompanied by screen dumps where possible. Your reviews should be sent to the following address:

Readers' Reviews ZX Computing 1 Golden Square London W1R 3AB.



FLOPPY DISC SYSTEM FOR SPECTRUM

FDC-1 MK2

- Disc operating system in ROM
- * Password protected
- * Occupies only the top 1K RAM space
- * Duplicated Spectrum connector is provided
- ★ 100K storage for 40 tracks, single side disc drive
- Will support two 40, 80 tracks, single or double sided drives
- * BASIC programs can be merged


£85.00 ex VAT £1.00 P&P ex VAT

40 track, single side drive boxed with PSU (BBC compatible)

£185.00 ex VAT P&P £5.00 ex VAT

Further details available from:

Technology Research Ltd., 356 Westmount Road, London SE9 1NW Tel: 01-856 8408



EASY INTRODUCTIONS TO BUSINESS SOFTWARE

COMMODORE 64 48K SPECTRUM

"Easy to Use" Personal Computer News.

"At last viable business software for the Sinclair" ZX Computing.

"Very easy to use . . . very good." Soft.

 Sales Ledger
 Up to 1200 entries per month

 Purchase Ledger
 ...

 Stock Ledger
 ...

 Stock Control
 Unlimited entries

 Suitable for limited companies, partnerships, etc.

48K Spectrum £14.95 each.

Commodore 64 £24.95 (ring for availability)

Access/Barclaycard - Logic Sales 01-882 4942

Available at Spectrum, Selfridges and all good computer shops.

Cheques/P.O.'s to

Kemp Limited, 43 Muswell Hill, London N10 3PN Hotline 01-444 5499

Distributed by Microdealer U.K., P.C.S. Distribution, and T.W. Distributors Ltd. (Eire).

EDITOR'S PROJECT



Or how to make your computer earn its keep.



The DK'Tronics keyboard.

Being determined to improve the quality of our listing print, I bought a Shinwa CP80 Centronics printer to do just that. Now armed with the ability to produce typewritten text easily, I wondered about using it and a computer as a word processor. At first I thought "get a **C", but then I started wondering whether the Spectrum could cope with the job.

My next step was to scan the magazines and write to the companies who were producing suitable goods — this is the outcome of the somewhat ambitious project.

The hardware

The keyboard

having problems -

With the printer, bought due to availability rather than choice, I The DK'Tronics keyboard is a sturdy, solid-looking, black

was limited to using a Cen-

tronics interface and Tasman.

Kempston sent a suitable inter-

face for me to try and I receiv-

ed a tape and letter from

Microdot Software saying that

Cobra Technology had sent a

interface. Unfortunately the in-

terface and Hi-res graphics

pack for the ZX81 and finally, DK'Tronics supplied a keyboard. Fuller also offered

one but at the time they were

keyboard finally appeared at the December ZX Microfair.

their

Memotech supplied an in-

terface never arrived.

ABS case with a set of grey alphanumeric keys on the left and a 3x4 red numeric keypad set on the right. The Spectrum is removed from its case by unscrewing the case halves, gently pulling out the two keyboard connecting ribbon cables and unscrewing the two small circuit board screws. The reverse process is then undertaken with the DK'Tronics keyboard. Precise instructions are supplied so any incompetent can do it - even I managed!

The keys have a pleasant feel to them, the spring pressure was just about right to allow for my fumbling efforts, and generally the legends, supplied on transparent stick-on lables, are easy to read. Some of the smaller red characters - \$%& - may give rise to eyestrain.

My main problem came from the design of the back of the case. The sides slope out slightly but the back slopes out a lot making it difficult, sometimes nigh impossible, to connect units to the user port. I had to take saw to case to remove several cms from between the port and the save/load sockets. Even so, some units that had ridges which normally fit over the top of the Spectrum would not fit without major surgery. The only way to use items such as the Microdrive or the Prism VTX modem which normally fit beneath the Spectrum, was to buy a ribbon cable extension.


Irritating though these problems are, the keyboard is still worth having for general use and is invaluable for any serious typing on the computer.

Interfaces

It would probably have been much better if I had asked Peter Shaw to take them apart and given us his expert opinion. However, here is the opinion of a electronically ignorant user!

Both the Tasman and the Kempston interfaces for the Spectrum are well boxed in tidy-looking, robust, black cases with firmly fitting edge connectors. Both are also "dead enders" as neither have sockets at the back for further units to be plugged in. If you use several such units then constant changing is called for with the eventual loosening of the connectors. The Kempston unit is slightly longer than the Tasman and has a slight ridge at the top which normally fits over the top of the Spectrum case

Both units performed perfectly when LLISTing, LPRINTing and making screen



The Tasman interface.

EDITOR'S PROJECT

text copies. The Tasman offered options to print alternative characters for UDGs and the block character set usually it prints the "natural" letter (ABC...etc) for the UDGs and sets the graphics to printer codes. If your printer has a graphic set then it is possible to alter these codes so that it will print the graphics.

The Kempston interface simply substitutes spaces where it encounters UDGs or graphics codes. This was a problem but I wrote a simple routine to replace UDGs with ABC... in the listing before printing. I include this as Fig 1.

Making screen dumps is a feature of the Sinclair printer which is very useful: however, I could not get the Tasman to produce one at all. I tried both BASIC and various of the m/c routines supplied but to no avail although I'm assured that they work with Epsoms, Seikoshas, Star and Tandy printers.

The documentation for the Tasman was superb and very easy to use, but when sending control codes to the printer to print different line lengths for instance — you have to send an extra code CHR\$ 27 before each non-standard ASCII code.

Although the Kempston instructions are less professional in appearance, they are, nevertheless, clear and easy to use. The user has to make any adjustments via BASIC POKES and not through program control as with the Tasman, and printer control codes are sent by the more usual system of CHR\$ (27) — the brackets indicating a control code. Then came the test. I loaded the Epson screen dump code which Kempston said would work with the Shinwa, typed the RANDOMISE USR number and hey prestol One hi-res screen dump.

There is very little to choose between the two interfaces; the Kempston seems to have a little more support from other software houses, but the reason that I'm using it is purely because of the screen dump facility. To produce listings for ZX Computing I'm using the Tasman interface, mainly because it fits better with the keyboard.

The Memotech Centronics interface for the ZX81 is one of their series of interconnecting units that are as wide as the ZX and comes cased in an attractive black metal box. This is supplied with an instruction booklet which I found needed careful study. Although straightforward in printing letters, there are a few awkward actions needed when sending control codes. So far I have not been able to manage to LLIST the graphic characters, but Memotech also kindly sent their Hi-res Graphics unit from which it is possible to COPY a screen. The problem now is how to send the program list to the Hires screen and then COPY it.

Owing to the fact that there is no related software to adjust, this is not easy. If any readers have solved the problem I'd love to hear from them! Meanwhile, I will continue to print the ZX81 listings in the complex but, I hope, easily read format found herein.

Fig. 1 Machine code routine to search and replace all UDGs with the letters A to U.
10 CLEAR USR "a"-61: LET a=USR
a-60: PRINT *Code located at
address "ja''"Use by RANDOMIZE
USR ";a
20 FOR i=a TO a+55: READ a\$: P
OKE i, ((CODE a\$(1)-43-(7 AND a\$(
1)>"@")))#16+(CODE a\$(2)-48-(7 A
ND a\$(2)>"@")): NEXT i
100 DATA "ED", "4B", "4B", "5C", "2
A", "53", "5C", "18", "17", "7E", "FE"
, "OE", "28", "10", "FE", "OD", "28","
OD", "FE", "22", "28", "OF", "23", "A7
","ED","42","DO";"09","18","EB"
110 DATA "23", "23", "23", "23", "23", "2
3", "18", "F1", "23", "7E", "FE", "22"
,"28","EB","D6","90","38","F6","
D6", "15", "30", "F2", "C6", "56", "77
","18","ED"



Fig.2 One hi-res screen dump produced using the Kempston interface (courtesy of Ultimate).

The software

Now that I had the computer housed with a high quality keyboard and on speaking terms with the printer, I turned my attention to finding some form of Wordprocessor. I am a single finger typist at best, and find that my paper usually has more tippex on it than ink but to get someone else to type up my work is a costly process.

I have tentatively used one of the "B" Wordprocessors and so realised that this would be the answer, but would a suitable professional machine be available for the Spectrum?

Two companies sent samples of their products; Tasman and Microl, both for the 48K Spectrum, but before looking at them let me explain briefly what a wordprocessor (wp) should do, and what I wanted it to do. Skip this next section if you already knowl

Wordprocessing

A wp effectively turns your computer into a typewriter and displays text on the screen. This can then be altered, modified, adjusted, corrected, added to or removed before being sent to a printer.

Text can be formatted or laid out on screen by use of various commands "embedded" in the lines and can be Loaded/Saved or Merged. A range of text-handling commands are usually provided to move blocks of text and a system of sending codes to operate the printer is desirable. This is an outline of the basic requirements, if you are looking for a professional, specialist wp then many other facilities will be required, consult an expert!

1 The Microl: Supplied in a presentation-type box with a well produced booklet, the Microl wp follows the standard system of embedding formatting controls within the text.

There is room for 30,000 characters, approximately 4000 words, which is roughly equal to ten A4 pages. This is made up of 950 lines of 32 characters and is a lot of text. This article, for instance is 400 lines long.

The booklet is quite a good manual although it depends on your attitude to learning. If you like things spelt out in simple words, phrases like "feel free to experiment" will fill you with terror! All the available commands are explained briefly but adequately, there are 21 file handling commands and 12 embedded formatting commands. Saving, loading and merging facilities are provided.

One of the most useful features of a wp is Word Wrap - a system where a word which would be split by the end if a line is transferred complete to the next line. This facility is included in the Microl program. Using this program was fairly easy. I had to work with the manual in easy reach, but I soon found myself remembering the most frequently used commands. Text is displayed in the usual 32 chr/line form and can be sent to the Sinclair printer or to a printer with a greater number of characters to a line.

A fair amount of time is spent in the manual in formatting using the ZX printer and only 14 lines on using a bigger beast. I think this is a little unwise as I would imagine that anyone likely to invest in a wp would probably intend using a quality printer. There is also a lack of facilities to output printer control codes, and to use anything other than the ZX printer you have to modify the BASIC program yourself. This could and should have been done as part of the program run.

I found editing to be a bit

fiddly and the system of entering lines separately to the main text display (just as you enter new lines in a BASIC program) difficult to get used to.

As a general comment, this is a good wp but is probably most suited to the home user with a ZX printer who wishes to produce well set out text. Ideal for writing your Christmas thank you letters!

2 The Tasword Two: This is the most professional, user friendly business-type program for the home micro that I've ever seen. Everything from the manual (written using Tasword) to the on screen presentation is designed to enable the user to feel relaxed and confident when using the program.

On loading, the program is "write" mode and displays an empty screen except for the cursor in the top right corner and a status line at the bottom of the screen. This status line shows a constantly updated line and column cursor position and the state of the justify, word wrap and insert modes.

The text is displayed as written and this is cleverly produced with 64 characters to a line. An option is available to display at the normal 32 characters if you find the letters too cramped. I soon became used to the 64 format and I have never needed to use this option.

The booklet is very well written and takes the user through each command step by step, and if that's not enough, there is a tutor program supplied on the tape to give you practical examples and experience. Should you get stuck, two "help" pages can be accessed during the programs operation which lists all 42 commands and the 8 printer control codes. A further page can be called which is a menu for Print/Save/Load/ Merge/Define your own printer codes/Return to file or BASIC options.

This program was written with the professional printer in mind but also will print on the ZX printer at 64 characters per line which is readable but not very satisfactory. Comprehensive instructions are given to allow you to use the program with a variety of different printers and interfaces.

There is not enough room to list all the functions which this program provides - suffice to say that everything I needed was provided as well as many options which I haven't got a use for as yet.

To sum up, this is the one for me and in fact, the whole of the magazine was written with the aid of Tasword Twol I think that this program will provide word processing for anyone who needs this facility (bar specialist applicaions) and, taking into account the cost of a keyboard and interface, still works out cheaper than its nearest rival.

Tasman software also supply a program which will convert your normal Spectrum display to the 64 character one used in the word processing package.

Conclusion

Well, apart from producing the ZX81 graphic set, I think that I have achieved all that I set out to do. I'll work on the latter and perhaps investigate the possibility of using the Spectrum to store records of our contributors and the software file lists that we sometimes publish. I've already had a quick look at Sinclair's VU FILE, if only I could get it to print on the Shinwa at 80 cp - I'll let you know...

Further information on the items mentioned above can be obtained from the following addresses:

Keyboard:

DK'Tronics Ltd, Unit 6, Shire Hill Industrial Estate, Saffron Walden, Essex CB11 3AQ price £45.00. Interfaces:

Kempston Micro Electronics Ltd, Unit 30, Singer Way, Woburn Road Industrial Estate, Bedford MK42 7AF price £45.00.


Tasman Software, Dept ZXC, 17 Hartley Crescent, Leeds LS6 2LL price £45.00. Memotech Ltd, Station Lane,

Witney, Oxon OX8 6BX (ZX 81 Centronics Interface and Hi-res unit) price £24.95 and £29.95.

Word processors:

Microl, 1 Milton Road, Cambridge CB4 1UY price £9.95.

Tasman Software, Dept ZXC, 17 Hartley Crescent, Leeds LS6 2LL price £13.90.



In this game you play the part of the harrassed caretaker of a rather badly situated block of flats. Your job is to ensure that every window gets cleaned when dirty and repaired when cracked, using the buckets of water and spare panes of glass that are stored around the building. The difficulties, however, are that you cannot carry both water and glass at the same time, and that the windows keep getting dirtied again (pollution and pigeons!) and cracked again (aircraft vibrations and vandals). If you manage to get the whole lot perfect (and don't fall off too many times in the process) you can go on to harder levels of the game, the object being to reach as high a level as possible.

How to play

Use keys Z and C to move left/right, keys N and J to move up down. You must travel along the ladders and walkways marked by inverse 'equals' signs, if you try to do otherwise you will fall off and lose a life. To pick up water move towards a 'w', or for glass go towards a 'stroke', the man will then flash with whatever has been picked up. When you are 'empty' the man flashes white. Each 'w' you pick up lets you clean four windows, and similarly each pane of glass lets you fix four windows. You can pick up as many as you like at one time but you cannot carry glass and water together (too dangerous!) so if you already have water and then go to pick up glass you will lose whatever water you had left, and vice versa. Tactics are clearly needed to make the most of what there is.

To clean or repair a window just move towards it from either side or from underneath, using the same movement keys as usual. Whenever you manage to get all the windows clean together you are moved on to harder levels of the game, where the ladder-pattern is more awkward and there is less water available.

Program operation

Lines 20-70 are the man-move subroutine. Since this is by far the most frequently used part of the program, it has been placed right at the beginning of the listing, and the variables used in it are defined before any others when the program is first run, this making all access times as short as possible. These considerations together with poking onto the screen rather than 'PRINT AT' make for a fast game compared to many ZX81/ BASIC written programs.

Line 40 checks for move/can't move/fall off/pick up water/glass/clean window/repair window. It does this by looking at the next space to be moved to and if this is not a 'ladder' (character 148) then the program is diverted to lines 300-580 where, depending on what character is found, different actions are taken. Eventually a return command is hit which completes the original GOSUB to the man-move subroutine. The man's previous known screen position is still held unchanged in the variable PP so that normal movement can resume next time around.

Lines 100 and 110 form a loop which constantly calls the man-move subroutine, but the loop is occasionally broken out of to allow the next set of lines to operate as follows: lines 200-290 cause windows to be cracked or dirtied again during the game. So as not to slow down movement during this operation, the man-move subroutine is also called in between lines.

Line 310 uses Boolean algebra to replace a long mess of IF-THEN-GOTO comparison lines. Assume for example, that line 310 has found a 'dirty window' (grey character, code 8) and that the man has 'water' (w>0) then line 500 is selected. This reduces water points by one, then in line 540 the grey is POKEd with a space character to 'clean' it. Line 550 then looks to see if the next space is also a grey, if so POKEing it, if not POKEing the space before it. This is so that any window can be wiped from either side or even underneath and still give the same result. A similar procedure is followed for repairing cracked windows.

Lines 600-690 initialise variables. Lines 700-892 form subroutine to draw the a screen, also used to redraw it full of broken windows at each new level of the game. Line 705 starts the ZX81s random number sequence off at a fixed place for each level of the game. Each screen therefore follows a different pattern of window cracking, but it is always the same for a given level. This is done so that players can eventually learn what to expect and develop tactics.

Line 830 causes the ladder pattern to vary between levels. Lines 900-990. The 'fall off' routine. This replaces characters behind the man as he falls. There's been Zip, Zap and Pac-man, now here's Flatman, a race against grime by J Dave Rogers of Liverpool!

III in.

ZX81 CAME

S

х

Modifications

Onscreen instructions have been omitted to keep program length down, but readers may like to add their lines at the end of the program to do this. A few sarcastic comments might also be added at the end, depending what level the player managed to reach.

If you find the game too dif-

ficult then change line 800 to print 32 graphic 'equals' instead of blacks, thereby giving the man extra access all along the bottom. If the game seems too easy however, try *slightly* decreasing the value of 0.94 in line 110 as this determines how often windows are likely to be re-cracked during play.

Variables

- PP Present position of man.
 - Next intended screen position.
 - Marks the start of the screen in the display file.
- K Character of man. Y Character of nexts

Character of next space if user tries to move off a ladder. This is used to decide whether man picks up water, picks up glass, cleans window, repairs window or just falls off.

W Water points. GL Glass points.

- PW Perfect windows (0 to 30).
- E,F,H Used to generate random cracking/dirtying of windows.
- LE Level of game.
- N FOR-NEXT loops.
- P\$ Printing string, used to print horizontal walkways.
- LIFE,L\$ Number of lives left; on screen indication of this. JD At the end of line 990 is just an undefined variable
 - to stop the program at the end of the game.

A note or two

Graphics 'equals' are important characters in this program, but these can often look like inverse spaces when printed on paper, so please note the following very carefully when typing-in:

Line 730	: 14 graphic shift F; 3 spaces, 3 graphic shift F.
Line 740	: 3 graphic spaces, eight various characters, 5
	graphics spaces, 2 spaces, 3 graphic 'equals'.
Line 760	: Graphic shift 'S' is used.
Lines 760,	770 and 780 must have graphic 'equals' at positions
	4,7,10,13,19 and 21.
Line 810	: 6 graphic 'equals'.
Line 830	: 2 graphic spaces, 3 graphic 'equals'.
Line 880	W, graphic 'equals', W.

Since the program contains 'pokes' it is liable to crash if typed in wrongly, so it is a good idea at first to omit the self-start line 1050 and 'save' a few copies of the progrom onto a cassette *before* it is ever run.

Warning

This listing was not printed on a Sinclair printer and graphic characters have been replaced by a simple code. This consists of a number (no number means only one character) which is the number of characters needed, followed by "g" to indicate graphics mode, and finally a letter or number which is the key of the character. The code ''is'' means inverse space, ie ''""''.

These codes are combined with a "+" as a separator, so the code "2is+2ga" means two inverse spaces and two characters obtained by graphics mode shift/key A. Lower case messages are to be typed in inverse mode.

I hope you will find this easy to enter, I know it is less than simple, but I think that you will agree with me that it makes the rest of the program easier to read...

1 REM J.DAVE.ROGERS,WALTON,83 5 GOTO 600 10 REM main loops' 20 POKE PP,148 30 LET S=PP+(INKEY\$="C")-(INKE Y\$="Z")+(33 AND INKEY\$="N")-(33 AND INKEY\$="J") 40 IF PEEK S()148 THEN GOTO 30 0

```
50 LET PP=S
```

ZX81 GAME

60 POKE S.K 70 RETURN 100 GOSUB 20 110 IF RND(.94 THEN GOTO 100 200 LET E=5+INT (RND*6)*3 210 GOSUB 20 220 LET F=7+INT (RND*5)*3 230 GOSUE 20 240 IF RND>.8 THEN LET H=8+(53 AND H=8) 250 GOSUB 20 260 IF PEEK (X+E*33+F+1)=90 THE N LET PW=PW-1 270 GOSUB 20 280 PRINT AT E, F; CHR\$ H+CHR\$ H 290 GOTO 100 299 REM subroutines' 300 LET Y=PEEK S 310 GOTO 320+(80 AND Y=60)+(110 AND Y=24) + (180 AND Y=8 AND W>0) + (200 AND Y=61 AND GL)0) 320 IF Y=0 DR Y=128 AND S-X(660 THEN GOSUB 900 **330 RETURN** 400 LET W=W+4 410 LET GL=0 420 GOTO 450 430 LET GL=GL+4 440 LET W=0 450 POKE 5,90 460 LET K=Y 470 RETURN 500 LET W=W-1 510 GOTO 530 520 LET GL=GL-1 530 IF W=0 AND GL=0 THEN LET K= 0 540 POKE 5.90 550 POKE (S+1-(2 AND PEEK (S-1) =Y)),90 560 LET PW=PW+1 570 IF PW=30 THEN GOSUP 700 580 RETURN '599 REM initialise 600 LET X=PEEK 16396+256*PEEK 1 6397 610 LET S=X+498 620 LET PP=S 630 LET K=23 640 LET Y=1 650 LET W=0 660 LET GL=0 670 LET H=8 680 LET LE=0 681 POKE 16418,0 682 LET 9\$="329h" 683 LET LIFE=4 684 LET L\$=" *** 685 GOSUB 700

690 GOTO 100 699 REM set up next screen 700 LET LE=LE+1 705 RAND LE*333 710 LET PW=0 720 PRINT AT 1.8; "1296" 730 PRINT TAP 7; "14gf+3S+3gf" 740 PRINT TAB 6; "315+91+/+15+91 +W+is+g1+/+5is+2S+3g1" 750 FOR N=1 TO 6 760 PRINT TAB 6; "is+29s+91+29s+ g1+2gs+g1+2gs+g1+2gs+is+2S+g1+/+ 91+W" 770 PRINT TAB 6; "is+XX+g1+XX+g1 +XX+g1+XX+g1+XX+is+1S+W+g1+gq+g1 +99" 780 PRINT TAB 6; "Jis+gl+Jis+gl+ 2is+g1+2is+g1+3is+1S+gw+g1+/+g1" 790 NEXT N 800 PRINT AT 21,0; "32is"+G\$+G\$ 810 LET P\$="6g1" 820 PRINT AT 6,13; P\$; AT 9,7; P\$; AT 18,15; P\$; AT 12,15; P\$+P\$(TO 4);AT 15,3;P\$+P\$ 830 IF LECT THEN PRINT AT 21-LE *3.10;P\$+"2is+391"+P\$ 840 FOR N=0 TO 20 250 PRINT AT 0,N;" W W" 860 PRINT AT 5+INT (RND*6) *3,7+ INT (RND*5) *3: CHR\$ 8+CHR\$ 8 970 PRINT AT 0,N; " M M" 880 IF N)14+LE THEN PRINT AT N, 2; "W+g1+W" 890 NEXT N 891 PRINT AT 0,0; "level 11fa"; AT 2, 1; LE 892 GOTO 970 899 PFM fall off routine 900 POKE S.Y 910 LET S=S+33 920 LET Y=PEEK S 930 POKE 5,23 940 IF S-X(725 THEN GOTO 900 950 LET PP=X+499 960 LET LIFE=LIFE-1 970 PRINT AT 2,28;L\$(TO LIFE)+ 980 IF LIFE>0 THEN RETURN 990 PRINT AT 0,9; "GAME OVER"; JD 1000 SAVE "FLATMAN" 1010 PRINT AT 3,7; "flatman LOADE D",,, "STOP THE TAPE THEN PRESS A NY KEY",, "MOVEMENT KEYS ARE Z,C, N AND J." 1020 PRINT AT 3,7;" . 1030 IF INKEY\$="" THEN GOTO 1010 1040 CLS 1050 RUN

AMOEBA SOFTWARE

54 WALDEN AVENUE, CHISLEHURST, KENT Telephone: 01-857 8999

LAZE BLAZE

+91

15.4

91

91

14

1."

8

6 :

4

E

Superb machine code action. Pit your beam against the 2 beams of the computer. Race your opponent for the random fuel dumps. For the very strong of heart, battle to the death in the maze. 9 speed levels. Over 500 Options in this fast moving arena.

48K Spectrum.

£5.95



TANK TRAX

A TWO player game to stretch your skill. Destroy your opponents tank before he obliterates yours. Choose the battlefield, fire over the mountains or select foothills and have an eyeball to eyeball confrontation. Sounds easy, but don't forget as in all real situations weather plays an enormous part in success or failure. This game is no exception. The wind must be allowed for if you have no desire to blow yourself up.

Uses all the 48K memory of the Spectrum. £5.95



abbubaard The Complete Printed Circuit Workshop Easy Add-ons for ZX Spectrum & ACE 17 exciting electronic projects to build and run you **Q LIGHT PEN** *@ WEATHER STATION* PICTURE DIGITISER + OTHER EXCITING 8 KEY PAD **INTERESTING PROJECTS** MODEL CONTROLLER A newly released book by well known author Owen Bishop, published by Bernard Babani, describes in detail 17 projects to build (using low cost materials) to bring your micro into the real world. The most complex component (the DECODER) is supplied in kit form ready to assert ble with all components and plated through PCB Order ref HB/2000 "EASY ADD DNS" BOOK + DECODER KIT £24.00

 Order ref HB 2000 "EASY ADD-ONS" BOOK + DECODER KIT
 E24.00

 Order ref HB 2001 "EASY ADD-ONS" BOOK ONLY
 €3.00

 Order ref HB 2002 DECODER KIT ONLY
 €3.00

 Order ref HB 2003 DECODER FLT ONLY
 €3.00

 Please state computer when proteing
 €3.00

Micro Interface Kit

Professionalise your add on projects. Kit comes complete with attractive black ram pack style case, pre-etched & drilled double sided PCB, 28 way 0.1 pitch connector, 9 way D output plug & extender card. Suits Spectrum, ZX81, etc. Order ref. HB/2090 £9.50

ZX81 Hi Resolution Graphics Kit

Improves screen resolution to 256x176 pixels enabling superior graphics to be easily programmed. Plugs directly into ZX81 ROM socket & is complete with extensive software tape. Order ref. HB/2070 £22.00


ZX/Spectrum Intelligent Joystick I/F

Treble your game scores overnight! Suitable for Atari type joysticks. The kit provides an interface to enable ALL games programs to be played with joystick control. Tell it once & the keys for that game are remembered forever.

Spectrum Kit & Joystick HB/2061 £27.31 less joystick £20.80 ZX81 Kit & Joystick HB/2060 £27.31 less joystick £20.80

Computer Cables & Connectors

We now offer an extensive range of computer cables & connectors including a Spectrum user port extender cable. Send for new cable & connector price list.



ZX COMPUTING APRIL/MAY 1984

A multi-purpose file handling program from Nigel Salt in Kent.

Keeping records can be a laborious job — bits of paper alterations, amendments etc etc. But now in this comprehensive and versatile program you have all the facilities that most filing applications will require.

Datafile impressed us in both operation and in programming techniques, it is liberally REMmed so that the operation of each section is explained and has been well documented by Nigel for the operator to use.

Whatever your interest, job, or need, Datafile will be of use. Type it in and then read the following instructions on using it.

Datafile is a utility program which sets up a file in A\$ in accordance with parameters supplied by the user. The only limit to the number of records held is the size of the memory of your Spectrum. A 16K machine can only manage 28 records 100 characters long but fields within each record can be any length and each field can be given a name up to 6 characters long.

Toolkit is a set of subroutines designed to enable you to use files generated by Datafile in your own programs. The sample application program Letters (on side 2 of your cassette) gives an example of one such application.

The uses of these routines is manifold. You might use them to set up a directory of your records and tapes or books. You could equally use Datafile to keep track of all your business clients. The example which follows guides you through every stage of datafile and explains the use of Toolkit routines.

Using the program

On using the LOAD "" command and playing side 1 of your tape you will be greeted with the main menu. Before you can use a file it must be defined in the following ways:

 Select option from the menu. The program first asks you to name your file. You can call it anything you like but for this example enter CLIENT.

2. Number of records. Once you have named your file the program asks you how many records will be on this file. It is always a good idea to specify more than you think will be reguired to allow for future growth.

For this example enter 10. This will mean that only 9 clients can appear on the file because Datafile uses the first record to store information about the file size and structure. 3. Record size. Each record can be any size you wish. Obviously it must be equal to or greater than the maximum number of characters of data that you wish to store on each

record. For the example enter 120. 4. Number of fields. What you enter here requires some thought. It is necessary to define one field for every item of data which you want to hold on each client. The difficult part may be deciding what constitutes an "item of data".

Say you wanted to store the address of each client. You could specify just one field called say, ADDRESS. This would not be very useful because then you would be unable to access individual lines of the address. A better solution would be to define one field for each line of the address and call them something like ADLIN1, ADLIN2 etc to refer to address line 1 and so on. For this example enter 10.

5. Field definition. If you have followed the example instructions then the program will now tell you that the CLIENT file has 10 records of 120 characters each.



The program will then ask for a name and size for each field in turn. You can call the fields anything you like but any name more than 6 characters long will cut short automatically. I recommend that you give meaningful names to your fields to make future use of your files easier. There is no restriction on the length which you specify for each field providing that the sum of the field lengths is less than the record length which you entered at 3 (record size) above. For the example I suggest that you enter the following field names and lengths:

Name of field Length of field

INITS	6
NAME	15
ADLIN1	20
ADLIN2	15
ADLIN3	15
ADLIN4	10
PHONE	15
ACCNO	6
INVDAT	8
INVNO	6
	116

The total length of these fields is 116 characters which is less than the 120 character size which we entered at 3 above. When you have entered the data above you will have defined all of the 10 fields which you specified for each client record at 4 above. You will now be returned to the main menu.

Entering data

First select option 2 from the menu. If you have been following the example then you will be asked for the value of INITS in this record. For reasons which will become plain when you use LETTERS, enter your own initials separated by full stops. Your entry will now be displayed next to the field name. If you have made a mistake don't worry, you will be given an opportunity to put it right when you have entered all the data for this record. Continue to enter your details as prompted. If you just press "ENTER" when asked for a value then that field will not be left empty. Clearly you will not have an account number and you will not have invoices outstanding yourself. Thus for these fields leave a blank. If you later sort the file by invoice date for instance then records with no invoice data will be put at the front of the file.

Having entered your own details you will be asked whether you wish to alter anything. If you enter then you will be prompted to enter a new value for each field in turn. If you just press "ENTER" when prompted then the value for that field will ba left unchanged. When you are happy with the record content, press "ENTER" when asked if you want to alter anything and you will be asked whether you wish to enter any more records. If you enter "Y" then the process above will begin again. If you just press "ENTER" then you will be returned to the main menu.

When you enter dates I suggest that you use the American format: YY/MM/DD rather than the British format: DD/MM/YY. If you do this then you will be able to sort your records by date using the sort routine in Datafile. You might wish to sort clients into Date of Birth order for example.

Sorting files

Select option "3" from the main menu. Assuming that you have more than one record on your file you can now sort them alphabetically or numerically.

The sort routine will first ask you for the name of the files by which you want to sort your records. For example, if you want to sort your file so that the records appear in alphabetical order of names then you might enter NAME.

If the field name that you have entered was a valid one then the message "SORTING" will appear on your screen. When sorting is complete you will be returned to the main menu. If you have entered the name of a field which does not exist then you will be asked to enter another. If you have forgotten the names you assigned to the fields of your record don't panic. Just press "ENTER" and you will be returned to the main menu. You can now select option "8" which will tell you the names that you gave (see print file detail).

Amending/deleting records

Select option "4" from the menu. You will be asked for the name of a field. Say you know that the record which you wish to amend is that of Mr West. This means that the name WEST will be in the NAME field of that record. You should thus enter NAME when asked for a field and WEST when asked for a value for that field.

If you enter a field name which you have not defined then you will be asked to try another. Just pressing "ENTER" at this point will return you to the menu. If the value of the field does not exist on the file then a message will be displayed to this effect. For example, if you had not entered a record for Mr West when entering data.

Once the record that you require has been found you will be given the opportunity to alter each field in turn. If you do not wish to amend a particular field then just press "ENTER" when prompted for a new value.

To delete a record select option "5" from the menu. As when amending records, you will be asked for the information that the program requires to find the record that you wish to delete. When the record has been found it will be removed from the file and you will be returned to the main menu.

Saving and loading

Once you have got some data on your file you may want to save the file to tape. To do this select option "6" from the menu. The file will now be saved under the name by which it was defined above. If you followed the example your file will be saved as "CLIENT" DATA A\$ ().

When the file has been saved you will be prompted to rewind the tape and prepare for verification. You will be returned to the main menu when verification is completed. If verification fails, use "GO TO 1" to return to the menu and then try again.

If you wish to update files which you have already saved to tape then select option "7" from the menu. You will be asked for the name of the file. If you have forgotten it then just press "ENTER". The program will then load the first file that it comes to on tape.

When the program has loaded your file it will decode the first record to determine the format of your file and the names which you gave to its field. It will then return to the menu. You can find out the names of the fields etc by selecting option "8".

Print file detail

Select option "8" from the menu. The program will then print the names of each of the fields in the file and tell you the position that they occupy in each record.

For example if field INITS starts at 1 and ends at 6 then this tells you that INITS occupies the first 6 characters of each record, ie for record 2 inits would be A\$, (2, 1 TO 6).

To print the whole file select option "9" from the menu. Each record on the file will be displayed in turn.

Warning!

If you BREAK out of the program for any reason use "GO TO 1" to return to the menu. Do not use "RUN" since this will result in the loss of any data held on the current file.

A list of the variables used by Datafile is given in REM statements at the start of the program. You *must not* use these variables in your own programs when you use Toolkit to manipulate data held on files created by Datafile.

Using Toolkit

Each of the routines in TOOLKIT is designed to make using Datafile files in your program easy. Each routine is fully documented in REM statements.

1. Get field value. Each record in a Datafile file is stored as an element of the array A\$. For example, the first record in the file will be A\$(2). You will remember from the field definition stage that each field within a record also has a number and a name. The field number enables Toolkit to find out the position of a field in each record. It might, for instance, be A\$(2,1 TO 6) as for INITS in the example. This routine when supplied with a record number in RN and a field number in FN will fetch the value of that field in record number RN. The value is returned in Q\$ and trailing spaces are automatically removed.

2. Decoding dates. I have already explained the usefulness of storing dates in the American format. This routine will translate a date supplied in Q\$ from the American form to the British form.

3. Removing spaces. If you have given a field in a record a value with less characters than the field length then the field will contain spaces after your value. This routine removes the unwanted spaces from a field value supplied in Q\$ and returns the trimmed value in Q\$.

4. Read header. I explained above that the first record on a Datafile file contains information required by Toolkit to use the data in your file. When you use the LOAD routine this routine is automatically called to find out the format of your file.

5. Loading files. This routine will load a Datafile file and call the header reading routine. The name of the file should be in Ω \$ on entry to the routine. If you don't know the name than let Ω \$ = """.

6. Find field number. The name of the field required should be in Q\$ on entry to the routine. The routine will then find out the number of that field and return the result in FN. The value of FN allows you to get the start and end positions of that field from the numeric array F() which will have been filled by the header read routine. F (FN,1) holds the start position and F(FN,2) the end position. Thus, field 1 of record 1 extends from A\$ (1,F(1,1) to A\$(1,F(1,2)).

7. Finding a record number. This routine returns in RN the number of the record which has a value equal to that of Q\$ in the field designated by FN. You should define Q\$ and FN

before entry to the routine. The record number is returned by the routine in RN.

Letters: a sample application

If you followed the example that I have given you will now have a file called CLIENT. LET-TERS will input this file from

Listing 1: Datafile

tape and then write a letter to each client reminding them of the account that they have outstanding. Now you know why your own details should be entered first!

The listing of LETTERS should help you to develop your own applications. I hope that Datafile meets all your requirements.

GO SUB 3000

GO SUB 3100

4 REM ********************** 4 DATAFILE × *VARIABLES: -*N#=NAME OF FILE -* *A\$(1)=DUMMY RECORD # #NR=NUMBER OF RECS -4 *SR=RECORD SIZE × *NF=NUMBER OF FIELDS* *F\$(I)=NAME OF FIELD* *F(I,1)=START FIELD * *F(1,2)=END FIELD * #NRU=NO. RECS USED - 4 5 REM *FN=NO. OF FIELD - 24 ¥ FOUND BY SEARCH × ROUTINE × ¥ **#RN=ND. OF RECORD** ¥ FOUND BY SEARCH # ¥ ROUTINE * ********* 98 CLS 100 REM ***************** ¥ SETS CAPS LOCK × ******* 101 IF INT (PEEK 23658/8)=2* INT (INT (PEEK 23658/8)/2) THE POKE 23658, PEEK 23658+8 110 CLS : PRINT AT 0,8; INVERS E 1: "DATAFILE MENU" 120 PRINT '"(1) DEFINE FILE"''" (2) ENTER DATA"''"(3) SORT FILE" ''* (4) ALTER RECORD "''" (5) DELET E RECORD "'' " (6) SAVE FILE "; 121 PRINT ''" (7) LOAD FILE"''" (B) PRINT FILE DETAIL "''" (9) PRIN T WHOLE FILE *''* (0) EXIT FROM PR DGRAM* 130 PRINT AT 21,0; INVERSE 1;" ENTER NO. OF OFTION REQD": INPUT LINE Q\$ 140 IF Q#="1" THEN GO SUB 1000 150 IF Q#="2" THEN GO SUB 2500 160 IF Q#="3" THEN GO SUB 3500 170 IF Q#="4" THEN GO SUB 3700 180 IF 0#="5" THEN GO SUB 4000

190 IF 0#="6" THEN


200 IF @s="7" THEN

210 IF Q\$=*8* THEN GO SUB 3200 220 IF 95="9" THEN GO SUB 3300 230 IF Q\$="0" THEN STOP 300 GO TO 100 999 REM ****************** *HEADER CREATE ÷ ****** 1000 CLS : INPUT "NAME OF FILE: ";n\$ 1010 INPUT "NUMBER OF RECORDS: " inr 1020 INPUT "RECORD SIZE: "isr 1030 INPUT "NUMBER OF FIELDS: "; nf 1035 LET start=1: DIM fs(nf,6): DIM f(nf,2) 1036 CLS : PRINT "FILE NAME: ";n #''nr:" RECORDS OF ";sr;" CHARAC TERS"'': 1040 FOR 1=1 TO nf 1050 PRINT ''"NAME OF FIELD "; iii * "; FLASH 1; "; CHR\$ 8;: INPUT f\$(i): PRINT f\$(i) 1060 PRINT '*LENGTH OF FIELD "; i : "; FLASH 1: "; CHR# 8:: INPU T sf: PRINT sf 1070 LET f(i,1)=start: LET start =start+sf-1: LET f(i,2)=start: L ET start=start+1 1080 NEXT 1 1085 IF sr (nf #12+14 THEN LET sr =nf#12+14 1086 LET nru=1 1090 DIM as(nr+1,sr) 1099 REM ******************* *WRITE HEADER* ******** 1100 LET a\$(1,1)="9": LET a\$(1,2 TO 4) = STR\$ nr: LET a\$(1,5 TO 7) = STR\$ sr: LET a\$(1,8 TO 10) = S TRs nf 1110 LET a\$(1,11 TO 13) = STR\$ nr U 1200 FOR 1=0 TO (nf-1) #12 STEP 1 2 1210 LET a\$(1,14+i TO 14+i+5)=f\$ (i/12+1) 1220 LET a\$(1,14+i+6 TO 14+i+8)= STR# f(1/12+1,1) 1230 LET a\$(1,14+i+9 TO 14+i+11) = STR\$ f(i/12+1,2) 1250 NEXT i 1260 RETURN 1999 REM ******************** *HEADER READ ****** 2000 CLS : LET nr= VAL a\$(1,2 TO 4): LET sr= VAL a\$(1,5 TO 7): L ET nf= VAL a\$(1,8 TO 10): LET nr

u= VAL a\$(1,11 TO 13) 2010 DIM f\$(nf, 6): DIM f(nf, 2) 2020 FOR i=0 TO (nf-1) #12 STEP 1 2030 LET f\$(1/12+1)=a\$(1,14+i TO 14+1+5) 2040 LET f(i/12+1,1)= VAL a\$(1,1 4+1+6 TO 14+1+8) 2030 LET f(1/12+1,2) = VAL a\$(1,1 4+i+9 TO 14+i+11) 2060 NEXT 1 2070 RETURN 2499 REM ***************** *DATA ENTRY SUB * ****** 2500 CLS : LET nru=nru+1: LET as (1.11 TO 13) = STR\$ nru 2505 FOR i=1 TO nf 2510 PRINT AT 2%1,0;f\$(i); "; as(nru, f(1,1) TO f(1,2)); FLASH 11" "; FLASH 0 2511 INPUT q#: IF q# <> "" THEN LET a\$(nru, f(i, 1) TO f(i, 2))=q\$ 2520 PRINT AT 2*i,0;f\$(i);" "; a\$(nru,f(i,1) TO f(i,2));" 2530 PRINT 2540 NEXT i 2545 INPUT "ALTER ANYTHING(Y/N)" ;Q\$: IF Q\$="Y" THEN GO TO 2505 2550 INPUT "ENTER MORE RECS (Y/N)*;q\$: IF q\$=*y" OR q\$="Y" THEN GO TO 2500 2600 LET a\$(1,11 TO 13) = STR\$ nr ы. 2610 CLS : RETURN 2999 REM ******************** SAVE FILE * ¥ ***************** 3000 CLS 3010 SAVE N# DATA A#() 3020 PRINT #1: *PREPARE FOR VERIF ICATION AND "' "THEN PRESS (ENTER) ": PAUSE O: CLS 3030 VERIFY N# DATA A#() 3040 RETURN 3099 REM ****************** × LOAD FILE * ****** 3100 CLS : INPUT "FILE NAME";N\$ 3110 LOAD NS DATA AS() 3120 GO SUB 2000 3150 RETURN 3199 REM ***************** *PRINT FILE DETAILS * ******** 3200 CLS : INPUT "HARD COPY (Y/N)":Q\$ 3201 IF 0\$="Y" THEN OPEN # 2, "P

3203 CLS : PRINT INVERSE 1: "FIE LD"; AT 0,10; "START"; AT 0,20; "E ND*** 3205 FOR i=1 TO nf 3210 PRINT f#(i); TAE 10;f(i,1); TAB 20; f(1,2) 3220 PRINT 3230 NEXT 1 3235 PRINT "NUMBER RECS USED ="; nru 3250 DPEN # 2. "S" 3251 PRINT #1; "PRESS ANY KEY TO CONTINUE": PAUSE O 3260 RETURN 3299 REM **************** *PRINT WHOLE FILE * ***************** 3300 CLS : INPUT "HARD COPY (Y/N)":Q\$: IF Q\$="Y" THEN OPEN # 2. HPH. 3310 FOR 1=2 TO nru 3320 CLS 3325 PRINT TAB 10; INVERSE 1; "R ECORD NUMBER: "; I'' 3330 FOR j=1 TO nf 3340 PRINT ##(j); TAB Sta#(i,f(j .1) TO f(j,2)): PPINT '' 3350 NEXT j 3360 PRINT WIL PRESS ANY KEY FOR NEXT RECORD*: PAUSE O: CLS 3370 NEXT I 3375 OPEN # 2,"S" 3380 RETURN 3499 REM ***************** *SORT ROUTINE * ******* 3500 GO SUB 5500 3540 IF NOT fn THEN RETURN 3541 PRINT AT 10,10; FLASH 1; I NK 21 "SORTING" 3545 LET =f=0 3560 FOR i=2 TO nru-1: IF a\${i+1 ,f(fn,1) TO f(fn,2))(a\$(i,f(fn,1) TO f(fn,2)) THEN LET ss=a\$(1) : LET a\$(i)=a\$(i+1): LET a\$(i+1) *5\$: LET 5f=5f+1 3570 NEXT 1 3580 IF sf (> 0 THEN GO TO 3545 3590 RETURN 3699 REM **************** ALTER ROUTINE * * ****** 3700 GO SUB 5500: IF NOT FN THE N RETURN 3710 GO SUB 5600: IF NOT RN THE N RETURN 3715 CLS 3720 FOR i=1 TO nf 3730 PRINT AT 2*1,0;f\$(i);"

a#(rn,f(1,1) TO f(1,2)); FLASH 1 1" "I FLASH O 3740 INPUT q#: IF q# () ** THEN LET as(rn, f(1, 1) TD f(1, 2))=q\$ 3750 PRINT AT 2*i,0;f\$(i); "; a#(rn,f(1,1) TO f(1,2));" 3760 PRINT 3770 NEXT I 3780 INPUT "ALTER ANYTHING (Y/N) " 10\$: IF Q#="Y" THEN GO TO 3720 3790 RETURN 3999 REM **************** * DELETE ROUTINE * ******** 4000 GD SUB 5500: IF NOT fn THE N RETURN 4010 GO SUB 5600: IF NOT rn THE N RETURN 4020 FOR 1=rn+1 TO nru: LET a\$(1 -1)=a\$(1): NEXT 1 4030 LET nru=nru-1: LET a\$(1,11 TO 13)= STR\$ nru 4040 RETURN 5499 REM **************** *FIND KEY FIELD NO. * **************** 5500 CLS : INPUT "NAME OF KEY FI ELD: "10\$ 5505 LET fn=0 5506 IF gs="" THEN RETURN 5510 FOR i=1 TO nf 5520 IF fs(i, TO LEN Q\$)=q\$ THE N LET fn=1 5530 NEXT 1 5540 IF NOT in THEN GO TO 5500 5550 RETURN 5599 REM *************** *FIND RECORD NUMBER * *************** 5600 CLS : INPUT "VALUE OF KEY: *115 5605 IF r#=" THEN RETURN 5606 IF LEN r\$(f(fn,2)-f(fn,1)+ 1 THEN LET r\$=r\$+* ": GO TO 560 6 5610 LET rn=0 5630 FOR 1=2 TO nru 5640 IF as(1, f(fn, 1) TO f(fn, 2)) =r\$ THEN LET rn=i 5650 NEXT i 5660 IF NOT rn THEN GO TO 5600 5670 RETURN



Listing 2: Letters 1000 GO SUB 9970 1005 INPUT "DATE OF LETTERS";d\$ 1010 LET g#="ACCNO": GO SUE 9980 : LET n1=fn 1011 INPUT "HARD COPY(Y/N) "10\$: IF QS="Y" THEN OPEN # 2, "P" 1020 LET n#="INVNO": GO SUB 9980 : LET n2=fn 1030 LET g#="NAME": 00 SUB 9980: LET n3=fn 1040 LET g#="INVDAT": GO SUB 998 0: LET n4=fn 2000 FOR 1=3 TO nru 2010 PRINT ''' 2020 LET x1=1: LET x=n1: GO SUB 9920 2030 PRINT * ACCOUNT: "; g\$' 2060 LET x1=i: LET x=n2: GO SUB 9920 2070 PRINT "INV No: "19\$1 2071 PRINT '' 2075 LET x1=2: LET x=n3: GO SUB 9920 2076 PRINT ' TAB 10; g\$' 2080 LET x1=2: LET x=n3+1: GO SU B 9920 2090 PRINT TAB 10; q\$' 3000 FOR j=2 TO 4 3010 LET x=n3+j: GO SUB 9920 3020 PRINT TAB 10;q\$ 3030 NEXT j 3040 PRINT 3050 PRINT TAB 101 "DATE: "jds 3060 PRINT ''' 3070 LET x1=i: LET x=n3: GO SUB 9920 3080 PRINT "Dear ";q\$;"," 3090 PRINT '' I refer to our invoice dated "'' 4000 LET x1=i: LET x=n4: GO SUB 9920: GO SUB 9940 4010 PRINT q#1". I would be grat eful if "'' you would settle the account"''as soon as possible. ... 4020 PRINT TAB 101 Yours sincer ely, "''''; TAB 10; "N.E.SALT"' 4030 PRINT #1; "PRESS ANY KEY TO CONTINUE": PAUSE O: CLS 4040 NEXT 1 4045 OPEN # 2, "S" 4050 STOP

ZX COMPUTING APRIL/MAY 1984

Listing 3: Toolkit	9943 LET q\$=q\$(TO 8)
9900 REM *****************	9945 RETURN
	9949 REM ****************
*ROUTINES TO MERGE *	* REMOVE TRAILING *
*WITH YOUR PROGRAMS *	* SPACES *
*TO HANDLE FILES *	*VARIABLES: *
CREATED BY DATAFILE	*Q\$ IS A FIELD GIVEN *
****	* BY THE USER OR *
9901 REM ***************	* THE SUB AT 9920 *
*ADDRESSES OF ROUTINES	* THE ROUTINE REMOV*
*9920:-GET FIELD *	* ES ANY SPACES AT *
* CONTENTS *	* THE END OF THE *
*9940:-DECODE DATE *	* STRING TO AVOID *
	* UNSIGHTLY GAPS IN*
*9950: -REMOVE SPACES *	* PRINTED TEXT *
*9960:-READ HEADER *	*************
*9970:-LOAD FILE *	9950 IF q#(LEN q#)=" " THEN LE
*9980:-GET FIELD NO. *	T q\$=q\$(TO LEN q\$-1): GO TO 99
9990:-GET RECORD NO.	50
****************	9951 RETURN
9919 REM ****************	
* GET FIELD VALUE *	9960 REM ***********************************
* FROM FILE *	*HEADER READ *
*VARIABLES: *	*VARIABLES: *
*RN= RECORD NO. AND *	*A\$ (NR, SR) = A FILE *
# IS SUPPLIED BY #	* CREATED BY*
* THE SUB AT 9990*	* DATAFILE *
*FN= FIELD NO. AND *	*NR=NUMBER OF RECS *
* IS SUPPLIED BY *	*SR=SIZE OF EACH REC*
* THE SUB AT 9980*	*NF=NUMBER OF FIELDS*
*F() IS THE ARRAY *	*NRU=NUMBER OF RECS *
* DEFINED BY THE *	* USED *
* SUB AT 9960 AND*	*F\$(NF,6) HOLDS THE *
* IT HOLDS THE *	* NAMES OF FIELDS*
* POSITION OF THE*	* ON THE FILE *
* THE FIELDS IN *	*F(NF,2) HOLDS THE *
* THE RECORD *	* POSITION OF THE*
**************	* FIELDS WITHIN *
9920 LET q\$=a\$(rn,f(fn,1) TO f(f	* EACH RECORD *
n,21)	**************
9922 GO SUB 9950	9961 CLS : LET nr= VAL a\$(1,2 TO
9923 RETURN	4): LET sr= VAL a\$(1,5 TO 7): L
9939 REM *****************	ET nf= VAL a\$(1,8 TO 10): LET nr
* DATE DECODE *	u= VAL a\$(1,11 TO 13)
*VARIABLES: *	9962 DIM ##(nf,6): DIM f(nf,2)
Q\$ IS A DATE IN THE	9963 FOR i=0 TO (nf-1) #12 STEP 1
* FORMAT YY/MM/DD *	2
* THIS FORMAT CAN *	9964 LET ##(i/12+1)=a#(1,14+i TO
* BE USED TO MAKE *	14+1+5)
* SORTING BY DATE *	9965 LET f(1/12+1,1)= VAL a\$(1,1
* WITHIN DATAFILE *	
	4+i+6 TO 14+i+8)
* EASIER *	9966 LET f(i/12+1,2) = VAL a\$(1,1
* ON EXIT FROM THE*	4+i+9 TO 14+i+11)
* SUB Q\$ HOLDS THE*	9967 NEXT i
* DATE IN DD/MM/YY*	9968 RETURN
* FORMAT *	9969 REM *****************
***************	* LOAD FILE *
9940 LET q\$=q\$+q\$(1 TO 2)	*VARIABLES: *
9941 LET q\$(TO 2)=q\$(7 TO 8)	*QS= THE NAME GIVEN *
9942 LET q\$(7 TO 8)=q\$(9 TO 10)	* BY THE USER TO *

184

65

* A FILE CREATED *
* BY DATAFILE *
*A≢= THE ARRAY IN *
* WHICH DATAFILE *
* STORES FILES *

9970 CLS
9971 LOAD q# DATA A#()
9972 GO SUB 9961
9973 RETURN
9980 REM **************
*FIND KEY FIELD NO. *
*VARIABLES: *
Q\$= THE NAME OF THE
* FIELD TO BE FOUND*
*F\$(NF,6) HOLDS THE *
* NAMES OF FIELDS *
* ON FILE *
*FN= THE NUMBER OF *
* FIELD CALLED Q\$ *
* IF IT IS ON FILE *
* AND IF NOT THEN O*

9981 CLS
9982 LET fn=0
9983 IF q#="" THEN RETURN
9984 FOR 1=1 TO nf
9985 IF ##(1, TO LEN q#)=q# THE
N LET fn=i
9986 NEXT i

9987 IF NOT IN THEN CLS : PRIN
T "FIELD ";q\$;" NOT IN THIS FILE
*: STOP
9988 RETURN
9989 REM ****************
*FIND RECORD NUMBER *
*VARIABLES: *
*Q# HOLDS THE VALUE *
* OF FIELD NUMBER *
* FN THAT IS REQD *
*RN= THE NUMBER OF *
* THE RECORD WHICH*
* HAS Q\$ IN FIELD *
* NUMBER FN DR O *
* IF NO SUCH RECORD*
* EXISTS *

9991 IF gs=" THEN RETURN
9992 IF LEN q\$(f(fn,2)-f(fn,1)+
1 THEN LET g\$=g\$+" ": GO TO 999
2
9993 LET rn=0
9994 FOR 1=2 TO nru
9995 IF a\$(1, f(fn, 1) TO f(fn, 2))
=g\$ THEN LET rn=i
9996 NEXT 1
9997 IF NOT rn THEN CLS : PRIN
T "RECORD WITH KEY VALUE "; q\$; '"
NOT FOUND": STOP
9998 RETURN

Please note our new address from 18th April 104 Abbey Street, Accrington

ZX SPECTRUM COMPUTER

ULA 6C001	\$6.82
ROM 16K	
RAM 4116-2 (150n sec)	. 1.52
CPU 280	
LM1889 I.C	
TI4532 I.C	
Transistor ZTX 213	
Transistor ZTX 313	
Transistor ZTX 650/651	26
Crystal 4 433619 MHZ	65
Crystal 14 MHZ	
Keyboard Mat	2.82
Keyboard Membranii	1.56
Keyboard Template	
Keyboard Connector 5 Way	
Reyboard Connector 8 Way	
PSU-1400 (UK) Power Supply .	
Modulator (UHF)	
Cassette Lead	
Coil - Spectrum	
Loudspeaker	
Jack Socket (Ear/Mic)	
	2 0 7
Marjual — Large	
Reset Pot 2.2K	
Reset Pot 22K	
Resct Pot 2.2K Socket Power Trimmer 50pt max	
Reset Pot 2.2K Socket Power Trimmer 50pl max T.V. Lead	
Reset Pot 2.2K, Socket Power, Trimmer 50pt max, T.V. Lead. 74LS00	.13 .26 .26 .65 .58
Reset Pot 2.2K, Socket Power Trimmer 50pt max T.V. Lead 74LS00	.13 .26
Reset Pot 2.2K, Socket Power Thimmer 50pt max T.V. Lead 74LS00 74LS32 74LS157	
Reset Pot 2.2K, Socket Power Trimmer 50pt max T.V. Lead 74LS00	



COMPUTER & COMPONENT SPECIALISTS

104 Abbey Street, Accrington, Lancs. Counter open Mon-Sat

9.30 a.m. - 5 p.m.

HOW TO ORDER: Add 65p per order for Post and Packing (UK). Export orders will be charges at cost. Then add 15% VAT to total cost. Goods are despatched on the day we receive your order. If for any reason we are out of stock we will try to inform you as quickly as possible. We try our best to give a speedy, fair and efficient service. As our regular customers know, orders telephoned in before 4pm will be despatched the same day.



Just shone your order through, We do the rest. Please send cash with order or Access/Barclaycard via phone.

ZX81 COMPUTER

ULA	
64K ROM	
RAM 4118	
RAM 2114	
Z80 CPU	.2.43
Transistor ZTX 313	
Keyboard	
Keyboard Connector 5 Way	
Keyboard Connector 8 Way	
PSU (1.2A) (U.K.)	
Modulator (UHF)	
Jack Socket (For Mic/9VDC)	
Resistor Pack 5 Way x 10K	
Resistor Pack 8 Way x 10K	
T.V. Lead (U.K. & Euro)	
Manual (English)	
Cassolle Lead	



WORKSHOP MANUAL POA

ULA 5C112 is no longer available. Replaced by ULA 6C001 with following changes to resistors

Resistor val	ue Issue 2	Issue 3
R49	10K	10K
R56	470R	-1K
R63	470R	1K
Workshop I	Aanuel £20	including

faults guide.

48K SPECTRU BY D.K. MARSHALL

A SPECTACULAR FLIGHT SIMULATION OF THE WORLD'S MOST EXCITING JET FIGHTER WITH STUNNING 3D COCKPIT VIEW AND THE MOST REALISTIC 3D AIR-TO-AIR COMBAT EVER SEEN ON THE SPECTRUM!

The SUPREME SIMULATION it leaves the rest at the runway threshold!

OTHER AMAZING FEATURES • Landing and take off from 4 runways plus steering on the ground. • Fully Aerobatic Performance Airfield attack by the

Airfield attack by the enemy
 Cross winds,
 Turbulence and landing in fog.
 4 Pilot ratings, 8 Beacons, ground features and map
 Artificial horizon, radar and flight computer.
 ILS, Flaps, U/C and system failures
 100% machine code with complete instructions and pilot notes.

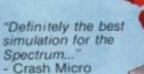
inc. VAT & p. & p.

Joystick Compatible (Kempston, AGF, Sinclair Interface 2, Protek etc.)*



DIGITAL INTEGRATION

Watchmoor Trade Centre. Watchmoor Road. Camberley Surrey GU15 3AJ



Please send me the following games for the Spectrum Fighter Pilot 48K C £7.95 Night Gunner 48K □£6.95 VAT and p. & p. inclusive within UK (Overseas inc. 55p. per cassette)

Please send to Digital Integration, Dept ZX1 Watchmoor Trade Centre, Watchmoor Road, Camberley, Surrey GU15 3AJ

enquiries welcome.



OOTR ALY51



NIGHT GUNNER £6.95 **48K Spectrum**

d there's atill the

ystick Compatibl FOOTBALL The air battle wi £7.95 only aces survive -with enemy fighters stracking from all firections, guns lazing, explosive 3D fround attack sorties **48K Spectrum** eague Analysis lasy to use Pools

iction. With 9 methods of team performance nalysis - let your pectrum guide you t

TAXI £5.50 Any Spectrum

Become a Taxi Driver and test your skills -but beware the Reckless Drivers! COMPUTER GAMES un for all the family

Lifetime Guarantee Cheques payable to Digital Integration I enclose a cheque/P.O. for_ Total. Name Address.

WIZARDS OF

SOFTWARE

Or debit my Access/Barclaycard Account No. Tele Sales Camberley (0276) 684959

ZX80 PROGRAMS

Shoot the Target is a game of luck and perception. There is a 5 × 5 grid on which is placed a marker and you have ten goes in which, to discover it's position. If you hit the marker then you will be told how many tries remain, the co-ordinates and asked if you wish to play again. If you fail then you are told the correct position and offered another go. Decision Maker reminds me of conversations with my, parents! A nice, humourous little listing which could keep a noncomputist happy for hours!



Shoot and decide Two ZX80 programs from Andrew Haslam to challenge and amuse.

ZX COMPUTING APRIL/MAY 1984

5 LET @=0 10 PRINT "DECISION MAKER" 20 PRINT *???????????????? 30 PRINT 40 LET K=RND(3) 50 PRINT "ENTER PROBLEM" 60 INPUT AS 70 IF K=1 THEN LET Z#="YES" 80 IF K=2 THEN LET Z#="I DONT KNOU. 90 IF K=3 THEN LET Z\$="NO" 100 PRINT "QUESTION" 110 PRINT AS 120 PRINT "ANSWER" 130 PRINT Z# 140 PRINT "AGAIN" 150 LET Q=Q+1 160 INPUT J\$ 165 CLS 170 IF J#="YES" THEN GO TO 10 180 PRINT "QUESTIONS ANSWERED= ":0 190 STOP

DECISION MAKER

SHOOT THAT TARGET. 9 CLS 10 PRINT , "SHOOT" 20 PRINT "YOU HAVE A TARGET (5:5)* 30 PRINT "AND YOU HAVE TO SHO OT THE MARKER" 40 LET M=RND(5) 50 LET R=RND(5) 60 LET X=10 65 PRINT "YOU HAVE ":X; " TRYS LEFT. 70 PRINT "ENTER ACROSS (1 TO 5) * 80 INPUT A 90 PRINT "ENTER DOWN (1 TO 5) 100 INPUT D 110 CLS 115 IF M=A AND D=R THEN GO TO 200 120 IF X=0 THEN GO TO 300 130 LET X=X-1 140 IF M=A THEN PRINT *ACROSS IS CORRECT* 150 IF D=R THEN PRINT "DOWN IS CORRECT" 160 GO TO 65 200 PRINT "WELL DONE ":X; " TRY S TAKEN" 210 PRINT "ACROSS=";M 220 PRINT "DOWN=";R 230 PRINT "AGAIN? (Y/N) " 240 INPUT AS 250 IF A#="Y" THEN GD TO 9 260 IF AS="N" THEN GO TO 330 270 GO TO 230 300 PRINT YOU RAN OUT OF GOES 310 PRINT "IT WAS THIS ... " 320 GO TO 210 330 PRINT "GOODBYE THEN ...

340 PRINT *FROM YOUR ZX80

ZX80 PROGRAMS

It's a monster...

... and it's waiting for you


ENTER THE CATACOMBS ... HUNT THE TREASURE ... AVOID THE TRAPS ... WATCH OUT FOR SKULL!

SUPER NEW, ORIGINAL, 3-DIMENSIONAL FULL-GRAPHICS MAZE GAME FOR THE SPECTRUM 48K. HUNT THE TREASURE THROUGH MULTI-LEVEL MAZES AVOIDING HAZARDS AND DEADLY WANDERING SKULLS.

THIS GAME WILL BLOW YOUR MIND. THERE IS NOTHING ELSE LIKE IT!

Write for details on the GRAND HIGH SCORE COMPETITION GAMES MACHINE LTD., 40 FRETHERNE ROAD, WELWYN GARDEN CITY, HERTFORDSHIRE. 2 (07073) 28444/28435

GAMES MACHINE



At last, a magazine that gets to the core of it.

As the proud owner of an Apple, you know that really helpful magazines don't grow on trees.

But now there's Orchard Computing. Orchard is a brand new quarterly put together specifically to suit the Apple user.

It brings you the very best in useful routines, business and games software.

And not a word of it that isn't directly relevant to you.

So if you like an Apple a day, take Orchard quarterly.

It's just what the doctor ordered.







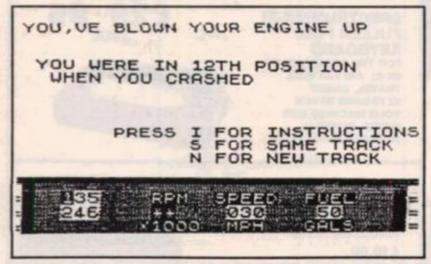
In which Nick Pearce casts a critical eye over some of the latest software releases.



3D Grand Prix — DK Tronics

Having recently spent a considerable amount of time on the Spectrum negotiating the various circuits of Psion's Chequered Flag, I wasn't expecting too much of this ZX81 program — no colour, sound and chunky graphics. I must admit, however, that I was favourably impressed by this simulation from DK Tronics.

The dashboard is displayed



on screen and shows gear, speed and rpm indicators and your fuel guage. You have a perspective view of the track as from the driving seat of a Formula 1 racing car and see the other cars on the track as you pass them or are overtaken yourself.

Unlike Chequered Flag, cornering is no problem providing that your speed is not excessive. The car takes bends automatically, left and right steering puts you on the appropriate side of the track for overtaking. You do have control over the gears (there are six of them), throttle and brakes.

Weather effects, mechanical failures and pit stops all feature in this game with each race lasting five laps, unless you succumb to one of the numerous hazards faced by the Grand Prix driver. I found that it required careful concentration to avoid crashing into the back of slower cars ahead for at 180 mph there is not much time in which to react! An excellent simulation.

3D Grand prix costs £4.95 and is available from DK Tronics Ltd, Unit 6, Shire Hill Estate, Saffron Walden, Essex CB11 3AQ.



Cosmic Guerilla — Quicksilva


Cosmic Guerilla is a fast moving arcade-type game. Contrary to the note on the cassette insert card, there are no on-screen instructions but it is not difficult to play. Key 6 moves you left, 7 moves you right and 0 fires. The speed of play is selected from a choice of three — I preferred the fasted of the three, action is very smooth and responsive at that level.

The object of the game is to defend your city from marauding space guerillas you shoot them down from your ship which moves along the base of the screen. As you knock out the raiders they leave their plunder littering the skies. As this loot is impervious to your missiles and remains in the sky, it becomes more difficult to shoot at the guerillas as the game progresses.

These guerillas are not just sitting ducks, they are programmed with some 'intelligence' and do not fly into your missile tracks. They therefore can be quite difficult to destroy. I got rid of the first batch without too much trouble but the problem is that successive armies appear. A score card is kept and the game ends with the loss of all three of your lives.

Another good buy from Quicksilva.

Cosmic Guerilla costs £3.95 and is available from Quicksilva, Palmerston Park House, 13 Palmerston Road, Southampton SO1 1LL.



Games V (Family Games) — JRS

Games V contains two impressive games, Sleuth and Roulette, both for the 16K ZX81. Both of the programs incorporate a 'fast load' system. This effective technique means that LOADing time is cut from five minutes to about 60 seconds.

In Sleuth, one to six people can play at being private detectives. The winner is the player who correctly identifies the murderer guilty of the crime

ZX COMPUTING APRIL/MAY 1984

committed at the infamous Roxy Club. The computer sets the scene and circumstances of the crime. There are fifteen suspects and a total of sixteen clues in form of questions which may be asked of the suspects. The problem is that each suspect will only answer certain questions and will also lie in certain circumstances.

Only one accusation is allowed per player and a pen and paper to keep a record of the suspect's response is essential. It takes a long time to sift through the evidence and then deduce the identity of the killer. I was absorbed for two hours and still got the answer wrong!

I would have liked the facility to print out the suspect list and the list of questions, that option was not included in the review copy. Each game is different and takes only a few seconds to set up. All in all, Sleuth is an absorbing, if frustrating, family game.

Roulette is also a game for up to six players, with the computer as banker. To start, each player is given 100 francs and enters his or her name. Up to ten stakes are permitted in each game and bets are placed utilising a very effective display of the roulette board. All the normal bets can be placed, from any individual number paying 35 to 1, to rouge, noir, pair, impair, manque and passe paying even odds. The prompts are in French to create the right atmosphere. If your French is anything like mine you'll need the instruction sheet at hand for the first few games to give you the translations!

An impressive simulation bon chance!

Games V costs £4.95 and is available from JRS Software, 19 Wayside Avenue, Worthing, Sussex BN13 3JN.



Classic 3 — Axis Software


This cassette contains three rather routine games — Hangman, Codebreak and Pairs. They are all the sort of games that the new ZX81 owner might try to program himself but they are good versions and run well.

Hangman offers a total of 450 words and there are three levels of difficulty – increasing difficulty being represented by six, eight and ten letter words. The letters tried are displayed on the screen throughout each game.

Codebreak is a version of the popular game in which you have to try and decipher a secret number code, in this case chosen by your ZX81. The computer selects a four or five digit number made up of the numbers one to six. After each guess from the player the screen indicates how many numbers were absolutely correct and how many were correct but in the wrong place. A game to test your powers of logic.

In the well known game of Pairs the screen displays twen-





ty blocks identified by the letters A to T. The player chooses two letters and the numbers under those blocks are revealed — if they don't match then they are hidden again. The object is to find all the pairs in as few tries as possible — a good memory training exercise.

These three cerebal games from Axis Software on one cassette make Classic 3 a good buy.

Classic 3 is available from Axis (UK) Ltd, 71 Brookfield Avenue, Loughborough, Leics. LE11 3LN.

Tempest — Mikro-Gen

Tempest is a fast moving arcade-type game. The object is to survive for as long as possible against a variety of aliens. There are five different types of alien which attack your ship from left to right across the screen: some fire missiles and others lasers. The lasers of the Liner aliens are particularly difficult to avoid and cannot be shot down. You aim for a maximum number of points and have five lives.

Once you have sucessfully defended a sector on the left of the screen for a preset time, the aliens gradually die out and you start moving to the right. To complete the sector you must reach the right side of the screen avoiding the 'spikes'. If things get too difficult then you can destroy everything on screen with your 'superzapper' but you only have one per sector and although it saves your life, it doesn't score any points.

There are five levels of play and I found even the easiest level difficult; mainly because the Liners' lasers invariably destroy you once they start to



home in on your ship. However, the action in Tempest is fast and smooth and the game performs well. At £4.95 it is a reasonable buy.

Tempest is available from Micro-Gen, 1 Devonshire Cottages, London Road, Bracknell RG12 2TQ.

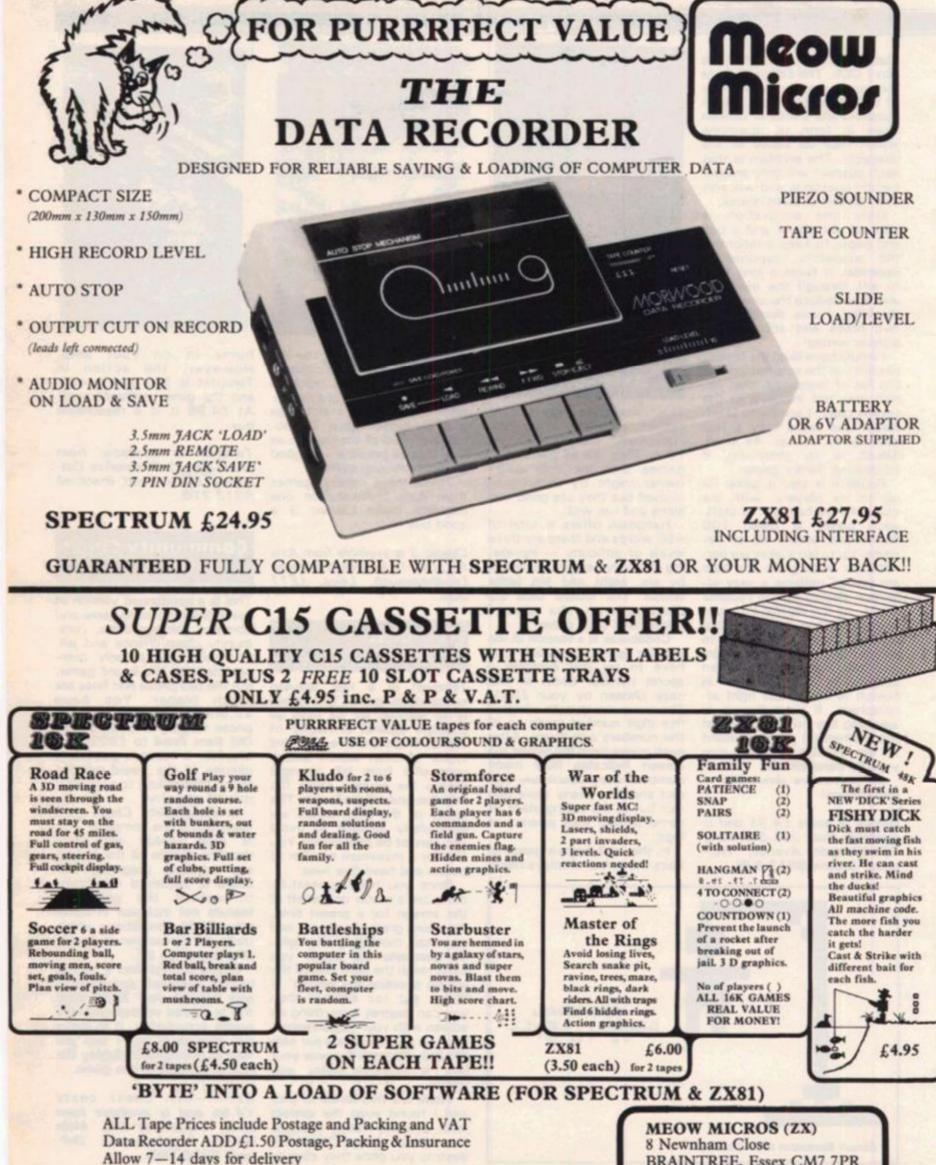
Community Chest — Artic

This is a condensed version of the popular property game and contains thirteen sites, community chest/chance and jail. The rules are broadly comparable with the board game, but the site prices and fines are much higher. You have £2,500 to start but with the prices ranging from £750 for Old Kent Road to £9990 for Mayfair, it takes a good few circuits of the board passing GO or a lot of luck to become a man of property.

In Community Chest your opponent is the computer – it is also banker and dice thrower, makes all the moves and monitors progress. The board is displayed on screen throughout the game, a feature not included in some other ZX81 simulations which trade off the screen in favour of a larger site list.

If you cannot find a willing human opponent and wish to play against your ZX81 then this is a good version and well worth considering. It is not a full simulation but I like the way in which Artic display the board throughout the game.

Community Chest costs £4.95 and is available from Artic Computing Ltd, Main Street, Brandesburton, Driffield Y025 8RG.



Send cheques or Postal Orders only Overseas orders for software tapes only! (ADD £1.00)

BRAINTREE, Essex CM7 7PR Tel: (0376) 22425

Manoeuvre your patrol craft over giant moon craters avoiding boulders and mines. Keep an eye on the hovering alien craft bent on bombing you out of existence. The Name

For Quality And Innovation

48K J.S./K.B. £5.95

TRADE ENQUIRIES: ANIROG SOFTWARE LTD. 29 WEST HILL DARTFORD KENT (0322) 92513/8

MAIL ORDER:

8 HIGH STREET HORLEY SURREY HORLEY (02934) 6083 24 HOUR CREDIT CARD SALES PAYMENT BY CHEQUE P.O. ACCESS/VISA 50p POSTAGE & PACKAGING



Bombav Microcomputer Club

Dear ZX Computing, We have recently formed a microcomputer user's club in Bombay, meeting on every se-cond and fourth Saturday night at 6.00pm. Anyone who owns a personal computer, whether it is a Spectrum, ZX81. TRS-80, Apple, Commodore or any other Indian or foreign model can join.

The club is very much a nonprofit organisation with positive social aims - the main aim being to create a greater computer awareness. To this end we are organising lessons in BASIC and a 'Microcomputer Exposure' day.

In view of inadequate services available in India we would welcome help in any form from other clubs and organisations. Looking for-ward to receiving newsletters/club magazines/product news, I am, yours sincerley

Anis H Millwalla Hon Secretary Microcomputer Users Club C/O Indian Register of Shipping 72 Maker Towers "F" **Cuffe Parade** Bombay 400 005 India

Microsoftware Club

Dear ZX Computing, We have been prompted to write to you after reading a letter in Club Corner from Nathan Carney in Moseley. To the best of our knowledge, we are the only our Spectrum user group in and around Moseley and possibly even in Birmingham.

Microsoftware Club is open to Spectrum owners

throughout the UK. We communicate with each other via our bi-monthly magazine on cassette which costs £1.50 to members (£1.99) to nonmembers) or £7.50 for one years subscription (£10.00 to non-members). One thing that we all have in common is that we all own a Spectrum - an ideal means of communication.

MSWM readers contribute to the magazine by sending letters, programming tips, programs and so on. They may ask questions or give the answers to other readers' queries. The most important aspect of all this is that we can help each other across the miles and thereby learn about the Spectrum that much faster. All programs may be listed and there are plenty of REM statements for easy guidance. Spectrum owners may also be put in touch with other members (or readers) in their own area if they so wish.

Through the magazine we can really club together and become the only Spectrum Users Multi-Club offering all these things and more at little cost. Anyone interested in our services should send an sae for full details to the address below. Good luck with your magazine in 1984, it is by far the best!

Yours sincerely

T Storton 73 Alcester Road Moseley **Birmingham 13**

Aylesbury **Computer** Club

Dear ZX Computing,

With the large increase in the variety of home computers over the last year, the Aylesbury ZX Computer Club has decided to drop the ZX from its name in order to cater for all types of microcomputer.

As the main microcomputer club in the area, the Aylesbury group have found that despite the fact that it was primarily a Sinclair user group, users of micros other than the ZX series have been drawn to the club. With the initials ZX now dropped from its name, the club has formalised its interest in all makes of home computer.

The club will continue to hold weekly meetings at Quarrendon School (each Friday at 7.30 pm) and monthly meetings at the Mandeville Centre. Further information on the facilities offered by the club and its activities can be obtained from myself, on Aylesbury 630867.

Dr David Nowotnik Secretary Aylesbury Computer Club

Sussex ZX **Computer Club?**

Dear ZX Computing, I would like to see if there is a club in my area and if so, would like some information about it. If there is no exisiting group then I would like to start my own ZX Computing Club and see if there are any 'like minded enthusiasts' that might like to join. Yours sincerely

Daren Benfield 9 Smith Close Southgate Crawley Sussex

Norwich **Computer Club?**

Dear ZX Computing,

I have been a reader of ZX Computing for four issues now and I have not seen any mention of a Norwich Computer Club. Is there a club in the Nor-

wich area? If not, I should be interested in starting one myself. Please contact me at the address below if you are interested. I own a 48K Spectrum

Yours sincerely

Gregory Norton The Vicarage Eleanor Road Norwich NR1 2RE

Carlisle Micro Computer Club

Dear ZX Computing,

May I use the good offices of your magazine to publicise the information of the Carlisle Micro Computer Club.

We meet on Friday even-ings from 7.30 to 10 pm at Currock Community Centre, and will be delighted to welcome any new members.

As secretary of the Club I can be contacted on Carlisle 23314. Yours sincerely

D Scott

If you run, or are a member of a user club which caters for the Sinclair user, why not get your group on the map by writing to us at:

Club Corner, **ZX** Computing. 1 Golden Square, London W1R 3AB

All you have to do is to send us a letter with details of your club's activities (times of meetings, addresses of who to contact etc.) and we'll do the rest. If you publish a newsletter or club magazine, we'd very much like to see that too.

And if you don't see a club in your area, why not start one up by writing to ZX Computing and seeing if any like-minded enthusiasts wish to join you.

SPECTRUM REVIEWS

Lojix — Virgin Cames

Written by Steve Webb for Virgin, Lojix is a very old game brought up to date for the computer. The game consists of a gridded square and various shapes that if put together correctly, will fit into the square. You first have to choose the shape you want to start with and then move a cursor across the grid — pressing a key will drop the shape into the grid. There is a facility to rotate your shape until it fits into the correct place in the square.

The screen display and key operation are fair enough and you get the usual biography of the programmer on the inlay. Virgin keep 50 pence for every tape sold in a special bank account and claim that if you can solve the puzzle and keep your sanity they will give you the entire contents of the account. If you do manage to crack the puzzle there is a section to fill in on the inlay beside the instructions of the game.

Basically though, Lojix is just a jigsaw puzzle and I would have thought that a company like Virgin would have come up with something a little more imaginative than this. If you are into puzzles like Mr Webb, you may find this enjoyable but if you prefer arcade-type games then I would not recommend it.

Lojix costs £5.95 and is available from Virgin Games, 61-63 Portobello Road, London W11.

ZX Draughts — CP Software

ZX Draughts should have been called 'Anthill' — it has more bugs in it than a termites nest! I hope this isn't their production model. I managed to load it with little trouble and a chess board appeared on the screen. Moves are made by simple

co-ordinates (a4-b5) as with a lot of chess games. This is where the trouble started, most of my legitimate moves were greeted with "move impossible". I fiddled about for ages and made a few moves and when I took one of the computer's pieces it took my piece off the board. The darned thing cheats as well!!!

CP Software is at 17 Oreland Lane, Prestwood, Great Missenden, Bucks.

QUICKSOFT Clive Smith takes a look at a mixed bag of programs.



Wilfred the Hairy, Olaf the Hungry! — Microbyte

A strategy game for the 48K machines – very boring and full of bugs. I did manage to play part of the game until I hit the bugs.

The screen displays a crude map of the world and you, being Olaf, have to occupy as many continents as possible whilst your opponent, Wilf the computer, is trying to do the same. Your progress is mapped by a blue flag every time you make a move and, boy it's slow. Sorry Microbyte, I was not very impressed.

Microbyte can be found at 19 Worcester Close, Lichfield, Staffs.

Royal Birkdale — Hornby Software

As you can guess, Royal Birkdale is a golf game. This is one of a series of golf courses you can choose from with each one based on the real golfcourse with the same distances and bunkers. You have a choice of 1 or 2 players and after entering your handicap you then choose which hole you would like to play first.

The computer then goes on to draw the chosen hole from a birds eye view, graphically not very exciting. Under the hole is a scale telling you what sort of distance it is from your ball to the hole.

You have a full range of clubs to choose from, eight irons plus a sand wedge, five woods and a putter. Before you tee off you have to enter whether you want to use an iron or a wood, each club of course will give you different distances. Once you have chosen your weapon, it then asks you how hard you would like to hit the ball by feeding in a %. 100% will give a full power shot and 5% is a quick tap. You are then asked if you would like a straight shot or if you would like to hook or fade the ball and the direction in which you would like to hit the ball (it does help).

There is a 360 degree protractor on the screen to help you choose the correct angle, once this is entered the ball is struck and a tracer shows where the ball travels. If you happen to end up in the heather an irate man jumps up and down, I think you must have hit him on the head!

If you are an all-action 'shoot 'em up' video game player then this is not for you. If you are a golf player and if the golf course is covered in snow or you have a broken leg then perhaps this may keep you amused.

Hornby Software is at 21 Pinford Hill, Leeds.

— Thorn EMI

This is one of the most addictive games I've played in a long time. Written in machine code, it has nice, smooth, rolling graphics. It can be played by one or two players and each is given five boats.

The aim of the game is to drive a speed boat up a river dodging the crocs and islands or your boat will break up and sink. The boat is armed with a machine gun which shoots the crocs or logs that are in your way. At various stages along your route you have to land the boat alongside a jetty and rescue a little man. There's one man per jetty and once you have a boat load you have to sail upstream to the next jetty. The boat can be made to move either side to side or up and down the river. There are five keys to use, Q, A, O, P and O to fire the gun although it is also joystick compatible.

Just when you think you are doing well an aeroplane flies over and drops mines in your way, if you don't shoot them in time you are blown up. I have to confess that I have yet to rescue all the men. It looks so easy but it's not and it keeps me occupied for hours. Graphically it's not very exciting but it is produced well.

One thing I appreciated with this game was the speed in which a new game is set up, unlike some where you get the software company's name flashing on and off the screen and a two minute song to go with it.

The game has a scoring system and points can be gained by shooting the crocs or logs. Definitely worth a trip to your local stockist to get yourself a copy.

River Rescue is priced at £6.95 and is available from all leading software stockists.

Can you meet Laserwarp's infinite Challenge?

Be a real game lord — imagine the quest for the ultimate high

At last-a real challenge for the arcade ace: Laserwarp, the most exciting arcade-style game around, in full, high-res graphics. It's got everything – fight your way through the ramships, space mines, homing droids, hyperspace chickens, interstellar pogos, and more, till you challenge the Master. Can you beat him? Can anybody beat him? Comes complete with Hall of Fame, coded verifiable high score - send yours in and see if you can win the £100 Mikro-Gen are offering every month (full details in instructions)

High scorers names will be published in a Hall of Fame in the computer press-and they will be invited to join in a Battle of the Champions.

NB - if you have the earlier version of Laserwarp, Mikro-Gen will replace it with the new version - FREE!

EACH for Laserwarp highest score!



You won't find a more exciting version of this superb tactical role- play game – save the star systems from the Klingon attack. Runs in real time – so you have to FOR 48K make the right decisions fast. Comes complete with Captain's Log & Operating Manual

Just part of Mikro-Gen's great range - look out for Paradroids, Mad Martha II. Cruise Attack, Land of Sagan, Galakzions, Deffendar and many others. Available from WH Smith, Co-op, Boots, Menzies & other leading retailers, or direct from Mikro-Gen (Please make cheque/PO payable to Mikro-Gen & add 40p post & packing



FORM

LASERWARP

SPECTRUM

445

THE FIRST IN WHAT IT IS Whether you are a beginner DYNAMIC PACKA PROKOM

or an experienced programmer it will make no difference with the DYNAMIC GRAPHICS package from Procom. You will be able to program professional looking

graphics on your Spectrum. DYNAMIC GRAPHICS comes in two cassettes at the price you would normally pay for one. But do not let the low price put you off, DYNAMIC GRAPHICS is by far the most unique and much needed software aid on the market today.

£14.95

1 2

TAPE 1

i felin

This is a character designer with a difference * Full screen animation of sprites * 27 functions including sprite handling 96 characters which can be saved on tape to use in your own programs * Easy methods of including character designs in your own basic programs * No knowledge of machine code needed * Screen saving * Sprites may be treated as super large characters (4x4). The list is endless. You will be able to design literally thousands of different characters from Pac Men to space men or space ships to battleships.

5

TAPE 2

This is the ultimate utility for composing hi-res graphics on your Spectrum. As well as essential hand draw cursor controls (or joystick) there are many advanced features, such as fast fill and rescale.

There are in all over 50 commands. A constantly updated status display. Generated prompts are fully

displayed. Now you can design screens as good as the software companies.



309 HIGH ROAD LOUGHTON ESSEX Tel: (01) 508 1216

HOW TO ORDER **Telephone orders** (01) 508 1216

Credit Card Holders (Access) Barclaycard only) can purchase by telephone. Please give card no., name, address and items required, and your order will be despatched the same day

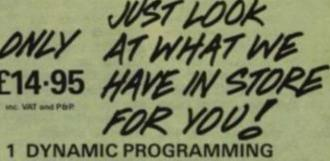
PROCOM SOFTWARE

BY POST

Simply write your requirements in the coupon provided, enclose your cheque/P.O. or use your Access or Barctaycard, Please make cheque payable to, PROCOM SOFTWARE and post to address below Allow 7 days for delivers

IN PERSON Visit our premises, at the address below for a great selection — we will be delighted to

Dealer inquiries to Prism (01)253 2277




DYNAMIC ANIMATION PLUS BONUS PROGRAM A SPRITE SUBROUTINE **3 DYNAMIC SOUNDS 4 DYNAMIC FILING 5 DYNAMIC EDITOR** & ASSEMBLER GENERATOR THIS ALLOWS YOU TO INCORPORATE SPRITE SUBROUTINE INTO YOUR OWN PROGRAM ITEMS ABOVE WILL SHORTLY **BE AVAILABLE FOR MOST** HOME COMPUTERS EASY TO USE

DYNAMIC GRAPHICS is the one that everybody will understand. The instruction manual is simplicity itself. No more strained eyes – the manual has large 10 x 8 pages with plenty of diagrams to make it easy for you.

YOUR TICKET TO RICHES?

Use DYNAMIC GRAPHICS to make up your own program, and if it's good we will market it for you and maybe make you rich.



Post to: PROCOM SOFTWARE, 309 HIGH ROAD, LOUGHTON, ESSEX Pléase 14

DYNAMIC GRAPHICS for the ZX Spectrum

I enclose my cheque/P.O. for £

Card No.	(Delete whichever not app	incache (
Card No.		
Signature		
Address		111
Tel: (Day)	Tel: (Eve)	
	Credit cards valid if signed by card holder. Address above must be the same as card holder.	1.0

competition

Have some fun and write a pun! Win a beautiful cabinet in this competition for all the family!

There comes a time when the this issue we are offering as a To enter, all we want is your and agents of the companies, as much for the computer as for the broadcast programs. table with leads around your feet and Mum/Dad/brother/ sister/son/daughter/wife/ husband/dog/cat moaning about the program they're missing, you realise that the time has come to get a television set specially for the computer.

Once you have the set, essential articles. your problem then becomes where to keep it! Continually setting it up and taking it apart, as well as being irritating, adds to the wear and tear on your tion came from I Heath of equipment.

against domestic disharmony, well known songs and films:

family telly is being used just prize a beautiful computer version of a computer age cabinet from Marcol Cabinets which will keep all your equip-Kneeling in front of the coffee ment tidy and safe. These cabinets are solid but attractive pieces of furniture, 91.5cm wide, 42.5 cm deep and 82.5 cm high (36 by 16.75 by 32.5 inches). A sliding shelf locks in position and slides away after use and a storage shelf provides space for cassettes, books and other

Inspiration

The idea of this competi-Merseyside, who suggests the So, in our ceaseless fight following revamped titles to

Software OVER the Spectrum Judy Garland BRIGHT Is Art Garfunkel INK O is ink O **Rolling Stones** You need AND s. Max Bygraves The NEXT time: MOVE it: The 12th of PAUSE 0. Cliff A LISTful of D\$..... a favourite of the golden SCREEN\$.

song, film or television program sent on the back of a sealed envelope or postcard with your name and address.

As humour, especially puns, varies from person to person the winner will be the one which appeals most to the Editor (that's me). A surprise parcel is on its way to Mr I Heath as appreciation of his idea for this competition.

Marcol Cabinets are to be found at PO Box 69, High Street, Southampton SO9 7EQ.

The rules

 This competition is open to all UK and Northern Ireland readers of ZX Computing except employees of Argus Specialist Publications Ltd, their printers and distributors and employees of Marcol Cabinets. This restriction also applies to employee's families

or anyone else associated with the competition.

 As long as the correct coupon is used for each entry, there is no limit to the number of entries from each individual.

 All entries must be postmarked before May 31 1984. The first prize will be awarded to the first correct entry picked at random.

 The winner will be picked by the Editor of ZX Computing. No correspondence will be entered into with regard to the results, and it is a condition of entry that the Editor's decision is accepted as final.

The winner will be notified by post and the results of the competition will be published in a future issue of ZX Computing.

Address your entries to:


ZX Computing, Write a Pun **1 Golden Square** London W1R 3AB.

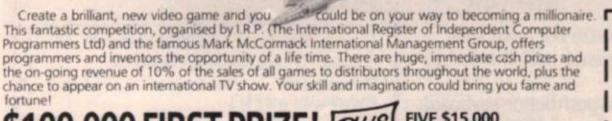
Results

Many thanks for all the entries we received to the Wordsguare competition in the Dec/-Jan issue of ZX Computing. We had literally thousands of entries and most of them were correct. The answer to the puzzle was 17 software titles, including that well known text and graphic adventure game, the Horbit!

Congratulations to Robert Stobie of Bolton, M Gell of Clacton-on-Sea, M Radley of St Andrews, Jeremy Howden of Worcester, B Hobson of Huddersfield and Stephen Moran of Carterton who were the first six correct entries picked from the hat. Each of the lucky winners will receive a unique ZX Computing and Visions Software Factory T-shirt and seven super Visions software packages for the ZX Spectrum.

Thank you to everyone who entered the competition better luck next time!





THE INTERNATIONAL VIDEO GAME OF THE YEAR COMPETITION

HERALDS THE "NEW AGE" IN VIDEO/COMPUTER GAMES

CREATE A NEW VIDEO

MAKE YOURSELF A

IONAIRE

YOU'RE A TV STAR

internationally distributed, spectacular TV special. That's

going to make your name!

All six winning games

will be featured on an

and their inventors

JBEW

1

\$100,000 FIRST PRIZE! FUS FIVE \$15,000 RUNNER-UP PRIZES!

Devise a totally original new video game in one of these categories: SPORTS, SIMULATORS, ARCADE, STRATEGY, ADVENTURE/FANTASY or a special section which covers programmes that are not necessarily

games but have outstanding Educational or Entertainment merit. We'll also be announcing a number of 'MERIT' awards which will be entitled to carry the message 'An International Video Game of the Year MERIT AWARD' on their retail packaging. It's a great challenge. And the rewards, both financially and in terms of prestige, are tremendous. This is the most exciting competition ever for creative computer and video enthusiasts.

International

A NEW, IMPROVED ZX81 KEYBOARD AT THE SAME OLD PRICE. £9.95.



There's only one thing wrong with the ZX81. Its keyboard.

Or rather its lack of one.

Since it's flat your fingers don't feel as if there's any response to the pressure put on the keys.

ZX81 KEYS

FILESIXTY KEYS

In other words, you're not quite sure which keys you've pressed until the screen actually tells you.

Our new, improved push button keyboard changes all that.

It matches the ZX81 perfectly. And the keys give a real calculator-type feel.

To set it up all you have to do is peel off the adhesive backing and stick it on top of the ZX81 touchpad.

Because no tampering or soldering is involved the guarantee is not affected. And it will last for up to 3¹/₂ million operations. But our keyboard doesn't just come loaded with features. With it comes a separate overlay and a set of coloured stick-on labels to make game playing easier.

It's yours for the original price of £9.95.

Whichever way you look at it, we think you'll agree that it's a keyboard that's quite outstanding.



Filesixty Ltd., 25 Chippenham Mews, London W9 2AN, England. Tel: 01-289 3059. Telex: 268 048 EXTLDN G 4087.

A fruit munching menace from Suffolk programmer, 0:00 **M Parrish.**

OK pardners, down here in Suffolk we have a problem with a weird little rat-like beastie who eats our fruit and is pretty fatal to touch. Our solution is simple, shoot the varmints! But, could you live here?

Well there's only one way to find out, type in this program and try for yourself. We give you four lives to start and you will lose one if you collide with a muncher or if a muncher scores 1000. You score 10 points for each muncher you destroy and 10 points for each fruit you shoot. On clearing a complete stage you are award-ed a bonus of 60 points.

The muncher's task is much more difficult, at least in the early stages, so he gets 50 points for each fruit eaten, 50 point for getting past you and 100 points if he touches you.

Can you survive all four stages? Each is more difficult than the last and every 1000 you score will restart the sequence. To move your man use keys 6 and 7 for down and up and 0 to fire.



Program construction

Here follows a guide to the construction of Maniac Munchers.

4-48	GO SUB for graphics/GO TO intro and initialise variables.
49-881	Main loop.
882-900	Bitten! Lose a life, check for end of game.
901-915	Muncher gets past man.
969-1200	Graphics DATA.
1292-1294	Turns CAPS SHIFT on.
1290-1450	Intro, set variables and screen.
1499-1535	Resets variables and stage after scoring 1000.
1980-2114	Sets up four random fruits and updates screen.
2499-3600	Increase difficulty by reducing time to aim gun.
4199-4240	End game routine.
4885-5010	
8888-9030	

1 REM ***********************************	71 CD SCORE "111AT 0,13; PAPER 0
* MANIAC MUNCHERS *	; INK 7;a\$;"'s SCORE ";r
* BY *	33 RETURN
* MICHAEL PARRISH *	35 REM STAGE (1) *************
**************	40 PRINT AT 10,20; INK 2; FLAS
4 GO SUB 970	H 1; "STAGE 1": GO SUB 2500
6 GO TO 1250	42 PRINT AT 10,20; * *; AT
	16,0; * *;AT 17,0; *
8 REM * LETTERS IN QUOTES *	43 RETURN
00 * THAT ARE NOT WORDS *	45 GO SUB 31
ARE ENTERED IN *	48 GO SUB 40
	49 REM MAIN ROUTINE *********
*************	50 LET 9=INT (RND#20)
10 LET j=29: LET v=28: LET a=1	
B: LET b=3	56 IF g=1 THEN LET g=2
29 GO TO 45	60 FOR h=j TO O STEP -1
N2. I P	63 IF g=p AND h=6 THEN LET i=
O 32 PRINT AT 0,01 PAPER 01 INK	
ZX COMPUTING APRIL/MAY 1984	

65 IF g=e AND h=B THEN LET i= i+50: GO SUB 2100 70 IF g=z AND h=12 THEN LET i =i+50: GO SUB 1980 71 IF g=s AND h=10 THEN LET i =1+50: GO SUB 2050 80 PRINT AT 9, h; INK 0; "CD ": BEEP .009,40: BEEP .009,20: PRIN T AT g, h; INK O; "GE " 150 IF h=2 THEN LET i=i+50: GO TO 902 185 IF r>=m AND r x THEN LET j =22: LET r=r+60: GO TO 2899 187 IF r>=k AND r u THEN LET j =16: LET r=r+60: GO TO 3300 188 IF r>=g AND r (n THEN LET j =10: LET r=r+60: GO TO 3500 190 IF r>=d THEN GO TO 1500 195 IF i>=1000 AND i<=1050 THEN LET i=i+100: LET t=t-1: BEEP 1 ,0: BEEP 1,10: BEEP 1,-10: GO TO 888 200 IF INKEYS="0" THEN GO SUB 8997 210 IF g=a AND h=b+1 THEN LET i=i+100: LET t=t-1: GO TO 882 211 IF g=a+1 AND h=b+1 THEN LE T i=i+100: LET t=t-1: GO TO 882 255 LET a=a+(INKEY\$="6")-(INKEY \$=*7*) 275 IF a(2 THEN LET a=2 310 IF a)19 THEN LET a=19 320 IF a(1 THEN LET a=1 350 PRINT AT a, b; INK 1; "M"; AT a+1,b;"Q";AT a-1,b;" ";AT a+2,b; . . 880 NEXT h 881 GO TO 50 882 REM MUNCHER HITS TO YOU**** 883 PRINT AT a, b; INK 2; FLASH 1; "M"; AT a+1, b; INK 2; FLASH 1; " 0. 884 FOR 1=30 TO -20 STEP -3 885 BEEP .009,1: NEXT 1 888 GD SUB 30 889 IF t=3 THEN PRINT AT 12,01 ";AT 13,0;" " 891 IF t=2 THEN PRINT AT 8,0;" "IAT 9,01" " 893 IF t=1 THEN PRINT AT 4,0;" "IAT 5,01" " 895 IF t=0 THEN GO TO 4200 896 PRINT AT g,hi" " 900 GO TO 50 901 REM MUNCHER GETS FRUIT***** 902 FOR 1=45 TO 0 STEP -3 903 BEEP .009,1: NEXT 1 905 PRINT AT 9, h! " 910 GO SUB 30

915 GO TO 50 969 REM DATA FOR GRAPHICS***** 970 FOR u=0 TO 143 980 READ a: POKE USR "a"+u,a 990 NEXT u 1000 DATA 126,126,126,60,126,102 ,198,231 1100 DATA 0,0,0,0,16,28,255,224 1104 DATA 40,127,255,15,31,63,10 0,8 1110 DATA 1,226,244,248,240,240, 32,64 1120 DATA 0,224,240,255,240,240, 32,16 1130 DATA 0,0,40,127,255,BIN 101 01111,255,127 1141 DATA 40,127,255,255,255,127 ,4,2 1150 DATA 4,107,107,28,62,62,62, 28 1155 DATA 12,8,110,255,255,126,6 0,24 1156 DATA 0,0,0,224,240,248,244, 226 1157 DATA 0,12,4,15,15,31,47,71 1159 DATA 0,96,32,254,255,BIN 11 110101,255,254 1160 DATA 60,255,90,60,36,255,18 9,189 1161 DATA 1,30,58,118,238,220,24 8,112 1165 DATA 8,8,24,36,102,255,255, 102 1170 DATA 0,0,0,0,0,0,204,0 1175 DATA 189,189,60,102,102,102 , 36, 231 1180 DATA 60,255,58,63,60,62,127 ,127 1200 RETURN 1290 REM INTRODUCTION********* 1291 BORDER 7: PAPER 7: CLS 1292 IF INT (PEEK 23658/8)=2*INT (INT (PEEK 23658/8)/2) THEN GO TO 1294 1293 GO TO 1295 1294 POKE 23658, PEEK 23658+8 1295 PRINT AT 10,0; DO YOU WISH TO HAVE INSTRUCTIONS Y / N" 1296 IF INKEYS="N" THEN CLEAR : GO TO 1390 1297 IF INKEY = "Y" THEN CLEAR : GO TO 1299 1298 GO TO 1296 1299 PRINT AT 0,0; INK 2; ******************************** "¥ ";AT 9,0; INK 2;

AT 18,0; INK 2; ******************************** 1300 PRINT AT 2,0; INK 1; "Stop the MUNCHERS eating your fruit You have four lives you will lose one of these for ever y1000 the MUNCHER score's, You will also lose one live if you collide with the MUNCHER: * 1310 PRINT AT 11,0; INK 1; "There are four stage's each mor edifficult than the last The stage's will repeat with every 1000 points you score:" 1349 PRINT AT 20,5; INK O; FLASH 1; "PRESS 'C' TO CONTINUE" 1350 PAUSE 50 1351 PRINT AT 20,0; INK 1; "M"; AT 21.0; INK 1;"Q": PAUSE 50: PRIN T AT 20,0; INK 1; "R"; AT 20,1; IN K 1; "B"; AT 21,0; INK 1; "A"; AT 20 ,21* PPPPPPPPPPPPPPPPPPPPPPPPPPP ": BEEP .09,0: BEEP .09,10 1353 PRINT AT 20,1;* ";AT 20,0; INK 1; "M"; AT 21,0; INK 1; "Q": PAUSE 20 1360 IF INKEYS="C" THEN PRINT A T 20,0; " ";AT 21,0; " ": GO TO 13 70 1362 GO TO 1349 1370 PRINT AT 2,0; INK 0; "Y ou will score '10' points for e ach MUNCHER you destroy '10' p oints if you shoot one of the f our fruits that will appear at r andom and a bonus of '60' for e ach stage you complete:* 1375 PRINT AT 11,0; INK 0; * As in the early stage's the MUNCHERS task is considerabley more difficult than your's he score's '50' for each fruit '50' if he get's past you and '100' if he hit's you" 1376 PRINT AT 21,5; INK 2; FLASH 11" PRESS 'P' TO PLAY " 1377 FOR a=29 TO 0 STEP -1 1378 PRINT AT 21, a; "CD ": BEEP . 09,26: PRINT AT 21,a; "GE ": BEEP .09,30 1384 IF INKEYS="P" THEN GO TO 1 390 1385 NEXT a 1386 PRINT AT 21,0;* 1388 GO TO 1376 1390 BORDER 4: PAPER 6: INK 1: C LS

1391 FOR a=0 TO 21 STEP 1 1392 PRINT AT a, O; INK O; GOOD LUCK GOOD LUCK ": BEEP .03,a 1393 NEXT a 1394 FOR a=21 TO 0 STEP -1 1395 PRINT AT a, 01" ": BEEP .03, a 1396 NEXT a 1397 PRINT AT 0,0; INK 7; PAPER O; CD RB"; AT 10,0; INK 0; PAPER 6; " PLEASE ENTER YOUR NAME"; AT 3 DOWN...6 FIRE. .0; " UP....7 ..0 . 1398 INPUT a\$ 1399 PRINT AT 10,0; " ";AT 3,0;" 1400 LET d=1000: LET m=260: LET x=311: LET k=500: LET u=551: LET g=800: LET n=851: LET i=0: LET r=0: LET t=4 1401 PRINT AT 4,0; "M"; AT 5,0; "Q" :AT 8.0; "M";AT 9.0; "Q";AT 12.0;" M";AT 13,0;"Q";AT 16,0;"M";AT 17 ,0;"Q" 1402 FOR a=1 TO 21 STEP 2 1403 PRINT AT a,1; INK 2;"I" 1405 NEXT a 1407 FOR a=2 TO 20 STEP 2 1409 PRINT AT a,1; INK 4; "H" 1410 NEXT a 1414 GO SUB 2090 1415 GO SUB 2000 1420 GO SUB 2050 1425 GO SUB 2100 1430 FOR a=0 TO 21 STEP 1 1450 GO TO 10 1499 REM RE-set stage's******* 1500 LET m=m+1000: LET x=x+1000: LET k=k+1000: LET u=u+1000 1510 LET d=d+1000: LET q=q+1000: LET n=n+1000 1513 FOR w=21 TO 1 STEP -1 1515 PRINT AT w, 14; PAPER 6;" ": BEEP .03, W 1520 NEXT W 1532 PRINT AT g,h; ";AT a,b;" ";AT a+1,b;" " 1535 GO TO 10 1980 REM RND FRUIT********** 1991 GD SUB 30 2000 LET z=INT (RND#19) 2001 BEEP .01,30 2005 IF z=0 THEN LET z=6 2006 IF z=1 THEN LET z=15 2010 PRINT AT z, 12; INK 1; "0" 2020 RETURN

2051 GO SUB 30 2060 LET S=INT (RND*19) 2065 BEEP .01,30 2070 IF S=0 THEN LET S=6 2075 IF s=1 THEN LET s=18 2080 PRINT AT 5,10; INK 4;"H" 2085 RETURN 2091 GD SUB 30 2092 LET p=INT (RND#19) 2093 BEEP .01,30 2094 IF p=0 THEN LET p=7 2095 IF p=1 THEN LET p=13 2096 PRINT AT p,6; INK O; "N" 2097 RETURN 2102 GO SUB 30 2104 LET e=INT (RND*19) 2106 BEEP .01,30 2108 IF e=0 THEN LET e=6 2110 IF e=1 THEN LET e=18 2112 PRINT AT e,8; INK 2:"I" 2114 RETURN 2499 REM BEEP STAGE GHANGE**** × 2500 FOR 0=-30 TO 50 STEP 2 2510 BEEP .05,0 2520 NEXT 0 2530 RETURN 2899 REM STAGE (2) ************* 2900 PRINT AT 21,10; INK 2; FLAS H 1; *STAGE 2* 2902 GD SUB 30 2930 GO SUB 2500 2940 PRINT AT 21,101* . 3000 PRINT AT 9, h; * * 3001 LET v=20 3002 FOR w=255 TO 200 STEP -1 3010 PLOT W, 0: INK 4: DRAW 0,167 : BEEP .009,-20 3020 NEXT W 3030 GO TO 50 3300 REM STAGE (3) ************ 3302 GO SUB 30 3305 PRINT AT 21,10; INK 2; FLAS H 1; "STAGE 3" 3306 GO SUB 2500 3309 PRINT AT 21,101* . 3310 PRINT AT 9, h! * 3320 LET v=14 3330 FOR w=200 TO 152 STEP -1 3340 PLDT W, 0: INK 4: DRAW 0,167 : BEEP .009,-20 3345 NEXT W 3350 GO TO 50 3500 REM STAGE (4) ************** 3510 GO SUB 30 3520 PRINT AT 21,10; INK 2; FLAS H 1; STAGE 4" 3530 GO SUB 2500 3540 PRINT AT 21,10; " "

3550 PRINT AT g,h; * * 3560 LET v=10 3570 FOR w=155 TO 120 STEP -1 3580 PLOT w, 0: INK 4: DRAW 0,167 : BEEP .009,-20 3590 NEXT W 3600 GO TO 50 4199 REM YOU LOSE *********** 4200 BORDER 4: PAPER 6: INK 0: C LS 4205 FOR f=0 TO -30 STEP -1 4206 BEEP .01,f 4207 NEXT f 4208 BEEP 1,0: BEEP 1,-30: BEEP 1,0: BEEP 2,-30 4210 PRINT AT 9,0; " HARD LUCK "; a\$; DO YOU " 4213 PRINT AT 12,0; " WHICH TO HA VE ANOTHER GO ... 'G' OR NOT ·····'N'* 4215 PRINT AT 0,0; PAPER 0;" 4218 GO SUB 30 4220 IF INKEYS="G" THEN GO TO 6 4230 IF INKEYS="N" THEN STOP 4240 GD TO 4220 4885 REM YOU SHOOT MUNCHER***** 4888 BEEP .009,20 4999 FOR 1=0 TO 48 STEP 6 5000 PRINT AT 9, h! INK 21 *KL*: B EEP .009,1 5005 NEXT 1 5006 PRINT AT 9, h; " " 5008 PAUSE 50: GO SUB 30 5009 PRINT AT a, b+1; * * 5010 GO TO 50 8888 REM YOU FIRE************* 8997 PRINT AT 9, h; INK 0; "FJ" 8998 PRINT AT a, b; INK 1; "RB"; AT a+1, b; INK 1; "A" 9000 LET c=b+2 9002 FOR c=b+2 TO v STEP 5 9006 IF a=p THEN LET r=r+10: GO SUB 2090 9007 IF a=e THEN LET r=r+10: GO SUB 2100 9008 IF a=s THEN LET r=r+10: GO SUB 2050 9009 IF a=z THEN LET r=r+10: GO SUB 1990 9010 PRINT AT a, c; INK O; "PPPPP" : BEEP .009,60 9021 PRINT AT a,c;" " 9022 NEXT C 9023 PRINT AT a, b+11 * 9025 IF a=g THEN PRINT AT a, b+1 ; INK 1; "B": LET r=r+10: GO TO 4 500

9030 RETURN



SPECTRUM UTILITY



Undergo a character change with the aid of Paul Matthews of Avon.

There are many occasions when an alternative set of characters is a very useful option — professional titles and Gothic style lettering for home programmed adventure games to name but two!

This program will allow you to redefine the entire character set and User Defined Graphics and to look at any RAM or ROM character at eight times the normal size. A simple machine code routine is used from within the program to copy the ROM character set into RAM. Notice that the program takes into account the memory size and makes appropriate RAMTOP changes with the CLEAR command.

Paul has made use of REM statements to explain the various sections of the program, you may leave these out of course, especially if working with 16K, but they are valuable when trying to debug any typing errors.

This is a good example of careful programming (although no doubt someone will find a way to crash it if they try) and Paul has taken great care to make it as idiot proof as possible. Should you accidentally (or otherwise) break the program, it is quite safe to RUN it to restart and you will not lose your redefined characters. When you are using the program be careful not to press '1' from the main menu in error, as this will wipe out all your special characters.

One very useful feature is that when using these redefined characters, SCREEN\$ will recognise them. If you use some as UDGs then, unlike the normal character system, SCREEN\$ can be used to detect collisions etc.

Variables used

p,	Start of RAM character
	set.
\$	INKEY\$ check.
1\$	Titles.
\$	INPUT check.
c.y.z	Used in enlarging
	characters.
1	Value of input, etc.
N,C	Data for drawing/input-
	ting characters.
,b,g	FOR-NEXT variables.

10 LET q= PEEK 23675+256* PEEK 23676: LET q=q-801 20 POKE 23609,20 40 CLEAR q 50 LET q= PEEK 23730+256* PEEK 23731: LET q=q+31 60 GO SUP 9000: GO SUB 9200 70 GO SUB 140: IF PEEK 23681 () 1 THEN LET is="1": GO TO 520 90 GO TO 400 90 STOP 100 POKE 23606,0: POKE 23607,60 110 RETURN 140 LET r=q/256: POKE 23606, (r-INT r) #256: POKE 23607, INT r-1 150 RETURN 390 REM ##### MENU ##### 400 BORDER 7: PAPER 7: INK 2: C LS . GO SUE 100 410 PRINT BRIGHT 1; INVERSE 1; INK 1; TAB 7; "CHARACTER CHANGE" ; TAB 31; " "; TAB 5; "@ 1983 Paul Matthews"; TAB 31;" " 420 PRINT ' TAB 14; INK 1; "MENU

430 PRINT ' TAB 10; INK 3; "CHAR ACTER SET" 440 PRINT '"1 Reset whole chara cter set."'"2 View a ROM charact er."'"3 View a RAM character." 450 PRINT "4 Change a character ."'"5 Reset just one character." 460 PRINT ' INK 3; TAB 5; "USER DEFINABLE GRAPHICS" 470 PRINT '"6 View a UDG. "'"7 C hange a UDG." 480 PRINT INK 3;'"8 A Complete view."'"9 LOAD/SAVE Routines." 490 INK O: PRINT #0; BRIGHT 1; INK 7; PAPER 4; TAB 5; "Input you r choice now..."; TAB 31;" " 500 LET is= INKEYs : IF is< CHR \$ 49 OR 1\$> CHR\$ 57 THEN GO TO 500 520 BEEP .1, CODE 1\$-64 530 IF is="1" THEN LET a= USR (q-30): POKE 23681,1: GO TO 400 540 IF is="2" OR is>"5" THEN G O SUP 100: GO TO 560

SPECTRUM UTILITY

550 GO SUB 140 560 CLS : LET g\$=("CHARACTER SE T" AND i\$("6")+("USER DEFINABLE GRAPHICS" AND (1\$="6" OR 1\$="7"))+("A COMPLETE VIEW" AND i\$="8") +("LOAD/SAVE ROUTINES" AND is="9 ") 570 PRINT INK 3; AT 0,15-(LEN q\$/2);q\$'' 580 GO SUB ((VAL 1\$) #200+600) 600 PRINT #0; INK 1; "Press ENTE R for Menu, else same." 620 IF INKEYS ="" THEN GO TO 620 630 IF INKEYS = CHR\$ 13 THEN BEEP .1,12: GO TO 400 650 GO TO 520 690 STOP 700 REM ###DRAW A BOX### 710 PLOT 128,128 720 INK 1: DRAW 64,0: DRAW 0,-6 4: DRAW -64,0: DRAW 0,64 740 INK O: RETURN 800 REM ###ENLARGE CHARACTOR### 810 LET z=w: LET y=128 820 INK 1: PRINT TAB 16; 830 LET x= INT (z/y): PRINT CH R\$ 164;: IF x=1 THEN PRINT CHR \$ 8; """:: LET z=z-y 850 LET y=y/2: IF y(1 THEN INK O: BRIGHT O: RETURN 860 GO TO 830 1000 REM ##LOOK AT CHARACTERS## 1010 INPUT "View Which ROM Chara cter? ";a\$: LET a= CODE a\$: IF a (32 OR a)127 OR LEN a\$ () 1 THE N GO TO 1010 1020 LET a=(a-32) *8+15616 1030 GO SUB 700 1040 FOR f=1 TO 16: PRINT a\$;" " :: NEXT f 1060 PRINT ''"Code:" 1070 FOR f=a TO a+7: LET w= PEEK f: PRINT 'f; "=";w;: GO SUB 800: NEXT f 1080 PRINT '': FOR f=1 TO 16: PR INT a\$;" ";: NEXT f 1090 RETURN 1200 REM ##AS 1000 BUT IN RAM## 1210 INPUT "View Which RAM Chara allchan

cter? ";a\$: LET a= CODE a\$: IF a (32 OR a)127 OR LEN a\$ () 1 THE N GO TO 1210 1220 LET a=(a-32) #8+0 1230 GO TO 1030 1400 REM ###CHANGE CHARACTER### 1420 INPUT "Character to be chan ged...";a\$ 1430 LET a= CODE a\$: IF a>127 OR a(32 OR LEN a\$)1 THEN GO TO 1 420 1440 PLOT 128,152: GO SUB 720: L ET c=(a-32) *8+q 1460 FOR f=c TO c+7: LET w= PEEK f: PRINT 'w;: PRINT TAB 10;" " AND f/2= INT (f/2);a\$;: GO SUB 800: NEXT f 1480 PLOT 128,80: GO SUB 720 1500 PRINT INK 3; "New code:";: FOR f=0 TO 7 1510 INK 2: INPUT W: IF W(O OR W >255 OR W <> INT W THEN GO TO 1510 1520 POKE c+f, w: PRINT 'w; TAB 1 0; " " AND f/2= INT (f/2);a\$;: GO SUB 800 1530 NEXT 4 1540 PRINT '': FOR f=1 TO 16: PR INT CHR\$ a; " ";: NEXT f 1550 RETURN 1600 REM ##RESET A CHARACTER## 1620 INPUT "Character to be rese t...";a\$ 1630 LET a= CODE a\$: IF a>127 OR a(32 OR LEN a\$>! THEN GO TO 1 620 1640 PLOT 128,152: GO SUB 720: L ET c=(a-32) *8+q: LET a=(a-32) *8+ 15616 1650 FOR b=1 TO 2 1660 FOR f=0 TO 7: PRINT ';: LET W= PEEK (c+f): IF f=0 OR f=7 TH EN PRINT TAB O;: FOR g=1 TO 5: PRINT as; " ";: NEXT g 1670 GO SUB 800: NEXT f 1680 IF b=1 THEN FOR g=0 TO 7: POKE (g+c), PEEK (g+a): NEXT g: PRINT AT 7,2; "WAS: "; AT 10,0: P LOT 128,80: GO SUB 720 1690 NEXT b: PRINT AT 16,2; "NOW . * 1700 RETURN 1800 REM ###LOOK AT UDG### 1810 INPUT "UDG to be viewed..." ; a\$: LET a= CODE a\$: LET a=a+(79 AND a>64 AND a(91)+(47 AND a)95 AND a(123): IF a(144 OR a)164 0 R LEN a\$ <> 1 THEN GO TO 1810 1820 GO SUB 700: FOR f=1 TO 16:

SPECTRUM UTILITY

4 0

PRINT CHR\$ a; " ";: NEXT f 1830 PRINT '''UDG Code:" 1840 LET c= USR a\$ 1950 FOR f=0 TO 7: LET W= PEEK (f+c): PRINT 'w;: GO SUB 800 1860. NEXT f: PRINT '' 1870 FOR f=1 TO 16: PRINT CHR\$ a;" ";: NEXT f 1880 RETURN 2000 REM ###CHANGE UDG### 2010 INPUT "UDG to be changed .. " :a\$; LET a= CODE a\$: LET a=a+(79 AND a)64 AND a(91)+(47 AND a)96 AND a(123): IF a(144 OR a)163 T HEN GO TO 2010 2020 LET c= USR a\$(1): PLOT 128, 152: GO SUB 720: FOP f=0 TO 7 2030 LET W= PEEK (f+c): PRINT 'W ; TAB 10; " " AND f/2= INT (f/2); CHR\$ a:: GO SUB 800: NEXT f 2040 PRINT INK 2; '"New UDG Code : " ; 2050 PLOT 128,80: GO SUB 720 2060 FOR f=0 TO 7: INK 2: INPUT W: IF W(O OR W)255 OR W () INT W THEN GO TO 2060 2070 POKE (f+c), w: PRINT 'W; TAB 10; " " AND f/2= INT (f/2); CHR\$ at: GO SUB 800: NEXT f 2080 PRINT '': FOR f=1 TO 16: PR INT CHR\$ a; " ";: NEXT f 2090 RETURN 2200 REM ###A COMPLETE VIEW### 2210 PRINT "ROM CHARACTER SET: "; 2220 INK 0: FOR g=1 TO 2 2240 FOR b=1 TO 6: PRINT : FOR f =0 TO 14: PRINT " " AND (b/2= IN T (b/2) AND f=0); CHR\$ ((b*15)+f +17); " ";: NEXT f: NEXT b 2250 PRINT TAB 101: FOR f=122 T 0 127: PRINT CHR\$ f; " ";: NEXT 2260 IF g=1 THEN INK 2: PRINT ' "RAM CHARACTER SET: ";: GO SUB 14 2270 NEXT 9 2280 GO SUB 100 2290 INK 3: PRINT '"USER DEFINAB LE GRAPTICS: ": FOR f=144 TO 164 2300 PRINT CHR\$ f; "; CHR\$ 23+ CHR\$ 11+ CHR\$ 0 AND f=159; 2310 NEXT f 2330 RETURN 2400 REM ##LOAD/SAVE ROUTINES## 2410 PRINT INK 1;' "A... Save New Character set. "'"B. . Save User D efinable Graphics. "''"C...Save Th is Program." 2430 PRINT INK 2; ''"D. Load a C

haracter Set. "'' "E..Load User De finable Graphics. "'"F..Load Any Program. " 2450 LET a\$= INKEY\$: LET a= COD E a\$: LET a=a-(32 AND a)96 AND a (103): IF a(65 OR a)70 THEN GO TO 2450 2460 LET b=3+(1 AND a>67)+((a-65) #2): PRINT AT b, 0; INK 8; FLAS H 1: OVER 1: TAB 7 2470 GO SUB (3000+((a-65) *100)) 2480 IF INKEY\$ ="n" OR INKEY\$ ="N" THEN GO TO 2480 2490 RETURN 3000 SAVE "Char. Set" CODE d.768 3020 PRINT AT 20,10; "VERIFY ? (Y/N) ": LET as= INKEYs 3030 IF a\$="n" THEN GO TO 3080 3040 IF a\$ () "y" THEN GO TO 30 20 3050 PRINT AT 20,2; "Rewind Tape and Press Play."; AT 19,0: IF a <> 67 THEN VERIFY "" CODE 3060 IF a=67 THEN VERIFY "" 3080 RETURN 3100 SAVE "U.D.G.'s" CODE (q+769),168 3120 GO TO 3020 3200 LET as="y": SAVE "Character . * LINE 1 3220 GO TO 3020 3300 PRINT AT 18,1; "Connect ear plug & start tape."; 3310 LOAD "" CODE q 3330 RETURN 3400 PRINT AT 18,1; "Connect ear plug & start tape."; 3410 LOAD "" CODE (g+769) 3430 RETURN 3500 PRINT AT 18,12; FLASH 1;"B YE BYE. * 3510 PRINT #1; "Press any key & t hen start tape." 3520 LOAD "": RUN 8999 STOP 9000 REM ###SET UP UDG's### 9010 RESTORE 9000: FOR f=0 TO 7: READ a: POKE USR "u"+f.a 9020 NEXT f: RETURN 9030 DATA 128, 128, 128, 128, 128, 128, 12 8,128,255 9200 RESTORE 9200: LET r=g/256 9210 FOR f=(q-30) TO (q-30)+11: READ a: POKE f, a: NEXT f: RETURN 9220 DATA 17, (r- INT r) #256, INT r, 33, 0, 61, 1, 0, 3, 237, 176, 201 9990 STOP 9999 GO SUB 100: POKE 23609.0

1K ZX81PROGRAMS

1K wonders to amuse and confuse!

The 1

We continue with our policy of providing something for everyone with this selection of 1K programs. Although memory limitation prevents sophisticated error trapping and user friendliness, these programs show what can be achieved in 1K using BASIC. For the programmer with more RAM at his disposal they provide skeleton programs for development and they are good for the beginner as exercises, usually involving efficient, tight programming in order to RUN in 1K.

dollar sign, in which case the screen is SCROLLed twice, and

a new line is started. When typ-

ing in your own Z\$, you must

remember to finish each line

with a dollar sign or the program

will terminate with error code 5.

ends the line. If performing the

latter, you must change the 13 in line 20 to the code of the new

SCROLLing the screen it takes a

long time to clear, so it is advisable to go into fast before ex-

ecuting a CLS. Note that after

the word 'enhance' in line 5,

TELETE

Unfortunately,

there are two spaces.

character.

You can rename the string and change the character which

after

Teletext D Wishart

This is a routine which is intended to be incorporated into a larger program, but it will run on its own. It gives a printout similar to that of a teletext printer and can be used to animate instructions or information. The amount of memory used depends on the length of Z\$ but, for a rough guide, the printed program will just fit into 1K without the REM statements.

The principles it works on is quite simple. It prints out the characters of the string Z\$ one by one, unless the character is a

1 REM TELETEXT

```
5 LET 25="
```

XT\$\$ THIS IS A ROUTINE WHICH GI VES A\$ PRINTOUT SIMILAR TO TEL ETEXT.IT\$CAN BE USED TO ENHANCE THE LOOKS\$ OF INSTRUCTIONS E.

```
T.C."
```

6 LET 2=2+***

```
HE END$$"
```

10 SCROLL 15 FOR I=1 TO LEN Z\$ 20 IF CODE Z\$(I)=13 THEN GOTO 50 25 PRINT Z\$(I); 30 NEXT I

- 35 STOP 50 SCROLL
- 55 SCROLL
- 60 NEXT I
- TO PEN BY D UTCUAD
- 70 REM BY D. WISHART

Air strike Barry Curtis

Scramble, scramble, you are in the suicidal position of piloting your missile into the helicopters

(black squares). Using auto control keys 6 to go down and 7 to go up you have one minute in which to succeed. Good luck Biggles!

10 LET A=0
20 LET B=10
30 LET C=A
40 LET D=B
50 LET S=A
55 LET E=430
60 CLS
70 IF A=32 THEN LET A=0
BO IF B=21 THEN LET B=0
85 IF C=21 THEN LET C=0
90 PRINT AT B,A; ">>>"
100 PRINT AT C, D; ".
110 IF CCOB OR DCOA+5 THEN GOTO
140
115>PAUSE 20
120 LET S=S+1
130 PRINT "HIT SCORE=";S
140 LET C=C+1
145 LET E=E-2
150 LET A=A+1
160 IF E=0 THEN PRINT "YOU HAV
RUN OUT OF", "TIME.SCORE=";S
170 IF E=0 THEN STOP
180 LET B=B-(INKEY="?")+(INKEY
s=*6*)
190 GOTO 60

Homeward bound G Rigby

A very simple but irritatingly difficult game in which the object is to guide the multiplication sign (*) left and right as it travels up the screen so that it arrives home on the addition sign (+).

The "*" moves up the screen automatically and you use keys Z and M to guide it left and right. The "+" is positioned randomly at the top of the screen and the " * " is positioned at the bottom and starts moving immediately.

If you manage to reach the "+" then a message is displayed and your score increased, to continue press any key. If you fail then your score is displayed and you will have to re-run the program for another game.

1K ZX81PROGRAMS



```
1 LET C=0
   2 LET D=20
   3 CLS
   4 LET A=INT (RND#20)
   5 LET B=INT (RND#20)
   6 PRINT AT 1, B; "+"
   7 PRINT AT D,A; ***
   8 LET D=D-1
   9 LET A=A+(INKEY#="M")-(INKEY
$="Z")
  10 IF D=1 AND A=B THEN GOTO 13
  11 IF D(1 THEN GOTO 17
  12 GOTO 7
  13 LET C=C+1
  14 PRINT "MISSION ACHIEVED"
  15 PAUSE 1E4
  16 GOTO 2
  17 PRINT *SCORE: *;C
  18 STOP
```

Fox and hounds David Glover


A two player game in which one player is the fox (O) and the other the hounds(*). The hounds start and moves are made by entering the position of the piece to be moved and the position to which you wish to move. This is entered as a four character input: eg 1A2B will move the piece on square 1A to square 2B. Each player gets one move only per turn, and moves should be on the white squares.

The aim of the game is to be the first player to reach the opposite side of the board. Jumping is not allowed and the fox may move back or forward whilst the hounds can only move forward. All the four



hounds must be at the edge of the board for them to win.

Tactical hint: If you are the hounds, try and keep in an unbroken line so forcing the fox to retreat until all your hounds can reach the side of the board. If you are the fox, try and force the hounds to leave a space where you can slip through.



```
1 SAVE "F"
   2
    LET A=1
    LET B=8
   3
    LET D=2
   4
    LET E=36
   5
    LET I=3
   6
    LET J=4
   7
  10 PRINT *
              ABCDEFGH"
 50 FOR Z=A TO B STEP D
 60 PRINT AT Z, A;Z;"
  70 NEXT Z
 80 FOR Z=A TO B STEP D
 90 PRINT AT Z+A, A; Z+A; "
 100 NEXT Z
 105 PRINT AT A. D: "*"; AT A. J: "*"
;AT A, D+J; "*";AT A, B; "*";AT B, A+
J; "O"
110 GOSUB 170
 120 PRINT AT F,G; " ;AT H,K; **
130 GOSUB 170
 140 PRINT AT F,G; " ;AT H,K; "0"
 150 GOTO 110
170 INPUT A$
 180 LET F=VAL A#(A)
 190 LET G=CODE A$(D)-E
200 LET H=VAL A$(I)
210 LET K=CODE A$(J)-E
230 RETURN
```

Union Jack D Ibrahim

Q

This nifty little program displays a simple graphic representation of the Union Jack; a patriotic program which uses the PLOT function efficiently.

I know that we have a lot of readers throughout the world and it would be nice if we were sent a selection of flag programs (for either machine) — you could then make your own "flags of the world" collection.



1	REM UNION JACK
3	FOR I=3 TO 40
5	PLOT 1,40
7	PLOT I,43-I
10	PLOT I,3
11	PLOT I,22
	PLOT 3, I
	PLOT 40, I
32	PLOT 22, I
33	PLOT I, I
35	NEXT I
36	PRINT AT 2,26; "GOD", AT 7,26
SAL	/E", AT 12, 26; "THE", AT 17, 26;
UEE	EN*
40	PAUSE 150
45	CLS
50	GO TO 3

1KZX81PROGRAMS

Apple catcher A Murray

Apples are abundant this year! You don't have to pick them, just catch them as they fall from the trees. However, life is never that simple and every now and then a carelessly rolled barrel passes your way over which you will have to jump.

Key 1 moves you left and key A moves right, to jump press key P. The best way to jump is to hold P down until the barrel passes; should you find yourself suspended in mid air press P once more to descend. You cannot catch apples while jumping.

You score one point for each apple caught and the game ends when you miss three apples or you are hit by a barrel. Who said 'an apple a day....'.



20 LEI X=INI (KND#B)+2
40 PRINT AT A, B; CHR\$ 130; CHR\$
9; AT A+1, B; CHR\$ 128; AT A+2, B; CHR
\$ 130
50 PRINT AT C,X; "O"
60 PRINT AT 20, D; CHR\$ 136
70 LET D=D-I
80 LET C=C+I
90 LET B=B+(INKEY\$="A")-(INKEY
\$="1")
100 IF C=CODE "+" THEN LET E=E
+I
110 IF C=CODE "+" THEN GO TO 1
0
120 IF E=3 THEN GO TO 300
130 IF A=18 AND B=D+I THEN GO
TO 300
140 IF INKEYS="P" THEN LET A=A
-1
150 IF A=16 THEN LET A=18
160 IF C=19 AND A+I=19 AND X=B+
I THEN LET S=S+I
170 IF C=19 AND A+I=19 AND X=B+
I THEN GO TO 10
180 CLS
190 GO TO 40
300 PRINT AT 10,20; "SCORE="15

ENTER CANNER CAN

OFFICIAL ACORN DEALER & BBC INFORMATION CENTRE FOR STAFFORDSHIRE SEND 50p FOR FULL CATALOGUE. 24 THE PARADE, SILVERDALE, NEWCASTLE-UNDER-LYME STAFFS. ST5 6LQ TEL. 0782 636911

BAZ'S BARGAIN BASEMENT

SPECTRUM RADIO/AMPS

Doubles as a 3 Band Radio (with C.B.) and Boosts your Beep

Only £6.95 + £1.00 p + p

BBC SPARES

Computer cables and leads for various computers. Send S.A.E. for full list. TIME WARP

For the 48K Spectrum and the Commodore 64 Only £6.95 inc p · p

Cheque payable to "Cabsoft" Memotech version available soon!

COMPUTER

COMPUTER

SPECTEL

Enables your **48k Spectrum** to store 500 names and telephone numbers for instant recall. **Software only £9.95**

TRONI


HARDWARE

Only £29.95

Enables you to Auto-dial and redial (simple connection requires Telecom approval).

Cheques payable to "Jaytronics

SPECTRUM PROGRAM



A valuable program to impress your teacher from Paul Bates of Walsall.

This program will plot graphs from given information in one of several styles and can be reused without reentering the data in each of the plotting modes. It is Menu driven and simplicity itself to use. Graph it! can be used to display results from any type of data gathering exercise.

The program itself occupies about 5K and is entirely in BASIC. The Menu has six options:

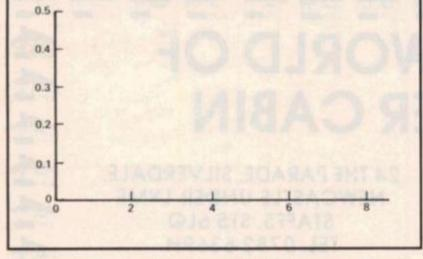
- Enter data 1)
- 2) Choose dot character
- Choose plot type 3)
- 4) Draw graph
- **Regression analysis** 5)
- 6) Quit program

will then be cleared and you will be asked to define the X and Y tic mark intervals. For example:

X data ranges from 1 to 7.6 Y data ranges from 0 to 0.5

X min = 0Xmax = 8X tic mark = 2 Y min = 0 Y max = 0.5Y tic mark = 0.1

Beware of setting too small a value for tic mark interval, eg 0.5 for X axis - this would leave the X axis looking rather crowded. After data entry you will be offered a print out of the data pairs entered.



OPTION 1 On selecting this option you will first be asked to enter the number of data pairs. The data pairs are then entered with the screen displaying the data pair to be entered next. After data entry you will be asked to give:

1)	A graph title	(Maximum
	An X axis title	10
21	A V aula sista	abarastarat

A Y axis title characters)

You will then be asked for data to define the axes (this could have been done automatically using a bubble sort of data, but I prefer to define my own values to give a neat result). Enter X min, X max Y min, Y max as prompted. The screen

OPTION 2 Gives the choice of .* or + to portray the data points on the graph (see print out).

OPTION 3 Gives you the choice of a point only plot or having the points joined by straight lines (see print out).

OPTION 4 Draws the graph and can be used as many times as necessary after entering data (eg to change options 2 or 31

(NOTE If options 2 and 3 are not set the default values give a point only print out, using a full stop to denote data position.)

You will now be asked if you want a copy after which you will return to the Menu.

OPTION 5 Produces a table giving linear regression equation. This gives the equation of a straight line which best fits the data points entered. (This works over all the data points entered.) The regression coefficient r indicates the goodness of fit.

r=0 data does not follow a

A few words . . .

r = 1 perfectly fits equation determined

linear relationship

r values above 0.7 can be said to be a good indication of linear behaviour.

Escapes from pro-**OPTION 6** gram giving a STOP report.

Here is a breakdo	
the more importa	nt lines in the
program:	
20-140	Sets up Menu
1000-1600	Enter data option
2000-2140	Character option
3000-3080	Plot option
4000-4040	Draws axes
4040-4320	Plots tic marks and numbers axes
4330-4420	Plots Y axis title vertically
4420-4520	Plots points
4700-4760	Routine to join points by straight lines
4800-4830	Asks if copy wanted
5000-5300	Linear regression

Variables

X min

X max

Y min

Y max

A

В

C

D

E

F

G

The main variables used are:

Number of data points


Menu option

- A\$ Graph title X axis title Y axis label B\$ C\$ D\$ Copy of data ?
- E\$ Copy of graph ?

Data pair

X(I) X value Y(I) Y value

- Dot character value
- H Plot choice
- Y values for plotting 0 P
- X values for plotting
- X tic mark interval Z
 - Y tic mark interval



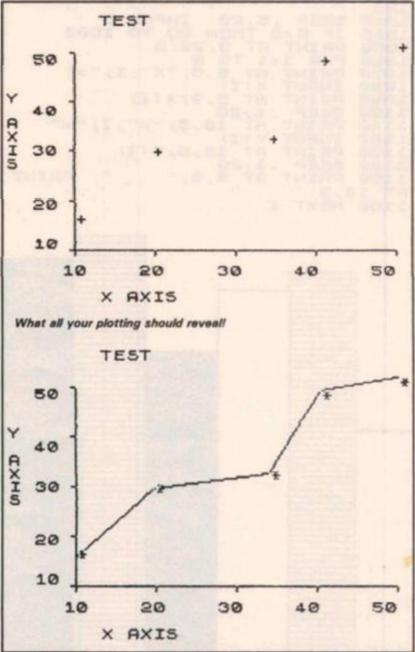
SPECTRUM PROGRAM

Ligo Border 3: PAPER 6: INK 1: C 1: PORT AT 12,1; "GRAPH TITLE 1: PORT AT 12,2; "GRAPH TITL	CALCULATION OF THE OWNER OWNER OF THE OWNER	
11 PONCE 230559.8 12 PARTY AT 2,212 12 PARTY AT 2,212 12 PARTY AT 12,212 12 PARTY AT 12,212 12 PARTY AT 14,112 12 PARTY AT 15,213 12 PARTY AT 16,213 12 PARTY AT 16,213 12 PARTY AT 16,213 12 PARTY AT 16,213 12 PARTY AT 10,213 12 PARTY	10 BORDER 3: PAPER 6: INK 1: C	1170 PRINT AT 12,1; "GRAPH TITLE
Cost print at 7,2; "2-CHOOSE DOT COST PRINT AT 14,15; "4-NAT 14,15; "4-XIIS LABEL COST PRINT AT 12,2; "4-DRAW GRAPH SO PRINT AT 13,2; "5-REGRESSION ANALYSIS" PART AT 16,15; CS PART AT 20,11; "2-HAXE" 1300 PRINT AT 16,15; CS PART AT 20,11; "2-HAXE" 1300 PRINT AT 16,15; CS PART AT 20,11; "2-HAXE" 1300 PRINT AT 16,15; CS PART AT 20,15; CS 1300 PRINT AT 16,15; CS PART AT 20,15; CS 1300 PRINT AT 16,15; CS PART AT 20,15; CS 1300 PRINT AT 16,25; CS 1400 PRINT AT 10,25; CS 1400 PRINT AT 2,2; "X-TIC HARK IN 1400 PRINT AT 10,25; CS 1400 PRINT AT 2,2; CS 1400 PRINT AT 2,2; CS 1400 PRINT AT 10,25; CS 1400 PRINT AT 10,25; CS 1400 PRINT AT 2,2; CS 1400 PRINT AT 5,3; "PRINT 1100 PRINT AT 10,5; "PRINT 1100 PRINT AT 10,15; "PRINT 1100 PRINT	11 POKE 23658,8 20 PRINT AT 1,3;" GRAPH IT- C PAUL BATES "	1190 PRINT AT 12,14;A\$ 1200 PRINT AT 14,1;"X-AXIS LABEL
Typer Aint at 13,2;"4-DRAW GRAPH " 70 PRINT AT 13,2;"4-DRAW GRAPH BS60 PRINT AT 13,2;"5-REGRESSION 1260 PRINT AT 12,2;"5-REGRESSION 1260 PRINT AT 12,2;"7-HILL 1260 PRINT A	50 PRINT AT 7,2; "2-CHOOSE DOT CHARACTER"	1220 PRINT AT 14,15;8\$ 1230 PRINT AT 16,1; "Y-AXIS LABEL
<pre>" 00 PRINT AT 13,2; "S-REGRESSION BABLYSIS" AT 18,2; "G-OUIT PROGR 1200 PRINT AT 15,2; "G-OUIT PROGR 1200 PRINT AT 15,2; "G-OUIT PROGR 1200 PRINT AT 15,2; "G-OUIT PROGR 1200 PRINT AT 16,2; "G-OUIT PROGR 1200 PRINT AT 10,2; "G-OUIT PROGR 1200 PRINT AT 10,3; "G-OUIT 10 1200 PRINT AT 10,1; "G-OUIT 10 1200 PRINT AT 13,2; "OPTION 1; "G-OUIT 10 1200 PRINT AT 13,2; "OPTION 1; POI 1300 PRINT AT 12,2; "OPTION 1; POI 1300 P</pre>	TYPE"	1240 INPUT CS
90 PRINT AT 15,2;"S-OUIT PROGR 120 PRINT AT 15,1;"ENTER OPTION 130 PRINT AT 18,12;"X-MAX=" 130 PRINT AT 28,11;"Y-MAX=" 130 PRINT AT 28,12;"Y-MAX=" 130 PRINT AT 18,2;"Y-MAX=" 130 PRINT AT 18,2;"Y-MAX=" 130 PRINT AT 19,2;"Y-MAX=" 130 PRINT AT 19,2;"Y-MAX=" 130 PRINT AT 19,2;"Y-TIC MARK IN 130 PRINT AT 19,2;"Y-TIC MARK I 140 PRINT AT 19,2; "Y-TIC MARK I 140 PRINT AT 19,2; INVERSE 1; F 140 PRINT AT 19,2; INVERSE 1; F 140 PRINT AT 19,9; '''''''''''''''''''''''''''''''''''	80 PRINT AT 13,2; "5-REGRESSION	1260 PRINT AT 18,1;"X-MIN=" 1270 INPUT C
100 PRINT AT 18,31" PRINT AT 18,310 PRINT AT 18,310 120 PRINT AT 18,31" PRINT AT 20,11" PHINE" 130 PRINT AT 20,11" PHINE 130 PRINT AT 20,11" PHINE" 130 PRINT AT 5,21" PHINE PHINE" 130 PRINT AT 5,21" PHINE PHINE PHINE 130 PRINT AT 10,21" PHINE PHINE 130 PRINT AT 5,21" PHINE PHINE 1440 PRINT AT 5,21" PHINE 1440 PRINT AT 5,21" PHINE 1440 PRINT AT 10,21" PHINE 1440 PRINT AT 11,21" PHINE PHINE 1440 PRINT AT 5,21" PHINE 1440 PRINT AT 5,21" PHINE 1440 PRINT AT 5,21" PHINE 1440 PRINT AT 5,21" PHINE 1440 PRINT AT 11,21" PHINE PHINE 1450 PRINT AT 12,2" PHINE PHINE 1450 PRINT AT 12,2" PHINE PHINE 1500 PRINT AT 11,2" PHINE PHINE 1500 PRINT AT 12,2" P	90 PRINT AT 15,2; "6-QUIT PROGR	1290 PRINT AT 18,12; "X-MAX=" 1300 INPUT D
1300 IF Z\$,"6". THEN GO TO 110 130 IF Z\$,"6". THEN GO TO 120 130 IF Z\$,"06, I Z\$ 150 IF A=0 THEN GO TO 120 150 IF A=0 THEN GO TO 120 160 IF A=0 THEN GO TO 150 160 IF A=0 THEN GO TO 1500 160 IF A=1 TO S,"X", I;"=" 160 IF A=1 TO S,"X", I;"=" 110 IF A=0 THEN S, I', I''', I'''''''''''''''''''''''''	100 PRINT AT 18,1; "ENTER OPTION -0 RETURNS TO MENU"	1320 PRINT AT 20,1; "Y-MIN="
1000 BORDER'2." PAPER 1: INK 7: C 15 1010 DIH B(50); DIH X(50); DIH Y 1410 INPUT Y 1410 INPUT Y 1410 INPUT Y 1410 PRINT AT 1,5;" 1005 LET G-0; LET H=0 1005 PRINT AT 5,2;"NO.OF DATA PA 1005 PRINT AT 5,2;"NO.OF DATA PA 1006 PRINT AT 5,2;"NO.OF DATA PA 1006 PRINT AT 5,2;"NO.OF DATA PA 1006 PRINT AT 5,2;"NO.OF DATA PA 1007 PRINT AT 10,2;" 1008 PRINT AT 5,9;"N'; I;"=" 1009 PRINT AT 5,9;"N'; I;"=" 1100 PRINT AT 10,5;"Y'; I;"=" 1100 PRINT AT 5,9;" "; PRINT 1100 PRINT AT 10,0;" PRINT AT 10,0;" PRINT AT 10,0;" PRINT PRINT AT 10,0;" PRINT	120 IF Z\$ "6" THEN GO TO 110 125 IF Z\$ ="6" THEN STOP	1340 PRINT AT 20,7;E 1350 PRINT AT 20,12; "Y-MAX="
1000 BORDER'2." PAPER 1: INK 7: C 15 1010 DIH B(50); DIH X(50); DIH Y 1410 INPUT Y 1410 INPUT Y 1410 INPUT Y 1410 PRINT AT 1,5;" 1005 LET G-0; LET H=0 1005 PRINT AT 5,2;"NO.OF DATA PA 1005 PRINT AT 5,2;"NO.OF DATA PA 1006 PRINT AT 5,2;"NO.OF DATA PA 1006 PRINT AT 5,2;"NO.OF DATA PA 1006 PRINT AT 5,2;"NO.OF DATA PA 1007 PRINT AT 10,2;" 1008 PRINT AT 5,9;"N'; I;"=" 1009 PRINT AT 5,9;"N'; I;"=" 1100 PRINT AT 10,5;"Y'; I;"=" 1100 PRINT AT 5,9;" "; PRINT 1100 PRINT AT 10,0;" PRINT AT 10,0;" PRINT AT 10,0;" PRINT PRINT AT 10,0;" PRINT	130 LET H=OHL 25 140 CLS 150 IF A=0 THEN GO TO 10	1360 INPUT F 1370 PRINT AT 20,18;F 1380 PAUSE 100
<pre>1410 INPUT Y 1420 PRINT AT 10,2;"-TIC MARK I 1420 PRINT AT 5,2;" 1430 PRINT AT 5,2;" 1500 CLS : PRINT AT 5,1;" 1500 PRINT AT 5,2;" 1500 PRINT AT 5,2;" 1500 PRINT AT 5,2;" 1500 PRINT AT 5,9;X(I) 1100 PRINT AT 10,5;"Y";I;"=" 1120 PRINT AT 10,5;"Y";I;"=" 1120 PRINT AT 10,9;" 1130 PRINT AT 10,9;" 1130 PRINT AT 10,9;" 11460 PRINT AT 10,9;" 1150 PRINT AT 10,9;" 1150 PRINT AT 10,9;" 1160 NEXT I 1160 NEXT I 1160 PRINT AT 10,9;" 1160 PRINT AT 10</pre>	1000 BORDER 2: PAPER 1: INK 7: C	1400 PRINT AT 5,2; "X-TIC MARK IN
1020 PRINT AT 1.5;" 100TH ENT 1025 LET G=0: LET H=0 1035 PRINT AT 3.2;"NO.OF DATA PA 1036 PRINT AT 3.2;"NO.OF DATA PA 1046 PRINT AT 3.2;"NO.OF DATA PA 1050 PRINT AT 5.2;"'NO.OF DATA PA 1050 PRINT AT 5.2;"'NO.OF DATA PA 1050 PRINT AT 5.2;"'NO.OF DATA PA 1050 PRINT AT 5.5;"X";I;"=" 1050 PRINT AT 1.2;"NUERSE 1; F LASH 1;"ENTER Y OR N" 1050 PRINT AT 10,5;"'THEN GO TO 10 1050 PRINT AT 10,2;''OPTION 1: '''''''''''''''''''''''''''''''''''	1010 DIM B(50): DIM X(50): DIM Y (50): DIM A\$(10): DIM B\$(10): DI	1410 INPUT Y 1420 PRINT AT 5,25;Y
1025 LET G=0: LET H=0 1030 PRINT AT 3,2;"NO.OF DATA PA 1046 BEEP, 5,20; INPUT B 1046 BEEP, 5,20; INPUT B 1046 DEP ATA TO 22;B 1050 PRINT AT 5,5;"X";J;"=" 1050 PRINT AT 5,5;"X";J;"=" 1050 PRINT AT 5,5;"X";J;"=" 1050 PRINT AT 5,5;"X";J;"=" 1150 PRINT AT 10,5;"Y";J;"=" 1150 PRINT AT 5,5;" ";";PRINT 1150 PRINT AT 5,5;" ";";PRINT 1160 NEXT I 1160 NEXT I 1160 NEXT I 1160 PRINT AT 10,5;"PRINT 1160 NEXT I 1160 PRINT AT 10,5;"PRINT 1160 PRINT AT 10,2;"OPTION 1: PRINT 1160 PRINT AT 10,2;"POTION 2: PRINT 1160 PRINT AT 10,2;"POTION 2: PRINT 1160 PRINT AT 10,2;"POTION 2: PRINT 1160 PRINT AT 10,2;"PRINT AT 10,2;"PRINT 1160 PRINT AT 10,2;"PRINT AT 10,2;"PRINT 1160 PRINT AT 10,2;"PRINT AT 10,2;"PRINT AT 10,2;"PRINT 1160 PRINT AT 10,2;"PRINT AT 10,2;"PRINT AT 10,2;"PRINT AT 10,2;"PRINT 1160 PRINT AT 10,2;"PRINT AT 10,2;"PR	1020 PRINT AT 1,5;" 1-DATA ENTE	NTERVAL :" 1440 INPUT Z
1040 BEEP .5.20: INPUT B 1040 BEEP .5.20: INPUT B 1050 PRINT AT 3.22;B 1050 PRINT AT 5.5;"X";J;"=" 1060 PRINT AT 5.5;"X";J;"=" 1060 PRINT AT 10,5;"X";J;"=" 1120 PRINT AT 11,2; INVERSE 1; F 1230 PRINT AT 10,5;"Y";J;"=" 1130 PRINT AT 10,5;"Y";J;"=" 1150 PRINT AT 10,5;"PRINT AT 10,9;" T 1150 PRINT AT 10,5;"PRINT AB 9;"";" 1150 POR IST AT 10,5;"PRINT AB 10;"X";" 1150 PRINT AT 10,2;"PRINT AB 10;"X";" 1150 PRINT AT 10,2;"PRINT AB 10;" 1150 PRINT AT 10,2;"PRINT AB 10;" 1150 PRINT AT 10,2;"PRINT AT 10,2;"PRIN	1030 PRINT AT 3,2; "NO.OF DATA PA	1460 PAUSE 100
1520 PRINT AT 1,2; INUERSE 1; F 1570 PRINT AT 5,5; "X"; I; "=" 1570 PRINT AT 1,2; INUERSE 1; F 1570 PRINT AT 5,9; X(I) 1130 BEEP, 1,20 1130 PRINT AT 10,9; Y(I) 1140 BEEP, 1,20 1150 PRINT AT 10,9; Y(I) 1150 PRINT AT 5,9; " ": PRINT AT 10,9; " ": ": PRINT AT 10,9; " ": ": PRINT 1160 NEXT I 1160 NEXT I 1160 NEXT I 1160 PRINT AT 5,9; " ": PRINT AT 10,9; " ": ": PRINT AT 10,9; " ": ": PRINT 1160 PRINT AT 5,9; " ": PRINT AT 10,9; " ": ": PRINT 1160 PRINT AT 5,9; " ": PRINT 1160 PRINT AT 10,9; " : PRINT 1160 PRINT AT 5,9; " : PRINT 1160 PRINT AT 5,9; " : PRINT 1160 PRINT AT 10,9; " : PRINT 1160 PRINT AT 10,1; PRINT AT 10,1; " : PRINT 1160 PRINT AT 10,1; PRINT AT 10,1; PRINT AT 10,1; PRINT AT 10,2; "OPTION 1: : " 2000 PRINT AT 10,1; PRINT AT 10,1; PRINT AT 10,2; "OPTION 2: " 2010 PRINT AT 10,1; PRINT AT 10,2; "OPTION 1: PRINT 2010 PRINT AT 10,2; "OPTION 1: PRINT AT 10,2; "OPTION 1: PRINT 2010 PRINT AT 10,2; "OPTION 2: PRINT AT 10,2; "OPTION 1: PRINT 2010 PRINT AT 10,2; "DPTION 1: PRINT 2010 PRINT AT 10,2; "DPTION 1: PRINT 2010 PRINT AT	1040 BEEP .5,20: INPUT B 1045 IF B=0 THEN GO TO 1500	1510 PRINT AT 7,1; "THE DATA PAIR
1100 BEEP .1,20 1110 PRINT AT 10,5;"Y";];"=" 1120 INPUT Y(I) 1120 PRINT AT 10,9;Y(I) 1130 PRINT AT 10,9;Y(I) 1150 PRINT AT 5,9;" ": PRINT 1160 NEXT I 1160 NEXT I 1160 NEXT I 1160 PRINT AT 10,9;Y(I) 1160 NEXT I 1160 NEXT I 1160 PRINT AT 10,9;Y(I) 1160 PRINT AT 10,9;Y(I) 1160 PRINT AT 10,9;Y(I) 1160 PRINT AT 10,9;Y(I) 1500 FOR I=1 TO B 1500 PRINT AT 1,5;" PHENOTE 2010 PRINT AT 1,5;" PHENOTE 2010 PRINT AT 12,2;"OPTION 1: " 2040 PRINT AT 14,1; INVERSE 1; P 1670 FOR IF 0=1 THEN LET 0=43 2110 PRINT AT 18,16; CHR\$ G 2120 PRINT AT 18,16; CHR\$ G 2130 PRINT AT 18,16; CHR\$ G 2130 PRINT AT 18,16; CHR\$ G 2130 PRINT AT 18,16; CHR\$ G 2140 PRINT AT 18,16; CHR\$ C 2140 PRINT AT 10,2; "OPTION 1: POI NTS ONLY" 2140 PRINT AT 10,2; "OPTION 2: PO INTS JOINED BY"	1060 FOR I=1 TO B 1070 PRINT AT 5,5; "X"; I; "="	1520 PRINT AT 11,2; INVERSE 1; F LASH 1; "ENTER Y OR N"
1110 PRINT H/ 10,5;"Y',1;"=" 1110 PRINT H/ 10,9;Y(I) 1110 PRINT AT 10,9;Y(I) 1110 PRINT AT 5,9;" "; PRINT AT 10,9;" 11160 NEXT I 1160 NEXT I 1160 NEXT I 1160 NEXT I 1160 NEXT I 1160 NEXT I 1160 PRINT AT 5,9;" "; PRINT 1160 NEXT I 1160 NEXT I 1160 PRINT AT 1,5;" 1160 PRINT AT 12,5;" 1160 PRIN	1100 BEEP ,1,20	1530 INPUT D\$ 1540 IF D\$<>"Y" THEN GO TO 10 1542 LPRINT TAB 6; "TITLE :"; A\$
1440 BEEP, 1,20 1150 PRINT AT 5,9;" ": PRINT 1160 NEXT I 1160 NEXT	1110 PRINT AT 10,5; "Y"; I; "=" 1120 INPUT Y(I)	1544 LPRINT 1550 LPRINT TAB 10: "X":"
1160 NEXT I 1160 NEXT I 1160 NEXT I 1500 HEXT I 1500 BORDER 4: PAPER 6: INK 2: C 1500 PRINT AT 1,5; "DEFINITION 1: ." 2020 PRINT AT 4,2; "OPTION 1: ." 2020 PRINT AT 4,2; "OPTION 2: *" 2050 PRINT AT 14,1; INVERSE 1; F LASH 1;" ENTER YOUR CHOICE (1,2, 2050 PRINT AT 14,1; INVERSE 1; F LASH 1;" ENTER YOUR CHOICE (1,2, 2070 INPUT G 2070 INPUT G 2070 INPUT G 2070 INF G=2 THEN LET G=43 2110 PRINT AT 18,16; CHR\$ G 2120 PRINT AT 18,16; CHR\$ G 2130 PRINT AT 1,5;" DEPENDENT 2120 PRINT AT 1,5;" DEPENDENT	1140 BEEP ,1,20 1150 PRINT AT 5,9;" ": PRINT	1560 LPRINT TAB 9; "";"
1590 MEXT I 1600 GO TO 10 2000 BORDER 4: PAPER 5: INK 2: C 2010 REM CHARACTER LETTER IS G 2020 PRINT AT 1,5;" ALLEDTER IS 2020 PRINT AT 4,2;"OPTION 1: " 2030 PRINT AT 4,2;"OPTION 1: " 2030 PRINT AT 12,2;"OPTION 3: +" 2050 PRINT AT 12,2;"OPTION 2: PO 2073 INPUT G 2073 IP G=3 THEN LET G=45 2098 IF G=3 THEN LET G=45 2098 IF G=3 THEN LET G=45 2098 IF G=3 THEN LET G=45 2010 IF G=3 THEN LET G=	HI 10/2/	1580 LPRINT TAB 9; X(I);"
2010 REM CHARACTER LETTER IS G 2020 PRINT AT 1,5; "DHEMALE ": LET G=0 2030 PRINT AT 4,2; "OPTION 1: ." 2040 PRINT AT 4,2; "OPTION 2: *" 2050 PRINT AT 12,2; "OPTION 2: *" 2050 IF G=1 THEN LET G=45 2050 IF G=2 THEN LET G=45 2050 IF G=3 THEN LET G=43 2100 IF G=3 THEN LET G=43 2130 PRINT AT 18,2; "YOUR CHOICE IS" 2130 PRINT AT 18,16; CHR\$ G 2130 PRINT AT 1,5; "ELCONCHOICE 3000 BORDER 5: PAPER 7: INK 2: C LS 3010 PRINT AT 1,5; "ELCONCHO 3020 PRINT AT 1,5; "OPTION 1: POI NOTS ONLY" 3030 PRINT AT 10,2; "OPTION 2: PO INTS JOINED BY" 3040 PRINT AT 11,12; "STRAIGHT LI		1590 NEXT I 1600 GO TO 10
2030 PRINT AT 4,2; "OPTION 1: " 2040 PRINT AT 4,2; "OPTION 2: *" 2050 PRINT AT 12,2; "OPTION 3: +" 2050 PRINT AT 12,2; "OPTION 1: PRINT 2050 IF G=1 THEN LET G=45 2090 IF G=2 THEN LET G=43 2100 IF G=3 THEN LET G=43 2110 PRINT AT 18,16; CHR\$ G 2130 PRUSE 150 2140 GO TO 10 3000 BORDER 5: PAPER 7: INK 2: C LS 3010 PRINT AT 1,5; "PERF 95 3020 PRINT AT 5,2; "OPTION 1: POI NTS ONLY" 3030 PRINT AT 10,2; "OPTION 2: PO INTS JOINED BY" 3040 PRINT AT 11,12; "STRAIGHT LI		2010 REM CHARACTER LETTER IS G
2040 PRINT AT 3,2; "OPTION 2: *" 2050 PRINT AT 12,2; "OPTION 3: +" 2050 PRINT AT 12,2; "OPTION 3: +" 2050 PRINT AT 12,2; "OPTION 3: +" 2050 PRINT AT 12,2; "OPTION 1: POI 2070 INPUT G 2070 INPUT G 2080 IF G=1 THEN LET G=45 2090 IF G=2 THEN LET G=43 2100 IF G=3 THEN LET G=43 2110 PRINT AT 18,16; CHR\$ G 2130 PRINT AT 18,16; CHR\$ G 2130 PRINT AT 18,16; CHR\$ G 2130 PRINT AT 18,16; CHR\$ C 2140 GO TO 10 3000 BORDER 5: PAPER 7: INK 2: C LS 3010 PRINT AT 1,5; "ELEM SHOPPE ": LET H=0 3020 PRINT AT 5,2; "OPTION 1: POI NTS ONLY" 3030 PRINT AT 10,2; "OPTION 2: PO INTS JOINED BY" 3040 PRINT AT 11,12; "STRAIGHT LI		2030 PRINT OT 4.2: "OPTION 1. "
LASH 1," ENTER YOOR CHOICE (1,2, OR 3) 2070 INPUT G 2080 IF G=1 THEN LET G=45 2090 IF G=2 THEN LET G=42 2100 IF G=3 THEN LET G=43 2100 IF G=3 THEN LET G=43 2110 FRINT AT 18,2;"YOUR CHOICE IS" 2120 PRINT AT 18,16;CHR\$ G 2130 PRINT AT 18,16;CHR\$ G 2130 PRINT AT 1,5;" ELECTION 2: C S010 PRINT AT 1,5;" ELECTION 1: POI NTS ONLY" 3030 PRINT AT 10,2;"OPTION 2: PO INTS JOINED BY" 3040 PRINT AT 11,12;"STRAIGHT LI		2040 PRINT AT 8,2; "OPTION 2: *" 2050 PRINT AT 12,2; "OPTION 3: +"
2080 IF G=1 THEN LET G=46 2090 IF G=2 THEN LET G=42 2100 IF G=3 THEN LET G=43 2100 IF G=3 THEN LET G=43 2110 FRINT AT 18,2; "YOUR CHOICE IS" 2120 PRINT AT 18,16; CHR\$ G 2130 PAUSE 150 2140 GO TO 10 3000 BORDER 5: PAPER 7: INK 2: C 3010 PRINT AT 1,5; "ELOY GEODER ": LET H=0 3020 PRINT AT 1,5; "ELOY GEODER ": LET H=0 3020 PRINT AT 5,2; "OPTION 1: POI NTS ONLY" 3030 PRINT AT 10,2; "OPTION 2: PO INTS JOINED BY" 3040 PRINT AT 11,12; "STRAIGHT LI		OR 3) "
2110 PRINT AT 18,2; "YOUR CHOICE IS" 2120 PRINT AT 18,16; CHR\$ G 2130 PAUSE 150 2140 GO TO 10 3000 BORDER 5: PAPER 7: INK 2: C LS 3010 PRINT AT 1,5; " ELAR CHORME ": LET H=0 3020 PRINT AT 5,2; "OPTION 1: POI NTS ONLY" 3030 PRINT AT 10,2; "OPTION 2: PO INTS JOINED BY" 3040 PRINT AT 11,12; "STRAIGHT LI		2080 IF G=1 THEN LET G=46 2090 IF G=2 THEN LET G=42
2130 PAUSE 150 2140 GO TO 10 3000 BORDER 5: PAPER 7: INK 2: C LS 3010 PRINT AT 1,5;" ELAN CHORSE ": LET H=0 3020 PRINT AT 5,2;"OPTION 1: POI NTS ONLY" 3030 PRINT AT 10,2;"OPTION 2: PO INTS JOINED BY" 3040 PRINT AT 11,12; "STRAIGHT LI		2110 FRINT AT 18,2; "YOUR CHOICE
3000 BORDER 5: PAPER 7: INK 2: C LS 3010 PRINT AT 1,5;" ELAF CHOME ": LET H=0 3020 PRINT AT 5,2;"OPTION 1: POI NTS ONLY" 3030 PRINT AT 10,2;"OPTION 2: PO INTS JOINED BY" 3040 PRINT AT 11,12;"STRAIGHT LI		2130 PAUSE 150
3020 PRINT AT 5,2; "OPTION 1: POI NTS ONLY" 3030 PRINT AT 10,2; "OPTION 2: PO INTS JOINED BY" 3040 PRINT AT 11,12; "STRAIGHT LI		3000 BORDER 5: PAPER 7: INK 2: C
3030 PRINT AT 10,2; "OPTION 2: PO INTS JOINED BY" 3040 PRINT AT 11,12; "STRAIGHT LI		3020 PRINT AT 5,2; "OPTION 1: POI
3040 PRINT AT 11,12; "STRAIGHT LI		3030 PRINT AT 10,2; "OPTION 2: PO INTS JOINED BY"
		3040 PRINT AT 11,12; "STRAIGHT LINES"

SPECTRUM PROGRAM

3050 PRINT AT 15,4; INVERSE 1; F LASH 1; "ENTER YOUR CHOICE " 3060 INPUT H 3060 IF HAL OR HAR THEN GO TO 30 50 3080 4000 4002 GO TO 10 IF G=0 THEN LET G=46 IF H=0 THEN LET H=1 BORDER 5: PAPER 7: I 4005 INK Ø: C LET I=48: LET J=32 PLOT I,J: DRAW 0,120 PLOT I,J: DRAW 200,0 LET K=17 PLOT I,J: DRAW -3,0 LET L=(F-E)/Z FOR R=1 TO L LET J=J+INT (120/L) PLOT I,J: DRAW -3,0 NEXT A IF F20 THEN LET 1-15 5 4010 4020 4030 4040 4050 4050 4080 4090 4100 4110 IF F IF FOO THEN LET L=(F-E) /Z: F (0 THEN LET L=(((E-F) /Z) +-1) IF F(0 THEN LET L=(((E-F) 4115 LET Q=E 4120 FOR I=1 TO L+1 4130 PRINT AT K,2;0 4140 LET Q=(Q+Z) 4150 LET K=(K-(17/(L+1))) 4160 NEXT I 4170 LET I=48: LET J=32 4180 LET L2=(D-C)/Y 4190 PLOT I,J: DRAW 0,-3 4200 FOR A=1 TO L2 4210 LET I=I+INT (200/L2) 4220 PLOT I,J: DRAW 0,-3 4230 NEXT A IF 4230 NEXT A 4240 IF D>0 THEN LET L2=(D-C)/Y: IF D(0 THEN LET L2=((D-C)/Y) +-1 4250 LET K2=5: LET W=C 4260 FOR A=1 TO L2+1 4270 PRINT AT 19,K2;W 4280 LET W=(W+Y) 4290 LET K2=INT K2+(30/(L2+1)) 4300 NEXT A 4310 PRINT AT 21,0;B\$ 4320 PRINT AT 21,0;B\$ 4320 PRINT AT 0,8;A\$ 4330 REM Y AXIS TITLE 4340 LET M=6 4350 FOR I=1 TO 10 4360 PRINT AT M,0;C\$(I) 4370 LET M=M+1 4380 NEXT I 4390 LET N=0: LET N=N+C NEXT A 4230 4380 NEXT I 4390 LET N=0: LET N=N+C 4400 LET N2=0: LET N2=N2+E 4420 REM PLOT PDINTS 4430 LET P0=32: LET 00=48 4440 FOR A=1 TO B 4450 LET 0=((X(A)-N)/(D-N)) 4460 LET 0=((X(A)-N2)/(F-N2))*15 4470 LET P=((Y(A)-N2)/(F-N2))*15 4480 LET P=INT ((P-17)*-1) 4490 PRINT AT P,0;CHR\$ G 4500 IF H=2 THEN GO TO 4700 4510 NEXT P 4500 IF H=2 (HEN GO TO 4700 4510 NEXT A 4520 GO TO 4800 4700 LET Z5=1 4710 LET P1=INT (((P/21)-1)*-175): LET 01=(0*8) 4720 PLOT 00,P0 4730 DRAW (01-00),(P1-P0) 4740 LET P0=P1: LET 00=01 4750 LET Z5=Z5+1: IF Z5=B THEN G TO 4800 0 GO TO 4510 DIM E\$(1): 4760 INPUT "COPY (Y/N) 4800 ?";E\$ 4810 4820 IF E\$="N" IF E\$="Y" GO TO 10 THEN GO TO 10 THEN COPY 4830 5000 BORDER 6: PAPER 4: INK 0: C 5010 PRINT AT 1,6; "LINSAR REGRE 5020 PRINT AT 4,2; "TEST NAME IS PRINT AT 1,6; "LINSAR REGRES ; 85

5030 LET D3=0: LET E3=0: LET F3= 0: LET G3=0: LET H3=0 5040 FOR I=1 TO B 9: LET D3=D3+X(I) E3=E3+Y(I) F3=F3+(X(I) *X(I)) G3=G3+(Y(I) *Y(I)) H3=H3+(X(I) *Y(I)) 5070 LET 5030 LET 5090 LET 5100 LET LET 5110 5120 NEXT L3=H3-((D3*E3)/B) M3=F3-((D3*D3)/B) N3=L3/M3 03=D3/B P3=E3/B LET 5130 5140 5150 5160 5170 5180 LET LET LET 03=50R (M3#(G3-((E3#E3) /B))) 5190 LET R3=L3/03 LET S3=P3-(N3+03) PRINT AT 6,2; "THE SLOPE IS 5200 5210 5220 PRINT AT 8,2; "THE INTERCEPT IS 5230 IS :"; S3 5230 PRINT AT 10,2; "HENCE THE EQ UATION IS ." PRINT AT 12,5; "Y="; N3; "+ X 5240 + "; S3 5250 PRINT AT 14,1; "THE CORRELAT ION COEFFICIENT IS :"; R3 5260 PRINT AT 18,2; "COPY (V/N) 5270 DIM J\$(1): INPUT J\$ 5280 IF J\$="Y" THEN COPY 5290 IF J\$()"Y" THEN GO 5300 GO TO 10 THEN GO TO 10



The Petron Trichord — a sound choice?

Colin Christmas has a close encounter of the noisy kind with this ZX81/Spectrum unit.

Petron Electronics have produced a music and sound peripheral for use with the ZX81 and the Spectrum. The Trichord can be bought with or without a built in amplifier and speaker and plugs straight into the edge connector or port at the rear of the computer. The basic unit will drive most audio amplifiers, but for playing music it's best if linked up with a stereo hi-fi amplifier. A short lead and connector plug are supplied for this purpose and a programming manual and software cassette also come as part of the package. Four programs are provided on the cassette : "S" for the Trichord's own programmed sound effects, "D" and "G" for producing and utilising User Sound Effects and on the other side of the tape, the Music Program, "M". A demonstration cassette with sound effects and music produced by the Trichord is also available.

If you use the unit with the ZX81, then a 16K RAM pack is necessary to play the music. In its own, you will only be able to use the pre-programmed sound effects in the Trichord's memory. One initial criticism is that as the RAM pack plugs into another edge connector at the rear of the Trichord, the old nightmare of crashing pro-grams caused by the 'Wobblies' is back with a vengeance. Users who don't spend time, money or ingenuity getting the three units firmly linked up and 'bolted down' will find themselves close to tears on more than one occassion in the early stages of getting to know the Trichord. As only the most enthusiastic and more seriously minded microuser is likely to be interested in the Trichord, it can mean unnecessary frustration and time wasting.

The little black

The pre-programmed PROM inside the Trichord contains the data for many sound effects. Program "S" enables you to use one POKE instruction and one USR instruction (both clearly laid out in the manual) to select a huge variety of 'blips', 'bongs', 'crashes', 'pings', 'bangs', 'chugs', 'whistles', 'chatters', 'chit-ters', 'hisses', 'hoots', 'explosions' and so on! In fact, the POKE instruction selects the sound to be generated and the USR instruction triggers the sound. The manual gives a general guide to the range and variation possible over the 250 or so numbered sounds. It's both intriguing and entertaining just to sit down with this program and find out for oneself what is already contained in the 'little black box'. Thus far, no programming skills at all are needed - so far, so good. But there's more, a LOT more.

The next step may be to add any of the sounds you have now heard to one of your own programs - no problems here either. Load "S" and without altering line 1 of the program, start to type in your program. Two lines (quite familiar by this time) together with the number of the effect you want (see manual) are inserted with line numbers every time a sound effect is required. Suddenly you enter a new dimension, sound!! The end of a simple game has a comic air of finality when accompanied with a rattle of machine gun fire. All that's needed to get the most out of this program is a little imagination - the time taken to expand programs to the new dimension is well spent.

Clever stuff

But even that's hardly getting one's money's worth and of course, the Trichord is designed to go a lot further. Programs "D" and "G" on the software cassette enables the imaginative, creative and simply curious user to devise and then use their own sound effects. "D" is used, with the manual, to explain how the Trichord's sounds are generated. It's fairly technical stuff and surely really intended for more advanced micro-users who are used to converting from binary code to decimal while brushing their teeth in the mornings!

However, unless you are one such a person and therefore already know how internal envelope generators work in units like the Trichord, then it is important to work through this section and this program — if only because you need to know how the 14 registers in the PSG affect the production of sounds if you're going to devise your own effects. That surely is one of the reasons for buying the Trichord in the first place.

Having produced sounds guaranteed to arouse the

HARDWAREREVIEW

curiosity of the most woozy Arcade addict and the occupants of any passing UFOs, you will be ready to decide which of your 'created effects' you want to use and perhaps keep for posterity. Again, it's straightforward enough. The List function is used to display the data for each register. Write it down and when it's time to type in your own program, load "G" from the Software cassette. The computer asks for the necessary data and one by one, for each newly created sound, this data is entered. Follow the manual carefully and it's not too difficult. Finally, of course, the program, with those original and amazing sound effects (yours, naturally) can be saved on tape.

Music micro please!

The Music Program, "M" really is something elsel! With the Spectrum, 16K will give a maximum of 674 chords, while 48K will give 6,134 chords. The 16K ZX81 program gives a maximum of 833 chords and there is space for 833 lines of music.

The manual states that the user doesn't have to be able to read music to use the program. This is only true in the strictest, most literal sense. To get the most out of the Trichord Music Program or even get close to getting the most, you need a fair level of music theory and practice behind you. The first question the computer asks after loading is 'SHARPS?' followed by 'FLATS?'. These are necessary to establish which key signature the user wishes to use for a piece of music. As the program progresses it is also necessary to know something about octaves, also about minims, crotchets, quavers, semi-quavers, demisemi-quavers and hemi-demisemi-quavers (though not necessarily by these names) because, when copying music into the computer, longer notes have to be converted to the equivalent multiple of the shortest note in order to find out how many computer lines there are in each bar.

The speed at which the music is played can be varied from approximately 10 chords per second with no effective maximum chord length. On the Spectrum, music can actually be played manually by setting the speed to 0.Chords of up to three notes can be played and when typing music in, these are entered one note to each of three channels. Each channel has a separate volume control which you set before the music is played - the computer asks for a number between O (silence) and 15 (the loudest). Variation in the stress or volume of individual notes can thus be achieved by changing the notes around between the three channels, if each channel is given a different volume.

Play it again, Sam

At various places in the program there are functions for editing, playback and for listing of music already entered. The Trichord will play back music from any line you choose and list from any line chosen. As with the sounds programs, provided you follow, check, recheck and familiarise yourself with the manual, it's not too difficult. (Assuming that is, that your knowledge of music is adequate.)

Once again, knowledge of the layout of written music is necessary to be able to use the table of notes supplied in the manual not to mention some familiarity with the piano keyboard itself. Anyone who can play the piano but who only has a limited knowledge and experience of computers, will not find this music program easy to use. On the other hand, an experienced computer user with little or no formal knowledge of music will also find the program difficult to use. But, put the two ingredients together, Mr Computer and Mr Music, and the results are very impressive indeed. Go one step further and use professional studio recording equipment and the results, though sounding somewhat 'electronic' are nevertheless remarkable.

The music of course can be saved or printed out if linked to a printer or transferred to a music cassette. Overall, it's an impressive piece of equipment and one can envisage its use, for example in schools where children already have access to computers, showing great potential. However, it's a bit beyond more than a few of us who reckon we're 'quite musical' - perhaps for us it's back to the synthesisers . .

MICRODOT SOFTWARE

30 Hazlemere Court, 26 Palace Road, London SW2 3NH Tel: 01-674 7795

If you are using a ZX SPECTRUM with any full width printer, don't look further, as our

Relocatable Printline Utility

as reviewed in April/May ZX Computing, superior to most existing interface driver programs, it fits anywhere in memory. Consisting of two programs: one of which extends the LPRINT/LLIST commands (335 bytes) the other (343 bytes) copies the screen with a USR call so all your existing programs can give you a professional print-out without any or very little modification Interfaces: COBRA. Morex, Kempston or COBRA, Morex, PSGIO

one on each side of the tape

If you are hard pressed for memory space, why not try our £6.95 incl.

Phantom Utility unique - coming soon just like the one above, except for not being relocatable it fits into the Spectrum's printer-buller, thus not using any program space at all Comes complete with REM routine to copy the screen line by line or character by character anywhere on the paper with up to 16 times magnification. The interface is selected through the BASIC ader, which inserts the chosen routine into PHANTOM Interfaces: COBRA, Morex, Kempston, 8910 PSGIO

Household Package

£7.50 incl.

£6.95 incl.

Side A is a Personal Cheque-book with 400 entries per file on tape. standing orders and ZX or 80 column print-out Side B is a shopping list program that gives a hard copy of intended purchases with price and total

Available through mail-order from us or through many good Computer and Software shops.

TRADE ENQUIRIES WELCOME

Wizard Software

NEW

€5.95

€5.45

£6.95

A 100% machine code, multiple screen, arcade game presented in high resolution graphics. Direct BUGS to mend the printed circuit board inside a computer Watch out for the demon hardware bugs or they will fry you.

SPECTRUM CRICKET

Play either test match or limited over cricket. Select your teams from the 6 available or choose your own players. Enjoy all the features of a real game of cricket including three types of bowler delivering a variety of balls, batsmen running between the wickets, umpires making appropriate signals and many more. 72 field positions available. Score board continually updated during game. Good moving graphics.

TIME PORT 1

BUGS

The first in a series of five adult strategy adventure games. Direct your robot and acquire the object that the Keeper will ask for and bring it safely back to the Time Port.

EVICTOR

An original Arcade game with machine code for extra zip. Evict the aliens from their self re-generating and defended base. Features bombs, lasers, phasors and alien spacecraft. 5 skill levels.

FRUITA

£5.45

£5.95

A de-lux fruit machine featuring - 4 drums, Spin, Respin, Hold, Gamble, Collect, Nudge, Bounce, Blind, Cancel and Jackpot, New drums manufactured for each game. All prices inclusive, mail order, uneque or postal orders to

Wizard Software, Dept ZX, PO Box 23, Dunfermline, Fife, KY11 5RW.

Also available from software retailers world wide. Send large SAE (7in x 5in.) for full program catalogue. Royalties paid for machine code Spectrum

RICHARD SHEPHERD SOFTWARE

A HOME BUDGETING & BANKING SYSTEM THAT REALLY MAKES YOUR 48K SPECTRUM WORK!



A professional style multi function Cash Controller program that can load and make an entry in just 90 SECONDS ... thanks to its ZX MICRODRIVE COMPATIBILITY. If you're not ready to upgrade to Microdrive yet, this easy to use cassette program can handle up to 400 transactions with your Spectrum, almost filling the 48K memory of your computer.

BANK ACCOUNT

Statements on demand from any date to date.

- Holds up to 400 transactions.
- Standing order facility.
- All transactions can be

automatically coded to allocate up to 16 budget headings.

 Search facility for any single item by description or amount.

HOME BUDGETING

 16 budget headings, e.g. Gas, Rates, Car, Tax - you can choose the headings

Highlights under/over spending

Full budget expenditure breakdown

Budget "re-think" facility

LOAN/MORTGAGE CALCULATOR

All you ever wanted to know but didn't like to ask! Calculates:

- Interest rates
- Payback periods
- Capital sum
- Period of loan

REMEMBER THIS CASSETTE CAN ALSO BE USED WITH ZX MICRODRIVE

Credit Card Hotline (06286) 63531

PRINTOUT FACILITY USING ZX PRINTER

FULL SECURITY WITH PERSONAL PASSWORD

FULL SAVE PROGRAM ONTO CASSETTE OR MICRODRIVE

Available from good computer stores or direct by mail order... at a price that won't upset the Bank Manager!



MOLLER OR -	CASI CONTROLLER HOME BUDGETING BANKING SYSTEM BANKING SYSTEM WRITHARE SHEPHERD SOFTWARE SOFTWARE
Please sen at £9.95 e orders add Name Address Lenclose o Shepherd Or credit r Signature	ach including post & packing (overseas 1 £1.50). ZX/4/84 cash/cheque/P.O. payable to Richard

LTI FUNCTION

RICHARD SHEPHERD SOFTWARE ELM HOUSE, 23-25 ELMSHOTT LANE, CIPPENHAM, SLOUGH, BERKS, TEL, 106286163531

96

96

96

CHAMPION?

The sof tole James Walsh gives us the low down on some of the latest software releases for the Spectrum.

3D Monster Chase – Romik Software

The idea of 3D Monster Chase is not to chase a monster, as the name rather implies, but to collect seven keys which are hidden in a three level maze. Unfortunately, there are complications: key one has to be found first, you then return to base. Once you have made it back, a bomb is triggered. If you do not find the bomb before it explodes, a life is lost. If the bomb is found in time, it must be taken back to the start. Here the sequence starts all over again but this time both keys one and two must be found, and in that order only

Just to make it that bit more difficult, as if it needs it, at least one monster is always likely to be following you. Obviously, their sole aim in life is to end your life

All this goes on in a 3D maze, and although the monsters themselves do get bigger as they approach, they are still flat. There are five levels of play, even on the lowest level I have yet to find the second key. At the top of the screen is a radar, showing your position and those of the monsters and you have a small supply of grenades which are used to destroy monsters at the correct range.

Verdict: The game is fast, though inherently jerky due to the nature of the maze. Finding the keys is no easy matter, let alone disposing of the bomb. Killing monsters is a matter of luck to start with as you are told that the grenades work at the correct range, but what is the correct range?! The chance of finishing the game, even on level one seem pretty small. Personally, I feel the game should have been made a little easier on level one so as to stop the novice giving up in despair. On the whole I fell that 3D Monster Maze is a

good game, but not particularly original.

70
80
50
60
80
70

Star Warriors Visions

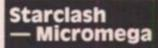
For some strange reason you are sitting in space with various coloured aliens moving towards you down the screen. The aim of this part of the game is to kill off all these alien ships without you yourself being hit by one of their swarms of bombs. Once this has been accomplished, your ship is placed at the top of the screen and you slowly start to drift

downwards through a meteor storm. Unfortunately, it is impossible to blow up the meteors, rather, it is necessary to avoid them.

Once you have guided your ship to the bottom of the screen, you find yourself on the outside of a small 2D maze. A little man (you presumably) jumps out of your ship, and he/she/it must be guided to the other side to where a crystal lies and then back out again. Progress is hindered by a sort of alien blob, which wishes to shoot you, though he is unharmable. In fact, this particular alien can make life very difficult, simply by sitting next to the entrance to the maze. As soon as you make it back to your ship the game-restarts, but with different shaped and more ferocious alien beings.

Verdict: Action is reasonably fast and smooth but yet again the game is rather repetetive. The three different basic concepts do make the game more fun than the straight 'Space Invaders' type scenario from which the first stage is taken. The graphics themselves are quite good but nothing particularly exciting by today's standards. One asset it does possess above some of the flashier games is that it is addictive and fun to play and that counts for quite a lot.

Lasting appeal: Graphics: Originality: Playability: Use of machine: Value:



Apparently, you have been deserted in space by your escort whilst test flying a new starship. Confronted by an Imperial Strike Force, the starship is incapable of out-running the enemy; all that can be done is to stand and fight until your almost inevitable destruction. The Imperial mothership is protected by four types of defence fighter. These must all be destroyed before it is possible to attack the mothership herself. To make it more difficult you are only supplied with three shields and a limited amount of laserbolt energy.

Verdict: Little can be said about Starclash, except that it is only one step up from Space Invaders. Undeniably, the game is addictive but hardly original. Action is too slow to start, and your laserbolts travel painfully slowly. Action is reasonably smooth, the graphics are quite good, and the sound is about as good as can be expected from the Spectrum, fairly poor.

Lasting appeal:	70%
Graphics:	70%
Originality:	40%
	70%
	60%
Value:	60%
Originality: Playability: Use of machine:	409 709 609

Shark Attack **Romik Software**

70% The idea of this game is to sur



70%

70%

70%

80%

70%

round the octopus or octopi with a net so as to protect them from the sharks, whilst at the same time filling the screen with your net. Each time the required amount of the screen has been filled, the higher level will be selected. As might be expected, every so often one shark, usually one in particular, decides to eat his way through the netting, which does rather undermine the point of the game. Lives are lost from an initial quota of three, either by colliding with a shark or an octopus. This is as far as the game goes, there is nothing left to add, except that is it a success.

Verdict: Simple though it is, the game is fun and exciting and the uncluttered concept is ideal for any age. Unfortunately, its simplicity could be a disadvantage in as much as it may become boring rather rapidly.

Lasting appeal:	509
Graphics:	609
Originality:	809
Playability:	809
Use of machine:	609
Value:	709

Jumbly — DK'Tronics

Jumbly is based on the old fashioned slider puzzle game in which a sequence of numbers, letters or a picture must be rearranged correctly. In this rather advanced, computerised version, a number of specially designed pictures are divided into twenty blocks. The computer jumbles the picture by removing a block and sliding the remaining nineteen about in a random manner. The odd block is then replaced once the puzzle has been completed. You then must rearrange the blocks into the correct order using keyboard or joystick.

A target number of moves for each picture is provided; If this target is exceeded, the picture will have to be attempted again. If on the other hand the target is either met or beaten, then the option of going on to the next puzzle is provided. Titles are given to each puzzle, the next one only being given on the completion of the present one. Fortunately, the first three titles are given beforehand, so giving you a headstart.

Some pictures jumble with wrap-around, ie a block can jump off the end of the puzzle board and reappear on the other side so adding another dimension to the game. Another added extra is the cleverly written tune which plays with each puzzle (and can of course be turned off). If and when you complete all the puzzles, there is an opportunity to win £150 by designing your own picture.

Verdict: The pictures are stunning, the graphics are excellent and the sound is fantastic. An old idea has been put to work very neatly and efficiently, whilst also expanding upon it. The game is surprisingly addictive and often frustrating. The graphics are smooth and a pleasure to watch and the game is a delight from a player's point of view as well as the programmer's.

Lasting appeal:	80%
Graphics:	80%
Originality:	70%
Playability:	80%
Use of machine:	70%
Value:	80%

Computaword Vol 1 — Work Force

Computaword Vol 1 is a digest of ten crosswords to be solved with the aid of a number of rather advanced functions provided by the computer. To start with, a grid is drawn up and each clue can then be attempted. It may display all up or all down clues, or just one clue at the bottom of the screen.

As you battle your way through, the puzzles get harder and harder. The first couple are reasonably easy, whilst the latter ones are more of the Einstein variety. Each attempted solution may be checked without giving away the answer but each puzzle may be simply and easily saved to tape or copied to printer. The signal to give up will cause the display of grid plus all the answers.

Verdict: Computaword has

been reasonably well put together, utilizing a number of ways in which a computer can improve upon the basic crossword puzzle. Unfortunately, I feel rather more could have been done to put it out as a real challenger to the orthodox crossword puzzle. The program does its job in producing a computer crossword puzzle but a lot of potential has been left unharnessed. All things considered though, it is still worth thinking about.

Lasting appeal:	70%
Graphics:	30%
Originality:	30%
Playability:	60%
Use of machine:	40%
Value:	50%

Rapedes — Visions

Rapedes, or the Centipedes Revenge, is a copy of the age old arcade game, Centipedes. The scenario is as follows: a centipede is moving across the screen one side to the other getting closer to you all the time. The screen is scattered with mushroom type objects through which the centipede cannot go so it has to come a step closer to you instead. These mushrooms can be shot at and destroyed by your laser if required.

The aim of the game is to shoot every segment of the centipede. As a segment is destroyed, it turns into a mushroom whilst the other segments move towards you independently. Once a centipede is totally destroyed, a new and more viscious one will appear. The scenario is good, as seen by the success of the arcade version, but is it not rather outdated?

Verdict: The graphics are nice but every movement is so painfully slow. If and when a spider appears to wreak havoc, it is so slow and predictable that it is hardly worth worrying about. The explosions are little better and in some cases far worse. An old theme has been copied poorly with obvious programming short-cuts which highlight a less than brilliant game. The potential is there, as can be seen from Artic's version of Centipedes, a version which is fast, furious and very exciting. What a shame this one is not.

Lasting appeal:	50%
Graphics:	50%
Originality:	40%
Playability:	50%
Use of machine:	50%
Value:	50%



Wild West Hero — Timescape

A wild west hero (you, of course) must destroy gang after gang of extremely nasty bandits, whilst avoiding the glowing cacti or any other objects, and most importantly, stay alive!

At the start of the game, the hero is given three lives with which to carry out his task. Armed with an automatic, he must accumulate the highest score possible (surprise, surprise). For the first 20,000 points scored, a bonus life is awarded and for every 10,000 points after that. It is playable with one or two people (or aliens I suppose!) and is compatible with the Kempston joystick interface. There are only four controls - up. down, left, and right. Firing is done by moving in the desired direction.

Verdict: Wild West Hero is definitely fast and furious, at times rather too fast and not a game for the faint hearted! The graphics are fast and reasonably smooth. The only main criticism of the game itself is the lack of further screens or alterations. Apart from that, it is thoroughly enjoyable if not 100% original and very good value indeed. An excellent pub/party-type game.

80%

70%

70%

80%

70%

80%

Lasting appeal:	
Graphics:	
Originality:	
Playability:	
Use of machine:	
Value:	

Dimension Destructors — Artic

Dimension Destructors was written by the author of Tank Battle, a 3D Tanks game, which rather suffered from a severe lack of speed. These 3D techniques have been harnessed in a more adventurous project in Dimension Destructors. Apparently, you are in the lonely but peaceful reaches of the vast unexplored regions of outer space. Suddenly, a dot appears on the scanner screen of your flight craft. As you thrust forward the dot grows until it is a 3D space craft. With nowhere to run and some unexplained reason for believing that the occupant wishes to destroy you, you can either move to avoid it or attempt to hit it with your laser. These alien ships are reasonably tame - they only try to collide with you head-on. As time goes on, more viscious

aliens which actually fire at you join in the fight.

Dimension Destructors is compatible with Sinclair, Kempston and Fuller joysticks which is a definite bonus as a joystick greatly enhances the game. Why it is called Dimension Destructors I do not know where are you destroying time or any other dimension? Nowhere in the instructions/story does it say why the aliens want to exterminate you: aliens do seem to get a very rough deal as far as computer games are concerned! If we are not careful someone will start an ALF, Alien Liberation Front and go around letting all those poor green monsters out of Space Invaders machines!

Verdict: The 3D graphics are some of the best I've seen (bar those of Rommels Revenge and QS's new Tank Battle game). They are fast and reasonably smooth and the whole game is definitely hectic. Though easy to play at the outset, it gets harder and harder as your ability increases. The concept of the game is simple and slightly similar to one or two of the Atari games but overall it is excellent. Dimension Destructors is highly addictive - a game which must be played "just one more time" and very good value.

Lasting appeal: 80% Graphics: 90% Originality: 70% Playability: 90% Use of machine: 80% Value: 90%

Further information on any of the games reviewed in this article can be obtained from the following addresses:

Romik Software Ltd, 277 Argyll Avenue, Slough, Berks

Visions Software Factory Ltd, 1 Felgate Mews, Studland Street, London W6 9JT


Micromega, 230-236 Lavender Hill, London SW11 1LE

DK'Tronics, Shire Hill Industrial Estate, Saffron Walden, Essex CB11 3AX

Work Force, 140 Wilden Avenue, Luton, Beds

Timescape, 1 Virginia Gardens, Fairways, Milngavie, Glasgow G62 6L6

Artic Computing Ltd, Main Street, Brandesburton, Driffield YO25 8RL



Spectrum

UPGRADE YOUR ZX SPECTRUM NOW!

The "CHEETAH" 32K Rampack simply plugs into the user port at the rear of your computer and increases the memory instantly to 48K.

- Fully compatible with all accessories via rear edge connector.
- No need to open computer and invalidate guarantee.

- Why send your computer away and wait weeks for upgrade.
- Fully cased, tested and guaranteed.

ONLY £39.95 inc. VAT and p&p

NOW MAKE YOUR SPECTRUM AND ZX81 TALK!

The CHEETAH "Sweet Talker" just plugs into the back of the computer using the existing power supply. Based on an allophone system you can easily program any word, sentence or phrase. Fully cased, tested, guaranteed and compatible with all accessories via rear edge connector. Complete with demonstration cassette and full instructions. No more lonely nights!

Simply incredible at £29.75

Please quote when ordering whether Spectrum or ZX81 owner

Also available:

16K Rampack for ZX81 £19.75 64K Rampack for ZX81 £44.75

Prices include VAT, Postage and Packing. Delivery normally 14 days. Export orders at no extra cost. Dealer enquiries welcome.

Send cheque/PO now to:-

CHEETAH MARKETING LIMITED

Dept ZX 3, 24 Ray Street, London EC1 Tel: 01-278 6954

Cheetah Products also available from branches of Rumbelows

John Menzies Solo and WHSMITH

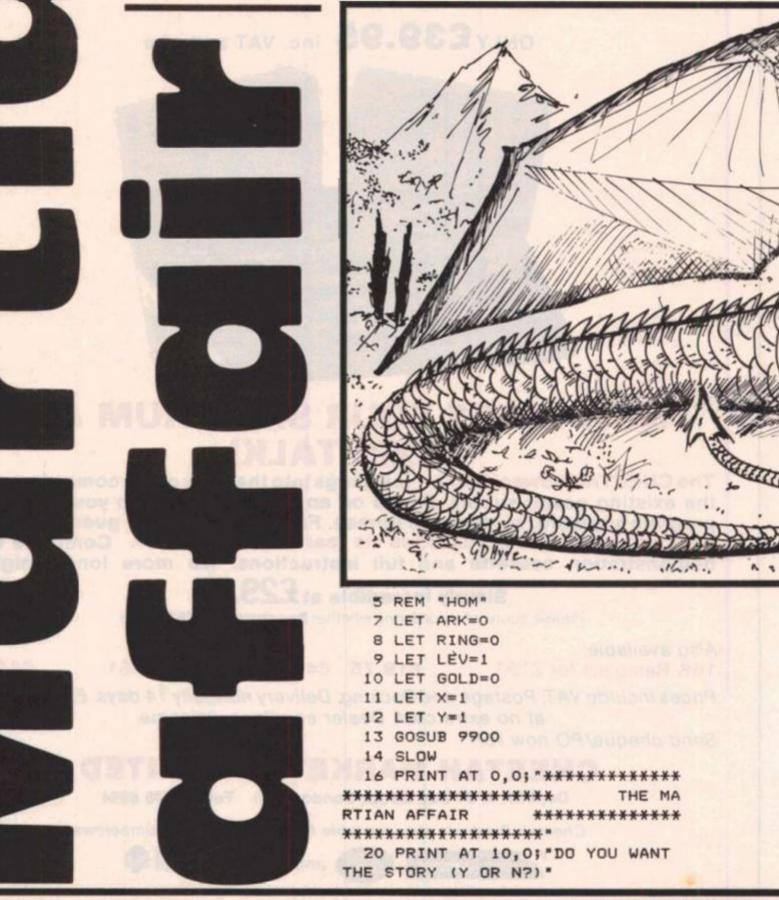
ZX81 GAME

A ZX81 game that is just out of this world from Andrew Turner in Hull.

Although this game is nearly a full 16K and a lot of typing is needed, it will provide many hours of play due to the use of random factors.

You have been transported to Mars by the mysterious Professor and have to find and kill the ubiquitous dragon who inhabits the planet. Unfortunately, he is guarded by a fierce character who cannot be killed - your only chance is to collect six lots of gold (6000) with which to bribe him to let you past. Once you have destroyed the dragon then you only have to find your way back to the entrance on level one to win. Easy? There are three levels, each consisting of 28 caves, ie a total of 84 locations. On level one you can find a magic ring that will make you invisible which is a great help, because you'll certainly need it!

Such old favourites as Balrogs, Goblins, Serpents and Trolls have to be dealt with, not forgetting the Martians



ZX81 GAME

themselves. Contents of the caves on each level are rearranged by the inhabitants as you change level, a peculiar Martian trait caused by the ZX81s memory limitations.

When you start the game you will probably not be able to move immediately as the cave you have been transported to may contain something . . .

A note of warning


To help you play the game, full instructions are included in the listing but this listing was not printed on a Sinclair printer and graphic characters have been replace by a simple code. This consists of a number (no

number means only one char acter) which is the number of characters needed, followed by "g" to indicate graphics mode, and finally a letter or number which is the key of the "is" character. The code means inverse space, ie"

These codes are combined with a "+" as a separator, so the code "2is+2ga" the

means two inverse spaces and two characters obtained by graphics mode shift/key A. Lower case messages are to be typed in inverse mode.

I hope you will find this easy to enter, I know it is less than simple, but I think that you will agree with me that it makes the rest of the program easier to read. Now play on . . .



30 IF INKEYS="Y" THEN GOSUB 93	630 IF L(X,Y)=3 THEN GOSUB 3000
00	640 IF L(X,Y)=4 THEN GOSUB 3500
40 IF INKEYS="N" THEN GOTO 500	650 IF L(X, Y)=5 THEN GOSUB 4000
50 GOTO 30	660 IF L(X, Y)=6 THEN GOSUB 4500
500 LET X=1	670 IF L(X,Y)=7 THEN GOSUB 5000
510 LET Y=1	680 IF L(X, Y)=8 THEN GOTO 5300
520 LET LEV=1	690 IF L(X, Y)=0 THEN GOSUB 5500
550 LET D= (X*4)+2	695 GOSUB 9500
560 LET A= (Y*4)-2	700 IF INKEYS="5" THEN GOTO 600
565 GOSUB 9500 570 PRINT AT D,A; "*"	0 710 IF INKEYS="6" THEN GOTO 610
580 FOR N=1 TO 50	0 720 IF INKEY = "7" THEN GOTO 620
590 NEXT N	0
610 IF L(X,Y)=1 THEN GOTO 2000	730 IF INKEYS=*8" THEN GOTO 630
620 IF L(X,Y)=2 THEN GOSUB 2500	0

740 IF INKEYS="U" THEN GOTO 640 0 750 IF INKEYS="D" THEN GOTO 650 0 790 GOTO 700 2000 FOR N=1 TO 20 2010 NEXT N 2011 LET L (X, Y)=0 2020 CLS 2025 LET GOLD=GOLD+1000 2030 PRINT AT 0,0; "************* *************** GOL D *********** ******************* 2046 PRINT 2050 PRINT TAB 5; "THERE IS A PIL E OF MARTIAN GOLD IN THIS ROOM, Y OU WILL BE RICH (IF YOU LIVE L ONG ENOUGH) . " 2060 FOR N=1 TO 40 2065 NEXT N 2070 IF GOLD 6000 THEN PRINT TAB 4; "YOU NEED "; (6000-GOLD); " MCR E GOLD BARS" 2090 GOSUB 4050 2110 GOTO 695 2500 FOR N=1 TO 20 2501 NEXT N 2505 CLS 2510 PRINT AT 0,0; ************* ***** GOBLIN *********** *********************** 2530 PRINT 2540 IF ARK=1 THEN GOTO 2900 2550 PRINT TAB 5; YOU HAVE JUST MET A GOBLIN. THIS horrible LITTL E BEING AND OTHERS OF HIS KIND HATE HOBBITS. " 2555 PRINT 2560 IF RING=1 THEN PRINT TAB 5; "YOU HAVE THE MAGIC RING, BUTIT I S SO DARK IN THIS PARTICULARCAVE THAT BEING INVISIBLE IS NO GOOD TO YOU. " 2570 PRINT 2580 GOSUB 4050 2590 PRINT TAB 5; "IN THE DARKNES S OF THE CAVETHE GOBLIN CAN SENS E YOUR POSITION, BUT YOU CA NNOT SEE HIM. " 2630 GOSUB 4050 2640 CLS 2650 PRINT TAB 5; "THE GOBLIN IS NOW CHASING YOU AROUND THE CAVE CATCH YOU?" , WILL HE



ZX81 GAME

2670 IF 0>.75 THEN GOTO 2950 2680 PRINT TAB 5; "HA HA HA,HE HA S GOT YOU." 2690 IF 0<.25 THEN PRINT TAB 5;" YOU HAVE BEEN BOILED IN OIL aaaaarrrrrrrrg99999h " 2700 IF 0>=.25 AND 0<.5 THEN PRI NT TAB 5; "YOU HAVE BEEN ROASTED

FOR DINNER chomp chomp chomp gul p " 2710 IF Q>=.5 AND Q<=.75 THEN PR INT TAB 5; "YOU HAVE BEEN DROPPED INTO A LAKE OF MOLTEN LAVA

ee

aaaaaaiiiiiiiiieeeeee

2655 GOSUB 4050 2660 LET Q=RND



2720 GOSUB 4050 2730 GOTO 9200 2900 PRINT 2910 PRINT TAB 5; YOU HAVE THE A RKENSTONE, WHICH IS PROTECTING YOU AGAINST THE GOBLIN. " 2920 GOSUB 4050 2930 RETURN 2950 PRINT " NO..., YOU HAVE ESCAPED HIM. " 2960 GOSUB 4050 2970 RETURN 3000 FOR N=1 TO 20 3001 NEXT N 3010 CLS 3020 PRINT AT 0,0; ************* ***** ERPENTS

ZX81 GAME

3030 PRINT 3040 PRINT TAB 5; "YOU HAVE ENTER ED A CAVE WHICH HAS MANY HIDD EN PITS CONTAINING THOUSAND S OF SERPENTS" 3050 PRINT 3065 IF ARK=1 THEN GOTO 3400 3070 PRINT TAB 5: "CAN YOU GET TH ROUGH WITHOUTFALLING INTO A PIT? 3080 GOSUB 4050 3090 PRINT 3100 LET Q=RND 3110 IF Q>.5 THEN GOTO 3300 3120 PRINT TAB 5; "YOU HAVE FALLE N DOWN A PIT AND SINCE THE SERP VAMPIRES, YOU HAVE B ENTS ARE ECOME A BLOOD DONOR. " 3130 GOSUB 4050 3140 GOTO 9200 3300 PRINT TAB 5; "YOU HAVE MANAG ED TO GET BY WITHOUT FALLING DOW N A PIT." 3310 GOSUB 4050 3320 RETURN 3400 LET Q=RND 3410 PRINT TAB 5; "YOU HAVE THE A RKENSTONE WHICH PROTECTS YOU FROM SNAKE BITES." 3420 IF 0).75 THEN PRINT TAB 5;" YOU ARE PROTECTED FROM SNAKE BITES, BUT YOU HAVE FALLEN DOWN A VERY DEEP PIT AND DIED OFSTARV ATION, BECAUSE YOU CANNOT GET O UT." 3430 GOSUB 4050 3450 IF @).75 THEN GOTO 9200 3460 RETURN 3500 FOR N=1 TO 20 3501 NEXT N 3505 CLS 3510 PRINT AT 0,0; "*********** ************** BALROG ********** **************** 3525 PRINT 3530 IF ARK=0 AND RING=0 THEN PR INT TAB 5; "YOU HAVE JUST MET THE BALROG, HE IS A --- disgusti ng--- CREATURE, WITH VERY BAD MAN NERS- -HE HAS JUST SPLIT YOU IN TWO. -aaaaiiiieeee-" 3540 IF ARK=1 THEN PRINT TAB 5;" YOU HAVE MET THE BALROG, BUTTHE A RKENSTONE PROTECTS YOU. " 3550 IF RING=1 AND ARK=0 THEN PR INT TAB 5; " YOU HAVE MET THE BALROG, BUTYOU ARE WEARING THE M

ZX81 GAME

AGIC RING SO HE CANNOT SEE YOU. 3560 PRINT 3570 IF RING=0 AND ARK=0 THEN PR INT TAB 5; "THIS IS ONLY A TEMPOR ARY INCONVENIENCE, MEANING THAT YOU WILL HAVE TO START AGAIN." 3580 GOSUB 4050 3590 IF ARK=0 AND RING=0 THEN GO TO 9200 3620 RETURN 4000 FOR N=1 TO 20 4010 NEXT N 4015 CLS 4020 PRINT AT 0,0; "*********** ARTIANS ********* ***************** 4036 PRINT 4040 PRINT TAB 5; "THERE ARE MART OTS OF YOUR GOLD SO HE CAN BUY IANS IN HERE WHICH IS NOT SURPRI SING SINCE WE ARE ON MARS" 4045 GOTO 4090 4050 PRINT "PRESS NEWLINE TO CON TINUE" 4060 INPUT @\$ 4065 RETURN 4090 IF RING=1 THEN PRINT TAB 5; 4570 PRINT TAB 5; YOU HAVENT GOT "YOU HAVE THE MAGIC RING BUT ENOUGH GOLD, -OH DEAR- THAT MEAN IT IS USELESS AGAINST THE MART IANS." 4100 IF ARK=1 THEN PRINT TAB 5;" YOU HAVE THE ARKENSTONE BUTITS M AGIC DOES NOT WORK AGAINST MARTI ANS. " 4110 GOSUB 4050 4115 CLS 4120 PRINT TAB 5; "THE MARTIANS A RE A CLEVER RACE, AND ARE GOING TO GIVE YOU THREE GUESSES AT TH EIR SECRET NUMBER (BETWEEN 1 A ND 5). IF YOU GUESS C ORRECTLY, THEY WILL LET YOU G O, IF NOT THEY WILL BLAST YOU WITH THEIR RAY GUNS." 4125 LET Q=INT (RND*5)+1 4130 GOSUB 4050 4135 CLS 4136 FOR F=1 TO 3 4140 PRINT TAB 5; ****--ENTER GUE SS--*** 4150 INPUT G 4620 GOSUB 4050 4160 IF G=Q THEN GOTO 4200 4170 NEXT F 4175 PRINT TAB 5; "zzziiiiippp YO U HAVE JUST BEEN MELTED-bye bye - * 4180 GOSUB 4050 4190 GOTO 9200

4200 PRINT 4210 PRINT TAB 5; YOU GUESSED CO RRECTLY. THE NUMBER WAS ";Q 4220 GOSUB 4050 4230 RETURN 4500 FOR N=1 TO 20 4501 NEXT N 4505 CLS 4510 PRINT AT 0,0; "*********** ************** TROLL *********** 4525 IF ARK=1 OR RING=1 OR (ARK= 1 AND RING=1) THEN GOTO 4600 4530 PRINT 4540 PRINT TAB 5; "YOU HAVE MET A TROLL. THIS IS A GREEDY CREATUR E, WITH VERY SHARP TEETH. HE DEMANDS 2 L THE CANTEEN AFTER T FOOD FROM HIS GAME. " 4545 PRINT 4546 GOSUB 4050 4547 CLS 4550 IF GOLD>2000 THEN GOTO 4900 4560 IF GOLD=2000 THEN GOTO 4800 HAVE TO EAT YOU. " S HE WILL 4575 GOSUB 4050 4580 PRINT " crunch crunch crunc h ***gulp*** LOOK ON THE BRI GHT SIDE, YOUWILL PROBABLY GIVE H IM INDIGESTION" 4585 GOSUB 4050 4590 GOTO 9200 4600 IF ARK=1 THEN PRINT TAB 5;" THE ARKENSTONE IS PROTE CTING YOU FROM THE TROLL, BUT Y OU MAY LEAVE HIM SOME GOLD IF YO U WISH. " 4610 IF ARK=0 AND RING=1 THEN PR INT TAB 5;" YOU ARE WEARING THE M AGIC RING, THE TROLL CANNOT SEE YOU, BUT YOU MAY LEAVE HIM SOME GOLD IF YOU WISH. " 4630 RETURN 4800 PRINT TAB 5; "AW WHAT A SHAM E HE HAS TAKEN ALL YOUR GOLD . " 4805 LET GOLD=0 4810 GOSUB 4050 4820 RETURN

ZX81 GAME

4900 PRINT TAB 5; YOU HAVE ENOUG GIVE HIM TWO LOTS. " H GOLD TO 4910 LET GOLD=GOLD-2000 4920 GOSUB 4050 4930 RETURN 5000 FOR N=1 TO 20 5001 NEXT N 5005 CLS 5010 PRINT AT 0.0; ************* ***** EXIT ********** 5025 PRINT 5030 PRINT TAB 5; "YOU HAVE FOUND THIS IS ACTUALLY TH THE EXIT, E PROFESSORS PERSONALISED MINI M TRANSPORTER. " ATTER 5040 PRINT 5050 IF ARK=1 THEN GOTO 5200 5070 PRINT TAB 5; "BUT YOU HAVENT ARKENSTONE, SO GO AN GOT THE D GET IT YOU HORRIBLE LITTLE ADV ENTURER, OR THE PROF. WILL FEED YOU TO THE TROLLS." 5080 GOSUB 4050 5090 RETURN 5200 PRINT TAB 5; "YOU HAVE GOT T HE STONE, OH YOU ARE A CLEVER ADVENTURER (IVE GOT TO SAY THA T OR YOU WOULD SWITCH ME OFF 1 . 5210 PRINT 5220 GOSUB 4050 5230 PRINT "FOR YOUR COURAGE, THE PROF. MAY GIVE YOU A REWARD-(S OMETHING LIKE A BRAIN PERHAPS ?), THEN AGAIN, HE MIGHT NOT, A WELL." 5250 GOSUB 4050 5260 GOTO 8500 5300 FOR N=1 TO 20 5301 NEXT N 5302 LET L(X,Y)=0 5305 CLS 5310 PRINT AT 0,0; ************* ****** MA GIC RING *********** 5320 PRINT 5330 PRINT TAB 5; "YOU HAVE FOUND THE ONE AND ONLY MAGIC RING, WHI CH MAKES YOU INVISIBLE TO ALL EX CEPT MARTIANSAND SMAUG. " 5350 PRINT 5360 LET RING=1 5370 PRINT TAB 5: "DAMN, THAT MEAN PROBABLY SURVIVE TH S YOU WILL IS GAME, OH WELL, I CAN STILL

TRY TO GET YOU KILLED." **5380 PRINT** 5400 PRINT TAB 10; "I SUPPOSE ... " 5410 GOSUB 4050 5420 GOTO 695 5500 FOR N=1 TO 20 5501 NEXT N 5505 CLS 5510 PRINT AT 0.0; "********** ***************************** ****** **** NOT HING HERE **** *********** ******** ***************** 5526 PRINT 5527 GOSUB 4050 5528 CLS 5530 RETURN 6000 IF Y=1 THEN GOTO 700 6010 LET Y=Y-1 6020 GOTO 550 6100 IF X=4 THEN GOTO 550 6110 LET X=X+1 6120 GOTO 550 6200 IF GOLD>=6000 AND X=1 AND L EV=3 AND Y=7 THEN GOTO 9000 6205 IF LEV=3 AND X=1 AND Y=7 TH EN GOTO 8000 6210 IF X=1 THEN GOTO 700 6220 LET X=X-1 6240 GOTO 550 6300 IF Y=7 THEN GOTO 700 6310 LET Y=Y+1 6320 GOTO 550 6400 IF LEV=1 THEN GOTO 700 6410 LET LEV=LEV-1 6415 LET A=X 6420 LET B=Y 6430 GOSUB 9900 6450 SLOW 6460 GOTO 550 6500 IF LEV=3 THEN GOTO 700 6510 LET LEV=LEV+1 6520 GOTO 6430 8000 FOR N=1 TO 30 8005 NEXT N 8010 CLS 8020 GOTO 8200 8040 CLS 8050 FOR N=0 TO 4 8051 PRINT "3215" 8052 NEXT N 8053 PRINT "15is+2ga+15is" 8054 PRINT "13is+69a+13is" 8055 PRINT "12is+8ga+12is" 8056 PRINT "11is+10ga+3is+(smaug)+3is"

ZX81 GAME

8057 PRINT "10is+12ga+2is+(lives)+315" 8058 PRINT "91s+3ga+2g7+4ga+2g7+ 3ga+2is+(here)+3is" 8059 PRINT "9is+39a+399+49a+299+ 39a+9is" 8060 PRINT "81s+13ga+2S+1ga+81s" 8061 PRINT "Bis+1ga+2S+9ga+4S+8i ×* 8062 PRINT "8is+1ga+3S+7ga+4S+1g a+815" 8063 PRINT "Bis+1ga+4S+5ga+5S+1g a+815" 8064 PRINT "8is+ga+4S+5ga+5S+ga+ Ris" 8065 PRINT "7is+3ga+2S+ga+ge+gr+ ga+ge+gr+ga+3S+3ga+7is" 8066 PRINT "7is+3ga+2S+ga+gw+gq+ ga+gw+gq+ga+3S+3ga+7is" 8067 PRINT "7is+gf+ga+gf+ga+2S+5 ga+3S+ga+gf+ga+gf+7is" 8068 PRINT "64ga" 8090 FOR N=1 TO 100 8095 NEXT N 8096 CLS 8100 PRINT AT 0,0; ************ ************************* **** **** SM AUGS DEN **** ********** ***** **************** 8120 RETURN 8200 GOSUB 8040 8210 PRINT 8220 PRINT TAB 5; "YOU HAVE ENTER ED SMAUGS DENBUT YOU DO NOT HAVE ENOUGH GOLD TO BRIBE THE GUARD. SO HE KILLS YOU" 8230 PRINT 8240 GOSUB 4050 8250 IF RING=1 THEN PRINT TAB 5; "THE RINGS MAGIC WONT WORK NEAR SMAUG. " 8260 IF RING=1 THEN GOSUB 4050 8270 GDT0 9200 8500 FOR N=1 TO 100 8510 NEXT N 8520 CLS 8525 GOTO 8570 8530 PRINT ******************** ******************************** *********** 8540 FOR N=1 TO 18 8550 PRINT "**28is**" 8540 NEXT N ********************************

********** 8568 RETURN 8570 GOSUB 8530 8575 PRINT AT 5,81"very well don e*; 8580 FOR N=1 TO 50 8590 NEXT N 8600 PRINT AT 6,8; "you have show n, ";AT 8,8; "that you are as :-"; AT 10,12; "brave'"; AT 12,12; "cunn ing'";AT 14,10; "and clever'";AT 16,4;"lucky as the professor" 8610 FOR N=1 TO 100 8620 NEXT N 8630 PRINT AT 20,2; "any key for another game " 8640 IF INKEY = " THEN GOTO 8640 8650 CLS 8655 RUN 9000 FOR N=1 TO 30 9005 NEXT N 9010 GOSUB 8040 9020 PRINT 9030 LET GOLD=GOLD-6000 9040 PRINT TAB 5; "YOU HAVE ENTER ED SMAUGS DENAND HAVE BRIBED THE GUARD WITH 6000 GOLD BARS. " 9060 PRINT 9070 PRINT TAB 5; "BUT SMAUG ALWA WITH ONE EYE OPEN, A YS SLEEPS ND HAS SEEN YOU. " 9080 PRINT 9090 GOSUB 4050 9095 CLS 9100 PRINT TAB 5; "YOU HAVE ONLY FIVE ARROWS WITH WHICH TO SHOOT PRESS ""1"" TO SHOO SMAUG, т. " 9105 LET ARR=5 9110 IF INKEY\$<>"1" THEN GOTO 91 10 9120 IF RND).80 THEN GOTO 9150 9125 PRINT " zzzzziiiiiiiipppp you missed . 9130 LET ARR=ARR-1 9131 IF ARR=0 THEN GOTO 9145 9132 GOTO 9110 9145 GOTO 9200 9150 PRINT * zzzzziiiiiiiipppp you hit him ggrrrrrraaaaaaaaaaa you have kil aaa........ you have won the ed smaug arkenstone 9151 LET ARK=1 9160 LET X=1

9170 LET Y=7

9190 LET LEV=3

9191 GOSUB 4050 9195 GOTO 550 9200 FOR N=1 TO 20 9201 NEXT N 9205 CLS 9210 GOSUB 8530 9220 PRINT AT 6,5; you bungling idiot " 9230 FOR N=1 TO 20 9231 NEXT N 9232 PRINT AT 10,5; "the prof wil 1 feed you"; AT 12,5; "to the trol 15...' 9240 GOTO 8630 9300 CLS INSTRUCTIO NS *************** 9320 PRINT 9330 PRINT * YOU ARE AN ADV ENTURER..... (THE PROFESSORS LITT LE BROTHER), YOU, SMAUG AND SOME O THER NASTIESHAVE BEEN TRANSPORTE D TO MARS. "; TAB 6; "YOU ARE IN A NETWORK OF TUNNELS AND CAVES.T HERE ARE THREE LEVELS, EACH LEVEL HAVING 28 CAVES (7 X 4) MA KING A TOTAL OF 84 CAVES." 9360 PRINT * YOU MOVE ABOUT ON A LEVEL USING THE CURSORS, UP A LEVEL USING ""U"", DOWN, USI NG ** D*** 9370 PRINT "PRESS ANY KEY TO CON TINUE" 9380 IF INKEY = " THEN GOTO 9380 9395 CLS 9400 PRINT * YOU MUST COLLEC T 6 LOTS OF GOLD TO BRIBE SMAUGS GUARD THEN KILL SMAUG, STEEL THE ARKENSTONE, AND FIND THE EXIT. (W ATCH OUT FOR THE NASTIES)." 9405 PRINT " SMAUGS CAVE CAN ONLY BE SEEN FROM LEVEL 3 (Y OU MUST ENTER HIS CAVE TO BR IBE THE GUARD" 9406 PRINT "THE EXIT IS ON LEVEL 1, THERE IS A MAGIC RING ON LEVE L 1 TO HELP YOU. THE ARKEN STONE HELP S PROTECT YOU. -- BAD LUCK--. " 9410 PRINT "PRESS ANY KEY TO STA RT" 9420 IF INKEYS=" THEN GOTO 9420 9439 GOTO 500 9500 CLS 9501 PRINT AT 3,6; "LEVEL "; LEV; A T 3,14; "GOLD=";GOLD 9505 LET As="29is"

9510 LET B\$="is+3S+is+3S+is+3S+i s+3S+is+3S+is+3S+is+3S+is" 9520 LET C\$="is+275+is" 9530 LET D\$="2is+S+3is+S+3is+S+3 is+S+3is+S+3is+S+3is+S+2is* 9600 PRINT AS 9610 FOR N=1 TO 4 9620 PRINT B\$ 9630 PRINT C\$ 9640 PRINT BS 9650 IF N(=3 THEN PRINT D\$ 9660 IF N=4 THEN PRINT AS 9670 NEXT N 9680 IF LEV=3 THEN PRINT AT 0,24 ; "8is"; AT 1,24; "is+6S+is"; AT 2,2 4; "is+SMAUGS+is"; AT 3,24; "is+ DE N +is";AT 4,24; "is+6S+is";AT 5, 24; "2is+S+5is" 9685 PRINT AT D.A; "*" 9690 RETURN 9900 FAST 9901 DIM L(4,7) 9902 LET A=X 9904 LET B=Y 9905 GOSUB 9950 9906 FOR N=1 TO 12 9908 GOSUB 9990 9910 LET L(X, Y)=1 9912 NEXT N 9914 FOR N=1 TO 2 9916 GOSUB 9990 9918 LET L(X,Y)=3 9920 GOSUB 9990 9922 LET L(X,Y)=6 9924 GOSUB 9990 9926 LET L(X,Y)=2 9928 GOSUB 9990 9930 LET L(X,Y)=5 9932 NEXT N 9934 GOSUB 9990 9936 LET L(X,Y)=4 9938 GOSUB 9990 9940 IF LEV=1 AND RING=0 THEN LE T L(X, Y)=8 9942 GOSUB 9990 9944 IF LEV=1 THEN LET L(X,Y)=7 9945 LET X=A 9946 LET Y=B 9948 RETURN 9950 FOR X=1 TO 4 9952 FOR Y=1 TO 7 9954 LET L (X, Y)=0 9956 NEXT Y 9958 NEXT X 9960 RETURN 9990 LET X=INT (RND*4)+1 9991 LET Y=INT (RND*7)+1 9992 RETURN

9999 RUN

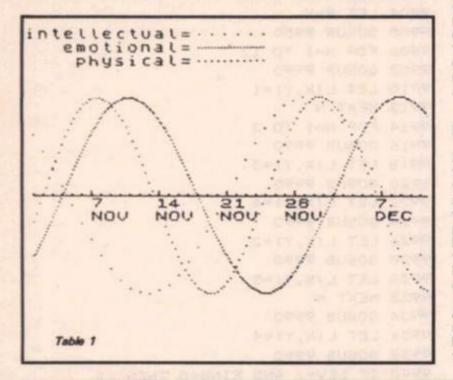
ZX COMPUTING APRIL/MAY 1984

Biorhythms

Under the weather? Check up on your biorhythms with Patrick Garfield of Bedford.

This program uses the high resolution plotting capabilities of the Spectrum to enable you to chart your biorhythms — the biological rhythms of life which are said to help to determine your day to day physical, emotional and intellectual performance. If you have a printer, you can produce a hard copy of your results and when this becomes known you are likely to find the services of your Spectrum heavily in demand to produce printouts for friends, relations and colleagues who have previously shown little interest in microcomputing!

You may well be familiar with the basic theory of biorhythms but a little background data would probably not go amiss. Around the turn of the century a German doctor, Wilhelm Fleiss



and an Austrian psychologist, Professor Herman Swoboda, working independently, discovered that certain physical and emotional problems which they observed in their patients seemed to come and go according to a regular pattern. The variation in physical symptons was found to follow a 23 day cycle whilst the emotional cycle spanned 28 days. After trying out theories on large numbers of patients they became convinced that man's physical and emotional potential varies regularly day by day according to fixed natural cycles which commence at the time of birth.

Ups and downs

In the 1920s their theories were taken up by Dr Alfred Telscher, working with students at Innsbruck. He examined their intellectual performance over a period of time and when he collated his results he found that the declines and improvements in each student's scores followed a predictable pattern not of 23 or 28 but of 33 days. Shortly after their discovery these natural cycles were put to use both in Switzerland and in Japan to help in devising accident prevention programmes for which considerable success has been claimed. Despite this widespread public interest in their use, biorhythms were not really seen until the 1970s when further scientific investigation confirmed their existence and tables to assist in their calculation became available.

The procedure for computation is not really a difficult one. If we accept that fixed patterns of potential are set up at birth which continue throughout life, we should be able to work out a man's physical, emotional and intellectual potential for any given day thereafter. All we need to do is to find out how many days have passed since the day of birth and then use a little fairly simple mathematics to ascertain his current position in each of the cycles. This process forms the basis of the Biorhythms program.

Choose a number

Having coped with the arithmetic involved, the program allows you to present the biorhythm information in one of three ways. Options 1 and 2 produce high resolution graphs

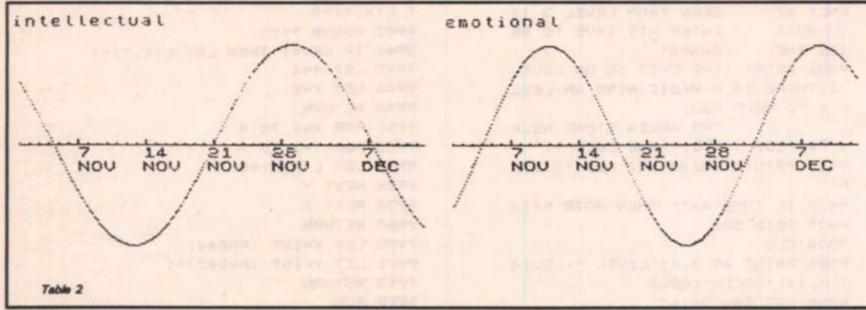
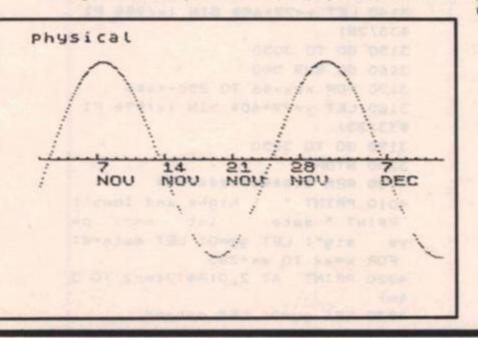


Table 3

select option 1) intellectual emotional and graphs physical shown 00 separate 2) all cycles shown together on one graph list of high and low points or a twelve month period 3)a for a Table 4

of your biorhythms for any month of any year you nominate, with the option to obtain a hard copy if required. Option 2 (see Table 1) displays the intellectual, emotional and physical cycles together on one graph, allowing immediate comparison whereas Option 1, (see Table 2) presents a separate graph for each of the cycles making it easier to study in detail the particular cycle in which you may be interested.

Option 3 is a fascinating, if slow moving, routine which checks your biorhythms for a whole year from the chosen date and prints out a list of those dates when all three cycles are high at the same time or when they all hit a low-point together. You will see from Table 3 that the display shows the date,



followed by an indication of the height of each of the cycles on that day (where 100 is the maximum possible and -100 the minimum). The final column indicates the level of significance of each particular date. For example, a significance of 10 means that all the cycles are peaking more or less together and emotional, physical and intellectual energy available should be at a maximum (a good day for climbing Everestl) A value of 2 would indicate that all the cycles are on the high side but much less emphatic. A score of -10 shows that all the cycles are hitting rock bottom together (you might be well advised to stay in bed!)

Typing and loading

When you have typed up the program you should save it by entering GOTO 9999 unless you have a favourite save routine of your own. On loading, the program self-runs and offers the three options outlined above (see Table 4). When you have entered your selection, you will be prompted to enter your date of birth starting with the day of the month, then the number of the month, then the year. Next you will be asked to enter the month to be considered followed by the year. Options 1 and 2 begin to draw graphs on the screen, while Option 3 will start to print out its list. In this case, as it can sometimes take it a couple of minutes to wade through a whole year's calculations, the Spectrum kindly displays a little message at the end of the list to tell you which month it is thinking about so that you will know that it is alive and can follow its progress through the year. All three options offer the choice of entering "p" if you wish to dump to the printer, or just pressing ENTER if you don't.

You will see from Table 5 that the structure of the program is fairly straightforward, however, it seems to be amazingly difficult to get a computer to understand when it has to count 29 days for February with the result that some of the program lines get a bit complex.

		-				-		_	-	-	_					_	_	
30.00	Pr	09	ira	a m		st	•	υc	t	UI	e		5	2	5			
100	suax				i	ne		to		dı	a	W	-	9 .	a	Ph		
300	su ca si	lu	Li	at	il	ng	1	nu	m	b€	tr	-	0.	F	di	ay	5	
4003												i	n	a	de	di	nş	,
1000	in	tr	00	JU	c	to	•	y	٢	00	12	i	ne	2				
2000	op	ti	or	1	2	٢	0	Ut	i	ne	=							
3000	OP	ti	01	1	1	r	0	ut	i	ne	2							
4000	OP	ti	or	•	3	r	0	ut	i	ne								
Table	5																	

10 REM SPECTRUM BIORHYTHMS @ P .A.GARFIELD 20 GO TO 1000 50 DATA 31,28+(1 AND (m)2 AND INT (yy/4)=yy/4)), 31, 30, 31, 30, 3 1,31,30,31,30,31,31 100 REM *********** 110 PLOT x+4-xx*6,72 120 IF x/6 (> INT (x/6) THEN RETURN 130 PLOT x+4-xx*6,73: LET date= date+1. 140 RESTORE 50: FOR g=1 TO m: R EAD c: NEXT q 150 IF (m=2 AND (INT (yy/4)=yy (4)) THEN LET C=29

ZX COMPUTING APRIL/MAY 1984

160 IF NOT (INT ((date-1)/7)= (date-1)/7 AND date)1) THEN GO TO 190 170 FOR w=72 TO 75: PLOT x+4-xx *6.W: NEXT W 180 IF (x-xx#6)/8(28 THEN PRIN T AT 13, (x-xx*6)/8;date-1: PRIN T AT 14, (x-xx*6)/8;A\$((m-1)*3+1 TO m*3) 190 IF date>c AND NOT (INT (y /4)=y/4 AND m=2) THEN LET m=m+1 : LET date=1 200 IF date>c+1 THEN LET m=m+1 : LET date=1 210 RETURN 300 REM *********** 310 RESTORE 50: LET mo=0: FOR s =1 TO m-1: READ q: LET mo=mo+q: NEXT S 320 LET ye=(yy-1900) #365+ INT ((yy-1901)/4) 330 LET t=d+mo+ye 350 RETURN 400 FOR a=0 TO 40 STEP b: PLOT 108+a, 173-c: NEXT a: RETURN 500 PRINT AT 3,0;5\$((WW-1)*12+ 1 TO (WW-1)*12+12): RETURN 1000 REM *********** 1010 CLS 1020 LET AS= "JANFEBMARAPRMAYJUNJ ULAUGSEPOCTNOVDECJANFEB" 1030 LET bs="intellectualemotion physical al 1040 PRINT "select option"''"1) i ntellectual emotional and P hysical cycles shown on 5 eparate graphs"''"2)all cycles shown together on one graph"' ""3) a list of high and low point for a twelve month period" 5 1050 INPUT dd 1060 CLS 1070 INPUT "day of month born "; d 1080 INPUT "month ";m 1090 INPUT "year ";y: LET yy=y+(1900 AND y(1900): GO SUB 300 1100 LET dob=t: INPUT "enter mon th for calculation ";v: LET m=v 1110 INPUT "year ";y: LET yy=y+(1900 AND y(1900): LET u=1: LET d =1: GO SUB 300 1120 LET new=t 1130 LET dif=new-dob 1140 LET xx=dif 1150 LET ww=1: IF dd=1 THEN GO TO 3000 1160 IF dd=3 THEN GO TO 4000 2000 REM *************

2010 PRINT AT 0,0; "intellectual =": LET b=8: LET c=2: GO SUB 400 2020 PRINT " emotional=": LET b=2: LET c=10: GO SUB 400 2030 PRINT " physical=": LET b=4: LET c=18: GO SUB 400 2040 LET date=1: LET xx=dif 2050 FOR x=xx#6 TO 250+xx#6 2060 LET y=72+60* SIN (x/99* PI) 2070 IF x/6= INT (x/6) THEN PLO T x+4-xx#6.y 2080 LET y=72+60* SIN (x/99* PI (23*33) 2090 IF x/2= INT (x/2) THEN PLO T x+4-xx*6, y 2100 LET y=72+60* SIN (x/99* PI /28*33) 2110 PLOT x+4-xx*6, y 2120 GO SUB 100 2130 NEXT x 2140 INPUT "enter P to print";v\$: IF v="p" THEN COPY 2150 STOP 3000 REM ************ 3010 GO SUB 500 3020 LET date=1: LET xx=dif 3030 FOR x=xx*6 TO 250+xx*6 3040 LET y=72+60* SIN (x/99* PI 3 3050 PLOT x+4-xx*6, y 3060 GO SUB 100 3070 NEXT x 3080 LET date=d: LET xx=dif: LET m=v 3090 INPUT "enter P to print";v\$: IF vs="p" THEN COPY : LPRINT : LPRINT : LPRINT : LPRINT 3100 CLS : LET WW=WW+1 3110 GO TO 3040+ww*40 3120 GO SUB 500 3130 FOR x=xx*6 TO 250+xx*6 3140 LET y=72+60* SIN (x/99* PI *33/28) 3150 GO TO 3050 3160 GO SUB 500 3170 FOR x=xx*6 TO 250+xx*6 3180 LET y=72+60* SIN (x/99* PI *33/23) 3190 GO TO 3050 3200 STOP 4000 REM ************* 4010 PRINT " highs and lows": PRINT * date int emot ph sig": LET gg=0: LET date=d: YS FOR x=xx TO xx+365 4020 PRINT AT 2,0;A\$(3*m-2 TO 3 ¥m) 4030 LET gg=0: LET date=d

4040 FOR x=xx TO xx+365 4050 LET aa= SIN (x* PI *2/33) 4060 LET bb= SIN (x* PI #2/28) 4070 LET CC= SIN (x* PI *2/23) 4080 RESTORE 50: FOR g=1 TO m: R EAD c: NEXT q 4090 LET ch=0 4100 IF (m=2 AND (INT (yy/4)=yy (4)) THEN LET c=29 4110 LET date=date+1 4120 IF date>31 AND m=12 THEN L ET m=1: LET date=1: LET yy=yy+1: LET ch=1 4130 IF date>c AND NOT (INT (y /4)=y/4 AND m=2) THEN LET m=m+1 : LET date=1: LET ch=1 4140 IF date >c+1 THEN LET m=m+1 : LET date=1: LET ch=1 4150 IF (ch=1 AND 99(20) THEN P RINT AT 99+2,0;A\$(3*m-2 TO 3*m) 4160 IF (aa+bb+cc(2.4) AND (aa+b b+cc>-2.4) THEN GO TO 4300 4170 LET 99=99+1 4180 PRINT AT 99+1,0;date; TAB 2; "-"; m; "-"; yy-1900; " "; 4190 IF aa<O THEN PRINT TAB 10

4200 PRINT TAB 11; ABS (INT (a a*100)); 4210 IF bb(0 THEN PRINT **TAB 16** : "-": 4220 PRINT TAB 17; ABS (INT (b b*100)); 4230 IF cc(0 THEN PRINT TAB 22 : "-": 4240 PRINT TAB 23; ABS (INT (c c*100)); 4250 IF cc(0 THEN PRINT TAB 29 1 - - 11 4260 LET ee= ABS (aa+bb+cc)-2.3: LET ee= INT (ee/7*100+.5): PRIN TAB 30;ee 4270 IF 99(20 THEN GO TO 4300 4280 INPUT "enter P to print";v\$: IF vs="p" THEN COPY 4290 LET gg=-2: CLS 4300 NEXT × 4310 INPUT "enter P to print";v\$: IF vs="p" THEN PRINT AT 99+2 , 0; " ": COPY 4320 STOP 9999 SAVE "BIORHYTHMS" LINE 1: P RINT "VERIFY": VERIFY "BIORHYTHM S": CLS : PRINT "O.K."

DENIS THROUGH THE DRINKING GLASS



Why did Denis Thatcher visit the Pope wearing a truss and a parachute and carrying a lawn mower? What use is the cherry blossom? Who is that strange tramp in the woods?

Only you can discover, but first you must deal with Ken Livingstone, Norman Tebbitt and lots of other characters in this zany political adventure.

Written in humorous verse. 100% machine code - using the Quill from Gilsoft.

Losing is often funnier than succeeding - don't play it, play with it. - 48K Spectrum £5.50 incl. p&p.

ARCHIMEDES' MAGIC SCREW

Probably the most complex logic problem you will ever play. 48K Spectrum £5.50 incl. P&P

Fresh from inventing the camel-driven date stoner, Archimedes is up to his neck in hot water again. Help him make new discoveries - help him discover the secret of the universe - help him find the soap.

WAIT FOR THE DENNIS SEQUEL! THE TEBBIT

APPLICATIONS Dept. ZX, 8 St. Paul's Road Peterborough PE1 3DW



MASTERFILE'S machine coded flexibility gives you 32K (max) per file - 26 fields per record - up to 128 characters per field multiple level searches for numeric or character comparisons data presentation in any one of 36 user-defined displays which may be sequenced by any field - USER-BASIC for tailored "... the most comprehensive of the data-bases processing. Sinclair User June 1983

With example file and detailed manual £15.00

Spectrum **48K**

vmaste DRAWMASTER is the ultimate DRAW AND PAINT utility for the Spectrum - compose your own HI-RES pictures with 8 direction 2 speed hand draw keys - fast fill - enlarge/reduce facility for all or part of the screen plus all the Spectrum colours and attributes - over 50 commands in all.

With detailed instructions £6.95 AN DISPLAY



DLAN ('dee-lan') DISPLAY LANGUAGE is a powerful machine coded interpreter for generating DYNAMIC TEXTUAL DISPLAYS for advertising and education - all commands are single letter or symbol - with 4-way scroll of 11 type-faces through user-defined windows

With detailed manual £7.95

All programs mailed 1st class by return. Prices include VAT and postage within SAE for full list. Europe

Dept.(ZX) 15RousRoad, Buckhurst Hill, Essex, IG9 6BL England 01 504 0589





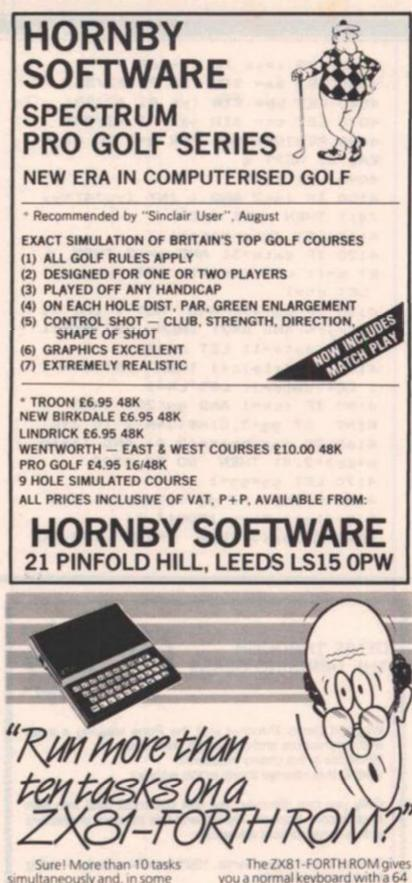
	Mastering Machine Code on Your ZX SPECTRUM		
	Toni Baker, 315 pages	£9.95	
	Beyond Simple BASIC — Delving Deeper into Your ZX SPECTRUM		
	Dilwyn Jones, 206 pages	£7.95	
	Programming Your ZX SPECTRUM Tim Hartnell, Dilwyn Jones, 230 pages	£6.95	
	Go Games and Applications for the ZX SPECTRUM David Harwood, 90 pages	\$4.95	
	Creating Arcade Games on the ZX SPECTRUM Daniel Haywood, 158 pages	£3.95	
	Instant SPECTRUM Programming Tim Hartnell, 126 pages, C60 cassette	£4.95	
	20 Simple Electronic Projects for the SPECTRUM, ZX81 and Other Computers		
	Stephen Adams, 104 pages	£6.45	
	Putting your SPECTRUM to Work Chris Callender, 88 pages	£4.95	
	SPECTRUM Machine Code made Easy Vol. One (for beginners)	-	
	James Walsh, 222 pages	£5.95	
	 SPECTRUM Machine Code made Easy Vol. Two (advanced programmers) 		
	Paul Holmes, 152 pages	£5.95	
	Mastering Machine Code on your ZX81 Toni Baker, 188 pages	\$7.50	
	Getting Acquainted with your ZX81 Tim Hartnell, 128 pages	£5.95	
	The Turing Criterion — Machine Intelligent Programs for the 16K ZX81		
	Harrison, Charlton, & Jones, 154 pages	£5.25	
	34 Amazing Games for the 1K ZX81 Alastair Gourlay, 54 pages	£4.95	
	49 Explosive Games for the ZX81		
	Tim Hartnell, 138 pages	£5.95	
1			1
In	terface Publications, Dept.ZXC, 9-11 Kensington		

High Street, London W8 5NP. Please send me the books indicated. I enclose £.....

Name:



Untertaine books are available from computer and book stores, including W.H.Smitha, muses, Boots and Discots. Trade supplied by The Computer Bookshop, 30 Lincoln Boed ton, Birmungham B27.6PA 1021 707 7544, julies 134 361.



Sure! More than 10 tasks simultaneously and, in some cases, up to 300 times faster! That's what replacing the basic ROM with the new FORTH does for the ZX81 – and more!

The brains behind the breakthrough belong to David Husband, and he's building Skywave Software on the strength of it. Already orders are flooding in and it's easy to see why.

The ZX81-FORTH ROM gives you a totally new system. In addition to multi-tasking and split screen window capability, you can also edit a program while three or four others are executing, schedule tasks to run from 50 times a second to once a year, and with a further modification switch between FORTH and BASIC whenever you like. The ZX81-FORTH ROM gives you a normal keyboard with a 64 character buffer and repeat, it supports the 16k, 32k, 64k RAM packs, it is fig-FORTH compatible and it supports the ZX printer.

The price, too, is almost unbelievable. As a "fit it yourself Eprom", complete with manual, it's just £25+VAT. Add £2 p&p UK (£5 Europe, £10

outside Europe) and send your order to the address below.



SINCLAIR NEWS

Is this a Quantum Leap?



ZX Computing was at the QL launch in January and a very enlightening occasion it was too. Simon Rockman has taken a quick look at the latest machine to be unveiled by Sinclair.

As Sir Clive pointed out, Sinclair Research has a larger share of its homemarket than any other manufacturer in the world and that market has the greatest number of home computers per capita. This is an excellent base from which to be ambitious, and the QL certainly is that. Based on one of the most powerful CUP (Central Processing Unit) chips around, the name Quantum Leap may not be modest but it is certainly justified.

Like all Sinclair machines, the QL is small – 47 by 14 cm and 5 cm deep (19" by 6" by 2") and light, just over 1kg (3lbs). It has a proper, full 65 key QWERTY keyboard with a good feel and the L shaped ENTER key is much larger than the others. For the first time Sinclair have done away with the single key entry system. To the left of the main keyboard are 5 function keys and to the right are two of the new QL microdrives.

Currently these are the only available way of storing data — Sinclair argue that a cassette interface is out of place on a machine of this power.

ZX COMPUTING APRIL/MAY 1984

However, the tape cartridges are expensive and will bump up the price of games. A prototype hard disc has been developed but is a long way from being ready for production and will certainly be expensive. The new microdrives are a development of the ZX version and although they take the same cartridges, they are not compatible with theSpectrum. QL microdrives are supposed to be more reliable, guaranteeing 100K as opposed to the 85K from ZX microdrives.

This improvement has been achieved at the expense of speed and by using an improved design involving new, custom chips. Up to six extra microdrives can be added but even this 800K of storage is a bit feeble for a machine which will be expandable to 640K when the promised ½ Mb rampack becomes available. The other option open to software houses is to use cartridge ROMs, which although they look the same, are also not ZX compatible. On a large scale, these may be cheaper to produce but the initial cost is much higher and they only hold 32K.

Initially the QL looks as though it will be VERY fast: it has a clock speed of 7 ½ Mhz and 32 bit internal registers. The 68008 only has an 8 bit data bus, which although slower because it has to do two accesses for each operation, allows the cost of the other chips to be kept down. This is part of the secret of the QLs low price. The 68008 has an extremely powerful instruction set including multiplication, division and string handling. It can also detect some errors itself rather than crashing.

At the launch it was said that as yet no games had been written for the QL but when people get down to it there should be some very spectacular games produced. The graphics resolution is 512 by 256 with 4 colours or 256 by 256 with 8 colours: the manual points out that this resolution allows colours to be mixed and with the stipple effect and flashing option you can have quite a variety.

The machine itself is stunning value but given that it comes with exceptionally good software, comprising a wordprocessor (QL Quill), database (QL Archive), spreadsheet (QL Abacus) and graphics package (QL Easel). These alone would cost at least £400 as a set so they go to make the QL a positive bargain as well as practical.

At the time of writing (late January) we have not yet had a machine for review, indeed as far as we know, the BASIC (a very powerful implementation called Super BASIC) is not vet finished. So we have no means of coming to a totally accurate conclusion. But with a 68008 plus a second 8049 processor to handle sound and various housekeeping jobs it should be good. If the flat screen TVs are anything to go by, Sinclair are getting better at keeping delivery promises but a letter dated 13th February stated that delivery could be delayed until the end of Aprilso they're still far from punctual. I've ordered two, one at the start of the launch. Does that make me the first individual to order one? Roll on delivery.

More software from Sinclair

Two interesting packages have recently arrived from the Sinclair stable, called "Beyond Basic" and "Musicmaster" both written by Incentive Software Ltd. Both programs were packaged in an eye-catching box with a slim instruction booklet.

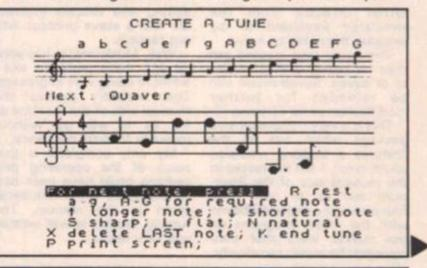
Beyond Basic is designed to teach and explain the workings of your micro and simple machine code programming. The manual is brief and is obviously intended to be that way to encourage the user to work through the program.

One fascinating feature is

the experimental stage which lets you write your own Z80 assembler programs and then displays the effects on screen.

The concepts are simple and, as the manual says, the aim of the program is to make learning easy. I let an associate try it out in a school and he said that it was an excellent introduction to the subject for his computer studies class.

Musicmaster also has a piano key and operating key overlay for the keyboard. The program is designed to enable you to create your own tunes, but gives you two options:



SINCLAIR NEWS

In Brief

 Picturesque who sell the widely acclaimed Spectrum Editor/Assembler and Monitor, have re-written both programs and they now contain commands making full use of the microdrives, network and RS232 facilities.

The new version will work with both tape and Microdrive systems and the price remains the same, £8.50 for the Assembler and £7.50 for the Monitor.

If you already own these programs and want to upgrade to the new versions, then Picturesque will replace them for £1.50 each if you send the earlier versions back to 6 Corkscrew Hill, West Wickham, Kent BR4 98B.

• Elephant Software, well known for their range of mindstretching puzzle and strategy programs, have ventured into the world of arcade style graphics. However, their new program, 'Kosmik Pirate' is predominantly a strategic enactment game.

With your on-board computer flushing out space craft in the outer orbits of earth, you try to wreak havoc among the other space travellers. Many and varied are your problems, including a mutinous alien crew.

Kosmik Pirate can be trapped at 41 Haymill Road, Burnham, Berks SL1 6NE for £5.65.

 Moon Buggy, Sci File and 1994 (Ten Years After) are the latest Spectrum offerings from Visions, a company which has gained a large following in a short time.

Sci-File is an interesting looking program for the serious programmer and is described by Visions as a program generator that will teach you how to program and then help you apply it to any project you wish — from home computing to meal planning.

At £24.95 for Sci-file you've got to be serious!

• Hello and welcome to W D Software who have produced their first offering, 'Tradewind' for the 48K Spectrum. This is described as a graphic adventure trading game and is available from Hilltop, St Mary, Jersey, Channel Islands for £5.00.

Although a new company, the writer, owner/proprietor,Mr C C Wilton-Davies has already marketed a program through Workforce called 'Do Not Pass Go'.

• Hot on the heels of Vampire Village and Space Island, Terminal Software have released 'City', another in their series which they describe as "exciting real time adventures".

• Shakin' Stevens' latest cassette LP, "The Bop Won't Stop" contains a Spectrum program at the end. Despite the publicity, I wouldn't recommend buying it just for the game – a variation of the old "Dodge 'em" game of which many mags (including ZXC) have published versions.

True, the game is in m/c and at the hardest level is impossibly fast, but just consider it a bonus if you are already a Shakey fan. (Modesty forbids me to mention that I used to know Shakey in the "Sunsets" days!)

either directly from the simulated keyboard or by entering the notes by name.

The music thus created can then be heard, altered, added to or saved. Saved music can be reloaded for further modification or for listening to.

This is a very comprehensive package which has all the features a budding musician could want. I am interested in the musical side of the Spectrum and up to now have found that the major problems with the music programs on the market were that they replayed the music too slowly, editing was virtually impossible and a stave printout was not feasible.

Well, Musicmaster has solved ALL these problems and I admit to being very impressed. This probably pushes the musical side of the machine as far as it will go without recourse to extra hardware.

My only complaint is that some of the operating procedures could have been better explained with more detail given in the manual. The tutorial section is well written and verv useful.

Building on success

It seems that Sir Clive isn't just concerned with making successful computers, even his buildings are winning awards these days! Sinclair's new £750,000 computer centre in Cambridge has recently been awarded a major commendation from the Buisness and Industry Panel for Enviromental Award 1984.

The centre was purposeplanned for Sinclair and combines Cambridge traditions with innovations in architectural design, interior furnishing and enviromental control systems. As can be seen, traditional brickwork is combined with stainless steel and glass to give the centre a very modern look. The yard, between the building and the outhouses, has been transformed into an enclosed atrium.

One of the most interesting features of the building is the intregrated control system which is based on an original well. This, together with a second borehole, supplies water at a constant 12°C all year round. Supported by a solar energy facility in the central the whole court. microprocessor controlled system automatially selects the most effective and energy efficient heating method, switching between electric heat machine/thermal store and gas boiler. This system also controls all lighting.



Alchemist drives you Stonkers!

Releases from Imagine are events worth noting and two eyecatching packages arrived recently in the ZX office. Both are for the 48K Spectrum and are priced at £5.50. I ran both programs through my machine briefly and that was enough to see that they are both superb games which will need a lot of playing before being mastered.

Stonkers is a war strategy game which uses graphics and an element of arcade action. It is probably the closest implementation so far on the traditional wargames theme. Written by John Gibson **ZX SOFTWARE**


In

(ZZOOM and Molar Maul) the scene is a map of a coastline with two opposing forces of equal strength on either side of a river mouth.

Deployment of your forces amidst mountains, plains and marshland in an effort to capture the enemy (the computer) port and HQ while defending your own, is a complex task with thousands of variations. Not a five minute zap game but one which I found fascinating and hard to tear myself away from to write this item!

Alchemist is Imagine's version of an arcade adventure game. Many companies have attempted this with varying degrees of success: The Hobbit was a superb text game with graphic pictures, Valhalla animated the graphics, Halls of the Things and Lunar Jetman were arcade games with a quest. The first class graphics make this an outstanding game and, remembering that I only had time for a quick look, the theme and locaions appear involved enough to ensure a lot of playing.

The plot puts you in control of the alchemist who has to search for four pieces of a hidden scroll which will unlock his powers to slay his enemy, the warlock. The Alchemist has the power to transform himself into an eagle and fly — impressive stuff from Ian Weatherburn (Zip Zap). I will get our regular reviewer to look at these in more detail but meanwhile check them out at your nearest stockist!



Booked!

Puffin publishing company have launched an interesting series of books accompanied by tapes with Spectrum programs. The programs complement the science fiction stories which are of the fastaction adventure type. Three books/tapes form a series called 'The Korth Trilogy' written by PK McBride, another exteacher seduced by the lure of the micro.

Involvement is the name of the game as you journey beyond the outer limits to join the members of Interplanetary. Patrol in their fierce and ingenious battle against the mighty Korth empire. Each pack contains an illustrated book and cassette with three individual programs apiece.

The titles are 'Escape from Arkaron', 'Besieged' and 'Into the Empire' and are reasonably priced at £4.95 each. 'The Warlock of Firetop Mountain' is the fourth title, a number

ZX COMPUTING APRIL/MAY 1984

one children's bestseller which has already sold a quarter of a million copies. This book was a good attempt to emulate the cult role-playing game of Dungeons and Dragons where jumping-over-hazards type game. What makes it special is the impressive motorcycle graphics, especially the variety of crash sequences. My family loved this one and it is this month's Editor's family favourite.

• Two new programs have arrived from Incentive Software: 'Mountains of Ket' is the first in a three part series of traditional text adventure games. I wandered round the opening scenes but met my demise soon after, another one for adventure fans to check out.

Microsphere have sent us their latest game, 'Wheelie' to

review. Selling at £5.95, it is a drive-your-bike-avoiding-and-

The other is 1984, fancy being Mrs Thatcher? (I'm sure there's a joke in there somewhere!) This simulation game gives you the chance to rule the country, a sophisticated version of the old 'Kingdoms' game. Both games cost £5.50 from 54 London Street, Reading RG1 4SQ.

 Probably the most unusual program to arrive is 'Diabetes', the first in a series for the Spectrum entitled 'The Positive Health Programs' from Dunitz software.

Intended to help diabetics understand all about the subject and how to keep it under control, one side is for insulin users and the other side for those who are not.

Using graphics and a question-and-answer technique, this is a really helpful program which could have a use in schools for health education.

• Superleague is a program released by Cross Software of 37 Langford Crescent, Barnet, Herts EN4 9EH for £6.50.

The company claims that it is the most sophisticated simulation of its type, containing a full 22 team league and 42 match season...

• Fawkes Computing is another new company which we welcome to the fold. Their first release is Gamestape 1 for the 16K ZX81 and contains four games for £4.95. I have sent this tape on to our reviewer for a proper assessment in the next issue.

the reader turns to different pages depending on a choice of actions he can make.

The tape admirably complements the book, being a variation on the program voted by James Walsh as his favourite 1983 game, Halls of the Things by Crystal Computing. The game involves negotiating a maze in real time, finding the hidden keys and defeating the multitude of fiendish monsters.

Brief

This is sold as a book/tape pack for £6.95 or as a tape only for £5.50. I am wholeheartedly in favour of encouraging the art of reading and recommend you look these packs out and see for yourselves!

A software adventore pack with storybook PLUS games for your Spectrum



ZX SOFTWARE

In Brief

 ZX81 owners are also remembered by Software Farm, Freepost (BS3658)A, Bristol BS8 2YY who have produced a hi-res graphics game to run on the standard 16K ZX81, no hardware needed.

With a screen resolution the same as that of the Spectrum, Forty Niner is a challenging 'Miner' type game and costs $\pounds 4.95$.

• A set of computer related mystery adventure story books have been marketed by Armada. This is an unusual venture which features two boys (wot no girls!) who solve mysteries with the aid of a computer.

The gimmick is that programs are given which the reader can enter on his own machine (they are compatible with most popular computers) to solve it himself.

At £1.25 each this could be a useful bait with which teachers can encourage reluctant readers in their thankless battle against illiteracy. The name? 'The Bytes Brothers', what else!

• Another well established name, Quicksilva, recently launched a new range of games. Four of these are for the Spectrum and include the titles, Dragonsbane, Fred, Lazerzone and in complete contrast, The Snowman, based on episodes from Raymond Briggs' best-selling book. (I wonder what the chances are of ever seeing Fungus the Bogeyman on our television screens?)

First of a series?

As one company collapses, another rises. Soft Shop, who have opened their first shop at 55 St Peters Court, Chalfont St Peter in Buckinghamshire, are rising.

The shop will stock in excess of 1,000 popular computer programs for the major computers, together with books, blank data tapes, leads, joysticks and a host of other accessories. It will also provide opportunity for shoppers to get 'hands on' experience.

Stuart Kotchie, the mangaging director, said "there is a desperate need for specialisation of this kind, computer hardware outlets do not have the experience of fast moving consumer goods'.

But why Chalfont St Peter? 'We chose it as a launch pad because our research shows a high percentage of home computer owners in the surrounding areas. People are prepared to travel quite some distance to get what they want.

Stuart has a lot of experience in retailing and actually encourages customers to try out programs before buying. His staff for this (and all other branches to be opened) will be chosen from the locality in which the shop is set and they will be computer enthusiasts who will be trained in a very special way to meet the need of a Soft Shop.

We look forward with interest to finding out the locality of the next shop in this chain. Will it become a chain store rival to Marks & Spencer?



A twosome from Hewson

Hewson Consultants have not forgotten that many Spectrum owners are using 16K and their latest releases are Nightflight II and 3D Seiddab Attack (I wonder if the fact that Seiddab spelt backwards is Baddies has any significance!).

In my usual curious way I tried both games and, as is to be expected from a company with the experience and reputation of Hewson, was impressed with both of them. (Believe it or not, I do actually dislike some games, it's just that the standard seems to be very high recently.).

Nightflight II is an enhanced version of their previous game Nightflight (surprise, surprise). This improved version contains a shifting perspective which shows the correct view of runway lights and surrounding hamlets from whichever direction the airfield is approached, and the engine sound is more realistic, varying with the engine speed.

A printer copy of your performance rating is also available after each flight. Mike Male, the author, is a keen pilot and is an air traffic controller by profession!

3D Seiddab Attack is a very impressive 'shoot the aliens game', the graphics are excellent and the 3D effect is obtained by use of perspective. You are a tank driver moving through city streets trying to destroy alien craft which swoop and attack you. Great screen display and I found it very addictive; two more for our lucky reviewer!

Nightflight II and 3D Seiddab Attack run on any Spectrum and cost £7.95 and £5.95 respectively.

A quest is over

Adventure games have a following which is so strong that a magazine dedicated solely to them has been marketed. If you are a bit like me, get so far then get stuck and somehow never seem to be able to find the time to go back to it, it is heartening to hear that someone manages to complete a game!


Hewson Consultants' adventure, 'Quest' has been cracked by Frazer Hubbard, a fifteen year old from Godhurst in Kent. Andrew Hewson, head of the company and microcomputer expert, was amazed that it only took him about six weeks to complete. "We expected that it would take someone at least six months to unravel Quest, so we were very surprised when Frazer rang the office and proved he had completed it by revealing the ending".

Frazer spent many hours involved in the game during the school holidays and his concentration on the game probably meant that he made fewer mistakes than might be expected. He bought his Spectrum with some of the money from a compensation award he received because of an accident last year when he was knocked off his bicycle. Frazer is at present studying for his O levels, one of which being Computer Studies and hopes to start a career in computer programming.

Frazer's family are all interested in computers, but he has run ahead of the rest of the family and become the household expert. He prefers to play adventure games, finding them "better and more interesting than arcade games" and says that he is looking forward to the launch of the next Hewson adventure game, Fantasia.

Although Frazer admits that he had a little help from the Hewson office, the majority of the game and the final stages were solved by himself. His verdict: "Quest is hard, but not too difficult to make you give up, you have to use the

ZX HARDWARE



TV or not TV

Sony is one of the few to acknowledge the existance of the computer with the production of their KV1430 Trinitron 14" Colour TV. It is designed with a special RF computer connection socket at the front of the set which is pre-tuned to a special button.

The styling of the set is also

better for computists as it has

a vertical screen which is raised a few inches from the base to allow the computer or games console to sit in front without obscuring the screen.

Well worth considering when the pressure between computer and family TV is too great, although the price of £249.00 seems a little expensive for a second set.



clues you're given and look for the simple solution instead of complicated answers. Quest has a lot of red herrings." Finally, a quick tip: "Keep the ring, but pick up and drop the golden chalices".

In Brief

• Two of the speech units on the market are likely to lose their voices. Timedata's speech units ZXM and ZXS are being discontinued. When asked by yours truly "why?" Timedata replied "No reason . . . "

The other unit likely to disappear is the Computer Add Ons' SS1 Speech Synthesiser, the manufacturing company is no longer producing them. An Add Ons' spokesman said that they were "considering alternatives."

 The ZX LPRINT Centronics printer interface for the Spectrum from Euroelectronics is now being supplied compatible with the Sinclair Interface 1 and Microdrives. Don't despair if you already have the ZX LPRINT Mk1 or Mk2, they will supply you with a conversion kit to ensure compatibility.

This conversion consists of a miniature switch in one of the connections which you can fit yourself for £1.90, or, if you're like me, get fitted for £3.25 by Euroelectronics at 26 Clarence Square, Cheltenham, Gloucester GL50 2JP.

• Ceran Software, producers of the ZX81 monitor have announced the arrival of a monitor for Spectrum owners. Further details can be obtained from Ceran at 9 Parliament Road, Thame, Oxon.

• Ed's Tip: Keep an eye open for Morex peripherals, I hear a rumour that they are developing a 5.25" disc drive package for the Spectrum priced around £220.00.



The key to success?

Transform Ltd, well known for their range of business software, have ventured into the field of Spectrum add ons with the launch of their professional keyboard. Up until now you had a choice of keyboard with a copy of the Sinclair keys and a numeric keypad (DK'Tronics) or a keyboard modified to simulate a typewriter key layout with a full sized space bar (Fuller).

Transform have combined the two and produced a

keyboard which they claim is suitable for everyone's need; home, accountancy and word processing.

The keyboard has been designed to incorporate the micro-drive, a centronics interface and the power supply. It has 59 keys including the full sized space bar, a large ENTER key and a numeric keypad. "E" mode can be accessed by a special single key and a decimal point key is supplied on both the numeric and the

ZX HARDWARE

normal keypads.

One very useful feature is an on/off switch with a LED attached. Installation is supposed to be easy, no soldering is required. I phoned Transform and was told that they have had a good response to their adverts so far. Their output is a modest 100 per month, but they already have plans to in-

crease this.

When we receive a model for review we will give you more details, but meanwhile you can get one from Transform Ltd, 41 Keats House, Porchester Mead, Kent. A little more costly than its rivals, the keyboard will set you back £69.95 plus £2.00 postage and packaging.

A Byte in time

Fed up with waiting for the Microdrives to become available in the shops? Need fast access, mass storage? Perhaps the new Byte Drive 500 units might be worth a look. These are floppy disc drives using single sided, double density 3" CF Compact Floppy Discs with a formatted capacity of 220K per side in 11 sectors. This gives a total of 440K and typical access time to files is 3ms.

The unit is housed in a tidy case measuring 73.5mm high, 152mm long and 124mm wide. Double sided drives and extending the capacity to 1M are planned developments during the year.

The system, developed by ITL and Tyrell Systems, is unusual in that the conventional and cumbersome interface card which would normally connect the computer to the disc has been eliminated and has actually been built into the cable itself. This cable contains all the disc control hardware and incorporates a 1.5" x2" plastic block moulded to a 34 way IDC connector. The company writes; "The moulded block encapsulates a custom hybrid on a ceramic substrate, which embodies all the control circuitry needed for the Disc Operating System", so now you know: my head aches!

Furthermore, the main components are a ULA, 16K ROM and a Disc Controller Chip. A power supply unit is supplied in a matching case, and a manual is available. Upgrading to 5.25" drives is also planned for the future. Initially produced for the Oric, cables for the BBC and the Spectrum followed and should be available now.

Oh, just one minor thing, it. will cost you £260 + VAT for the complete package of Hybrid cable, drive, power unit, DOS Disc, Manual and power supply cable.



A strategic win

It seems to be the season of winners and personalities! The winner of the 1983 Cambridge Award was Mark Lucas, a commercial analyst from IBM. This award is sponsored by software houses, Cases Computer Simulation and Sinclair User magazine and is intended to encourage intellectually stimulating games programs for the Sinclair computers.

Mark won £1000 for his

original strategic wargame for the Spectrum, 'Battle 1917' which is now marketed by CCS. Second and third prizes for the Spectrum section were won by M Wheeler and N Holgate for their programs, 'War 70' and 'Oligopoly'. The second and third prizes in the ZX81 category were the graphic adventures 'Broodslayer' and 'Barrows Quest'.



Chat up your Spectrum

Orion Data Limited, a Brighton based company, have made a development which they claim could be, "as significant as the advent of home computers themselves". Heady stuff! So what is it?

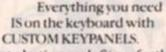
Enough of the suspense, its a low cost Speech Recognition Unit which they reckon is probably the first of its kind in the world. I wonder what William Stuart Systems Ltd will have to say about that, as they have had a similar unit on the market for the last year or so at £49.001

But back to the Orion unit, called the "Micro Command". It transmits commands spoken into a microphone into signals instantly obeyed by the computer. A voice print is taken of each new operator so that it doesn't matter what accent, vocal pitch or pronunciation you use, the unit will recognise it. This also means that you can control it in any language so it has international appeal.

Orion suggests that it is initially best to use the Micro Command to replace manual keyboard or joystick control in computer games, especially the more strategic types.

The price is £49.95 for the complete set of Speech Recognition Unit, instruction leaflet, microphone and cassette which includes a free game. The whole lot is supplied in a 'gift' type box from Orion Data Ltd, 3 Cavendish Street, Brighton, East Sussex.

Put everything you need on the keyboard with a Custom Keypanel Kit.



These precision die-cut plastic panels fit perfectly over your keyboard and provide an instant and individual reference to all of your software.

Each Kit comes in a clear plastic storage wallet and contains: 10 Matt-black Keypanels plus sheets containing over 140 self adhesive Command labels pre-printed with words, symbols and arrows, plus a sheet of blanks for your own designs.

SPECTRUM KEYPANELS are 96 x 224mm and the labels are printed in 'Spectrum' bright red. A MUST for flight-simulation and all multi-key games and applications.

The FIRST add-on for your Spectrum.

ORIC KEYPANELS are 105x275mm and the labels are 'ORIC' blue. Master those CTRL and ESC key combinations.

An INSTANT reference to all ORIC's keyboard functions.

NOW IN 'SUPER MI' PLASTIC!

Post today to Solteach Limited, 25 College Road, Reading, Berkshire, RG6 1QE.

Please send me:

Spectrum Keypanel Kits at £3.95 + 35p p&p each (overseas should add 25% for additional surface mail) ORIC Keypanel Kits at £4.95 + 35p p&p each

(overseas should add 25% for additional surface mail)

l enclose a total remittance of £ cheques/postal orders payable to Softeach Limited.

N-O

2

NAME

ADDRESS.



ZX COMPUTING APRIL/MAY 1984

ZX SIMULATION

Christopher Columbus would have had an easier life with Eric Hutchinson's program.

This program was designed by Eric as a specialist program for yacht sailors to practice their navigation, but it impressed me as being of great educational use and also makes a fascinating simulation.

If you fancy your hand at round the world sailing, try this program first! I'll let Eric tell you about it.

This is a navigation program designed for use by small yachts.

It is menu driven and has the following facilities:

1 Course and distance from a choice of present position, last fix or estimated position.

2 Estimated position from course and speed entered in response to prompts.

3 Fix from horizontal sextant angles.

4 Keeps a constant record of the destination which may be changed at any time.

In use, the program works as follows:

The landmarks or beacons are entered into the array in response to prompts. The program is then saved to tape. On reloading the program the beacons are available for position fixing. First, a course is asked for and the present position and destination entered. A course and distance is then produced. This is used by the program to find the estimated position at any time. When a fix is required the beacons to be used are entered from left to right. The program will then ask for the left hand side horizontal angle and then the right hand side. The program then displays the position by bearing and distance from the centre beacon and as Latitude and Longitude. It will also update the arrays.

To use the program

On any spare evening set up your ZX81 and load the program. Get out the charts of your cruising area and pick out suitable landmarks for taking bearings. Write down the latitude and longitude of each, numbering them from 1 as you go. For convenience, the numbers could also be written alongside the landmarks on the chart. Follow the instruction for entering beacons (as I call all landmarks) and when you have finished, list the beacons and check all have been entered correctly. If all are correct place a new, good quality cassette in the cassette recorder. Plug the connecting wire into the sockets marked Mic, in the cassette recorder and in the ZX81, and follow instructions to save to tape. This cassette now holds the fixing system and all the beacons you have entered.

Before the cruise

Set up the ZX81 and load your new cassette program. During the cruise pick three suitable beacons and enter their numbers from left to right as seen from seaward. Enter your horizontal angles and remember to press NEWLINE after each entry. The screen will show your present position as a bearing and distance from your centre beacon and as a Latitude and Longitude.

If at any time you see a mark you can use, which is not on your list, simply go to (E to enter beacons) and enter lat and long remembering to keep a note of the number, write it alongside the mark, then list the beacons and check that the number is correct. If you have entered extra beacons during a cruise then follow the instructions to save to tape before switching off.

A few comments

One or two points may be of interest:

1 The program was designed for the yachtsman to use rather than the computer hobbyist. To this end, as far as possible, I have tried to ensure that there are no breaks in the program.

2 In order to disable the break key all entries are strings backed by error catching routines.


3 Lines 5 to 40 check that the entry is a number, and reject anything else except a decimal point.

4 The PEEK in line 615 uses an unused variable to direct the course and distance routine to prompt for initial position. It is POKED on first loading the program.

5 In line 841 code T\$ is used as I found that ..., if T\$ = does not work if the T\$ (array) is empty.

6 Lines 1200 to 1210 change the mathematical angle which is measured from the X axis anticlockwise to a true bearing which is measured from the Y axis clockwise.

7 The PEEK in line 3130 checks the number of lines left in the display file and goes to the subroutine which allows the screen to be cleared and the listing continue without displaying an error code.



8 In lines 386 and 526 I found that in some circumstances the result could be > 1 thus giving an error code as no angle has a cosine > 1, hence these corrections.

Naturally, there is a great deal more that could be done but I feel that, in BASIC, the pro-

Shipping lines?

Here follows a breakdown of the structure of the program:

5-40 Subroutine to check input is a number or decimal point. 900-940 Program starts at line 900 which sets up the arrays to hold the navigational information, both as strings for printing and as values for calculation. 600-660 Input \$ then jumps to relevant parts of the program. Input "S" 4000-4040 Simply the save routine from within the program thus making it self running on loading. Input "A" Exchanges variables V and Y and then jumps to 2000-2170 beacon entry routine at line 102. Input "B" 3000-3120 The routine for listing beacons already entered. Input "C 950-967 Gives choice between three possible start positions for course and distance. Entry subroutine for lat and long with error 125-255 checking. Input "D" 800-815 Prints current status of position, course and speed and estimated position if any. Input "F Position fixing routine. This works by finding 300-550 bearing and distance between beacons whose numbers are entered left to right, and, 100-1235 using an almost exact trigonometric version of the geometrical construction used for horizontal sextant angle position fixing, finds the vessel's position. 1236-1294 Updates the current position in the arrays and, if a fix or entered position, clears the estimated position string array by GOSUB 1350. 1350-1360 The routine which clears the estimated position string array. 840-879 Works out estimated position from time elapsed and course and speed. This routine is also used if a course from an estimated position is asked for. The program, working out the estimated position, then asking for the destination and, finally, jumping to the course the distance finding routine at line 694, after entering the estimated position in the appropriate string at line 1236. Input "E 100-110 The beacon entry and consecutive numbering routine.

Variables used

- Keeps count of the last beacon entered.
- V Used to hold the value of Y when altering an existing beacon.
- L () Latitude.
- G () Longitude.
- T () Time. C () Both cours
- () Both course and speed.
- VAR Used to differentiate between fixes and estimated positions for data storage.
- POS Used similarly for GOTO instructions.

gram is reasonably complete.

To develop the idea further, I am currently working on a machine code program which will take data direct from various sources and produce a continuous estimated position taking into account set and rate and leeway as well as poor steering.

ZX SIMULATION

5 INPUT X\$ 10 FOR W=1 TO LEN X\$ 20 IF CODE X\$(W) >37 OR CODE X\$ (W) <27 THEN GOTO 5 30 NEXT W 35 IF X\$="" THEN GOTO 5 40 RETURN 100 CLS 101 PRINT AT 16,0;" IF YOU HAV E FINISHED ENTERING BEACONS ENTE R 100. OTHERWISE " 102 PRINT "ENTER BEACON LATITUD E DEGREES" 103 GOSUB 5 104 IF VAL X\$=100 THEN GOTO 600 105 GOSUB 130 106 LET Y=Y+1 107 LET L(Y)=L 108 LET G(Y)=G 109 IF VYY THEN LET Y=V 110 GOTO 100 125 GOSUB 5 130 LET LD=VAL X\$ 135 IF LD>90 OR LD(0 THEN GOTO 120 140 PRINT AT 20,0; "ENTER MINUTE S 145 GOSUB 5 150 LET LM=VAL X\$ 155 IF LM>=60 OR LM(O THEN GOTO 145 160 PRINT AT 20,0; "N OR S ? . 170 INPUT IS 175 IF I\$<>"N" AND I\$<>"S" THEN GOTO 170 180 PRINT AT 20,0; "ENTER LONGIT UDE DEGREES 185 GOSUB 5 190 LET GD=VAL X\$ 195 IF GD>180 OR GD<O THEN GOTO 185 200 PRINT AT 20,0; "ENTER MINUTE S 203 GOSUB 5 205 LET GM=VAL X\$ 210 IF GM>=60 OR GM<0 THEN GOTO 203 215 PRINT AT 20,0; "W OR E ? 220 INPUT K\$ 225 IF K\$ <> "E" AND K\$ <> "W" THEN **GOTO 220** 230 PRINT AT 20,0; " LAT "; LD; " ";LM;" ";I\$, "LONG ";GD;" ";GM;" "1K\$ 231 PRINT "IS THIS CORRECT ? EN TER Y OR N.

236 IF IS="S" THEN LET L=-L 240 LET G=GD+GM/60 241 IF K#="W" THEN LET G=-G 248 INPUT XS 249 IF X\$ () "Y" AND X\$ () "N" THEN GOTO 248 250 IF XS="N" THEN PRINT AT 20, 0;" 251 IF X\$="N" THEN GOTO 125 255 RETURN 300 PRINT AT 16,0; "ENTER", , "NUM BER OF LEFT HAND BEACON" 305 GOSUB 5 310 LET BL=VAL X\$ 320 PRINT "NUMBER OF CENTRE BEA CON* 325 GOSUB 5 330 LET BC=VAL X\$ 340 PRINT "NUMBER OF RIGHT HAND BEACON" 345 GOSUB 5 350 LET BR=VAL X\$ 355 IF BLYY OR BCYY OR BRYY THE N GOTO 665 360 PRINT "WAIT ONE MOMENT" 365 LET DLL=60*(L(BL)-L(BC)) 370 LET DEL=60*(G(BL)-G(BC))*CO S (L(BC)/180*PI) 380 LET A=SQR (ABS DLL**2+ABS D EL**2) 385 LET DELA=DEL/A 386 IF DELA>1 THEN LET DELA=1 390 LET AP=ACS (DELA) #180/PI 400 IF L(BC) >L(BL) THEN LET AP= 360-AP 500 LET DLR=60*(L(BR)-L(BC)) 510 LET DER=60*(G(BR)-G(BC))*CO S (L(BC)/180*PI) 520 LET B=SQR (ABS DLR**2+ABS D ER**2) 525 LET DERB=DER/B 526 IF DERB>1 THEN LET DERB=1 530 LET BT=ACS (DERB) #180/PI 540 IF L(BC)>L(BR) THEN LET BT= 360-BT 541 LET TIME=1 542 GOSUB 560 550 GOTO 1000 560 PRINT AT 20,0; "ENTER TIME I N 24 HOUR CLOCK 561 PRINT * 565 GOSUB 5 566 IF LEN X\$<4 THEN GOTO 565 570 LET T\$(TIME)=X\$ 575 RETURN 580 PRINT AT 20,0; "ENTER SPEED

IN KNOTS

ZX COMPUTING APRIL/MAY 1984

```
126
```

235 LET L=LD+LM/60

585 GOSUB 5 590 LET C\$(2)=X\$ 591 CLS 595 RETURN 600 CLS 605 PRINT "ENTER",, "P TO FIND E STIMATED POSITION D TO DISPLA Y CURRENT STATUS C TO FIND C OURSE AND DISTANCE", "A TO ALTER A BEACON", "S TO SAVE TO TAPE ". "B TO LIST BEACONS ", "E TO ENTER BEACONS", "F TO GO TO POSITION F IXING MODE" 610 INPUT XS 615 IF X\$="C" AND PEEK 16417=2 THEN GOTO 765 620 IF X\$="S" THEN GOTO 4000 625 IF X#="A" THEN GOTO 2000 630 IF X\$="B" THEN GOTO 3000 635 IF X\$="C" THEN GOTO 950 640 IF X\$="E" THEN GOTO 100 645 IF X\$="D" THEN GOTO 800 650 IF X\$="F" THEN GOTO 300 655 IF X\$="P" THEN GOTO 840 660 GOTO 600 665 CLS 670 PRINT "BEACONS SELECTED ARE NOT LISTED LIST BEACONS" 675 PAUSE 300 680 GOTO 600 690 LET DL=L(51) 691 LET GG=G(51) 692 CLS 693 LET VAR=0 694 LET POS=0 695 PRINT AT 0,0; "IS DESTINATIO N" (AT 3,0; "LAT "; L\$ (4); "LONG "; G\$ (4) | AT 5, 0| "ENTER YES / NO" 696 INPUT X\$ 697 IF X\$="YES" THEN GOTO 713 698 IF X\$ <> "NO" THEN GOTO 695 701 CLS 702 PRINT AT 16,0; " ENTER LATIT UDE OF DESTINATION DEGREES." 703 GOSUB 125 704 LET L\$(4)=STR\$ LD+" "+STR\$ LM+I\$ 705 LET G\$(4)=STR\$ GD+" "+STR\$ GM+K\$ 711 LET L(54)=L 712 LET G(54)=G 713 IF L (54)=0 THEN GOTO 701 714 LET L=L(54) 715 LET G=G(54) 716 PRINT AT 16,0;"I WILL ONLY BE A MOMENT 720 LET DLD=(L-DL) *60

DL)/2)/180*PI) 730 LET DIS=SQR (ABS DLD**2+ABS DED**2) 735 LET CO=ACS (DED/DIS) #180/PI 736 IF DL)L THEN LET CO=360-CO 737 LET CU=CO 741 LET CO=90-CO 742 IF CO(O THEN LET CO=CO+360 743 LET C\$(1)=STR\$ INT (CO+.5) 744 CLS 746 PRINT "YOUR COURSE IS "; INT (CO+.5); * DEGREES.* 750 PRINT "DISTANCE "; INT DIS;" ."; INT ((DIS-INT DIS) #100); " MIL ES" 751 IF VAR=2 THEN PRINT *FROM E STIMATED POSITION TO DESTIN ATION" 752 IF VAR=2 THEN GOTO 761 755 LET Z=999 756 GOSUB 1351 760 GOTO 1300 761 LET VAR=0 762 6010 809 765 CLS 766 PRINT "ENTER LATITUDE OF PR ESENT", "POSITION, DEGREES. . 767 LET VAR=0 768 GOSUB 125 771 LET L(51)=L 772 LET G(51)=G 773 LET DL=L 775 LET GG=G 776 LET L\$(1)=STR\$ LD+" "+STR\$ LM+I\$ 777 LET G\$(1)=STR\$ GD+" "+STR\$ GM+K\$ 780 LET TIME=1 785 GOSUB 560 790 GOTO 692 800 CLS 801 PRINT AT 0,0; "POSITION AT " +T\$(1)+" HOURS " 802 PRINT BO3 PRINT "LATITUDE "+L\$(1) 804 PRINT 805 PRINT *LONGITUDE *+G\$(1) 806 PRINT 807 PRINT "COURSE "+C\$(1)+"SPE ED "+C\$(2)+" KNOTS" 808 PRINT 809 PRINT "ESTIMATED POSITION A T "+T\$(2)+" HOURS" 810 PRINT 811 PRINT *LATITUDE *+L\$(2) 812 PRINT "+G\$(2) 813 PRINT *LONGITUDE

814 PRINT

725 LET DED=60*(G-GG)*COS (((L+

ZX SIMULATION


815 PRINT "TO RETURN TO INDEX E NTER I 816 INPUT X\$ 817 GOTO 600 840 CLS 841 IF CODE T\$(1)=0 OR CODE C\$(1)=0 OR L(51)=0 AND L(53)=0 THEN PRINT "NO START POSITION OR COU RSE 842 IF CODE T\$(1)=0 OR CODE C\$(1)=0 OR L(51)=0 AND L(53)=0 THEN GOTO 605 848 LET TIME=2 849 GOSUB 560 850 LET T2=VAL T\$(2,1 TO 2)+(VA L T\$(2,3 TO 4))/60 855 LET T1=VAL T\$(1,1 TO 2)+(VA L T\$(1,3 TO 4))/60 860 IF T2<T1 THEN LET T2=T2+24 865 LET TM=T2-T1 866 GOSUB 580 870 LET DST=VAL C\$(2) *TM 876 LET DL=L(51)+DST*(SIN (CU/1 80*PI)/60) 877 LET GG=G(51)+(((DST*COS (CU /180*PI)/COS (DL/180*PI)))/60) 878 LET VAR=2 879 GOTO 1236 900 DIM L(60) 901 DIM G(60) 902 DIM T(4) 903 DIM C(4) 904 DIM T\$(4,4) 905 DIM C\$(4,6) 906 DIM L\$(4,16) 907 DIM G\$(4,16) 920 LET V=0 925 LET VAR=0 930 LET Y=0 935 LET POS=0 940 GOTO 600 950 CLS 951 PRINT "DO YOU WANT COURSE A ND DISTANCE" 952 PRINT AT 1,0; "FROM PRESENT POSITION 953 PRINT AT 2,0; "PLEASE ENTER Y OR N 957 INPUT X\$ 958 IF X\$="Y" THEN GOTO 765 959 PRINT AT 1,0; "FROM LAST FIX . ? 960 INPUT XS 961 IF XS="Y" THEN LET POS=1 962 IF X\$="Y" THEN GOTO 690 963 PRINT AT 1,0; "FROM ESTIMATE D POSITION? " 964 INPUT X\$

965 IF X\$="Y" THEN LET POS=2 966 IF X#="Y" THEN GOTO 840 967 GOTO 950 1000 CLS 1001 PRINT "ENTER LHS HORIZONTAL ANGLE DEG. " 1002 GOSUB 5 1003 LET ND=VAL X\$ 1005 IF ND>179 OR ND(O THEN GOTO 1000 1006 PRINT "ENTER MINUTES" 1007 GOSUB 5 1008 LET NM=VAL X\$ 1009 IF NM>=60 OR NM(0 THEN GOTO 1007 1010 PRINT ND;" DEG. ";NM;" MIN" 1011 LET N=ND+NM/60 1012 PRINT "ENTER RHS HORIZONTAL ANGLE DEG. " 1013 GOSUB 5 1014 LET MD=VAL X\$ 1015 IF MD>179 OR MD<O THEN GOTO 1013 1016 PRINT "ENTER MINUTES" 1017 GOSUB 5 1018 LET MM=VAL X\$ 1019 IF MM>=60 OR MM<0 THEN GOTO 1017 1020 PRINT MD; " DEG "; MM; " MIN" 1021 LET M=MD+MM/60 1025 PRINT "I AM WORKING IT OUT. 1030 LET Q=PI/180 1040 LET DP=A/(2*SIN (N*Q)) 1050 LET DG=B/(2*SIN (M*Q)) 1060 LET PN=DP*SIN ((AP+90-N)*Q) 1070 LET PE=DP*COS ((AP+90-N)*Q) 1080 LET GN=DG*SIN ((BT-90+M)*Q) 1090 LET GE=DG*COS ((BT-90+M)*Q) 1100 LET C=SQR (((ABS (GN-PN))** 2)+((ABS (GE-PE))**2)) 1110 LET TH=ACS ((C**2+DP**2-DG* *2)/(2*C*DP))*180/PI 1120 LET BF=AP+270-(N+2*TH) 1125 LET XF=ABS (BT-AP) 1130 IF XF>180 THEN LET XF=360-X F 1135 IF (180-N-M) >XF THEN LET BF =AP+2*TH-90-N 1140 IF BF<0 THEN LET BF=BF+360 1150 LET NORTH=PN+DP*SIN (BF*Q) 1160 LET EAST=PE+DP*COS (BF*Q) 1170 LET D=SQR ((ABS NORTH**2)+(ABS EAST ##2)) 1180 LET BP=ACS (EAST/D) #180/PI 1190 IF SGN NORTH=-1 THEN LET BP =360-BP 1200 LET BP=90-BP 1205 CLS

ZX SIMULATION

1210 IF BP(0 THEN LET BP=360+BP 1214 PRINT AT 14,0; "BCN LHA BCN RHA BCN" 1215 PRINT BL: TAB 7: (INT (N*100))/100, BC; TAB 21; (INT (M*100))/10 O; TAB 30; BR 1220 PRINT "YOUR POSITION IS ",, , "FROM BEACON NUMBER "; BC, , , "BEA RING "; INT (BP+0.5); " DISTANCE " ; INT D; ". "; INT ((D-INT D) *100);" MILES" 1221 LET I\$=" N " 1222 LET K\$=" E " 1223 LET VAR=1 1225 IF SGN (L(BC)+NORTH/60)=-1 THEN LET IS=" S " 1226 IF SGN (G(BC)+EAST/60)=-1 T HEN LET KS=" W " 1230 LET DL=L(BC)+NORTH/60 1235 LET GG=(G(BC)+((EAST/COS (L (BC)/180*PI))/60)) 1236 LET L (VAR+50)=DL 1237 LET G(VAR+50)=GG 1240 LET DF=(DL-INT DL) *60 1265 LET GL=ABS GG 1270 LET GF=(GL-INT GL) #60 1285 LET L\$ (VAR) = STR\$ INT DL+" D EG "+STR\$ INT ((DF*100)/100)+I\$ 1290 LET G\$(VAR)=STR\$ INT GL+" D EG "+STR\$ INT ((GF*100)/100)+K\$ 1292 POKE 16417,0 1293 IF VAR=1 THEN GOSUB 1350 1294 IF VAR=2 AND POS=2 THEN GOT 0 694 1295 GOTO 801 1300 PRINT AT 20,0; "ENTER C TO C ONTINUE 1305 PRINT AT 21,0;" 1310 INPUT X\$ 1320 IF X\$<>"C" THEN GOTO 1310 1325 IF XS="C" AND Z(Y THEN GOTO 3140 1330 GDTO 800 1350 LET C\$(1)="" 1351 LET C\$(2)="" 1353 LET T\$(2)="" 1354 LET L\$(2)="" 1355 LET G\$(2) ="" 1360 RETURN 2000 CLS 2010 IF YK1 THEN GOTO 3000 2100 PRINT "ENTER NUMBER OF BEAC ON YOU WISH TO CHANGE" 2110 GOSUB 5 2120 LET V=VAL X\$ 2130 IF VYY THEN PRINT "NO SUCH BEACON TRY AGAIN" 2140 IF VYY THEN GOTO 2110

2150 LET V=Y 2160 LET Y=VAL X\$-1 2170 GOTO 102 3000 CLS 3005 IF Y=0 THEN PRINT "THERE AR ENT NO BEACONS" 3020 IF Y=0 THEN GOTO 605 3025 PRINT AT 0,0; "BEACON LATITU DE LONGITUDE* 3030 FOR Z=1 TO Y 3040 LET V\$="N 3050 LET H\$="E " 3060 IF SGN L(Z) =-1 THEN LET VS= "S " 3070 IF SGN G(Z) =-1 THEN LET H#= -w -3080 LET L=ABS L(Z) 3090 LET G=ABS G(Z) 3120 PRINT Z; * "; INT L; " DE G "; INT ((L-INT L) *60+.5); V\$; INT G; " DEG "; INT ((G-INT G) *60+.5) ; H\$ 3130 IF PEEK 16442(5 THEN GOSUB 3150 3140 NEXT Z 3145 GOTO 1300 3150 PRINT "ENTER C TO CONTINUE" 3155 INPUT X\$ 3156 CLS 3160 PRINT AT 0,0; "BEACON LATITU DE LONGITUDE" 3165 RETURN 4000 CLS 4005 PRINT *SET TAPE RECORDER TO RECORD AND PRESS NEWLINE" 4010 INPUT S\$ 4015 SAVE "NAV FIX" 4020 POKE 16417,2 4025 CLS 4030 IF PEEK 16404+256*PEEK 1640 5-16509>11000 THEN GOTO 600 4035 CLEAR 4040 GOTO 900 9999 PRINT PEEK 16404+256*PEEK 1 6405-16509



ZX COMPUTING APRIL/MAY 1984

ZX81

BUSINESS

Mailing List	 £4.95
Inventory Control	 £4.95
Financial Analyzer	 £4.95
Stock Analyzer	 £4.95
Critical Path Analyzer	£5.95
Bookkeeping	 £5.95

ARCADE GAMES

Packman	£4.95
Donkey Kong	£4.95
Snakebite	
Invaders	
Chess	
Star Voyage	

UTILITY

Assembler	£5.95
Disassembler	£5.95
Compiler	£5.95
ZX Forth (High Level Language)	£12.95
Programmers Aid	£5.95
Loader (Hardware)	£14.95

AND MANY MORE EXCITING PROGRAMS. Write for free catalog. Dealer enquiries welcome. Orders payable by check or inter-national money order in U.S. or British Pound. Surface shipping included. Add £1 for air delivery. 3 months warranty against defected merchandise. Allow 28 days delivery.

DISCOUNT SOFTWARE INC. RCU PO Box 2530, New York, NY 10185 Tel: (212) 486 0980

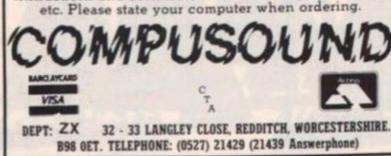


TELESOUND is ready built and tested so that you can get the full sound of your Spectrum through any unmodified television set, black and white or colour. The unit is easy to fit in minutes without any previous experience as full fitting instructions are provided.

TELESOUND has been designed using the very latest ultra miniature components so it's size is an incredible 2 x 1.3 x 1 cm. and fits neatly inside the Spectrum. Three easy push-on connections are made to the Spectrum. The connections are clearly shown in a diagram that comes with full fitting instructions.

TELESOUND FEATURES

- SOUND AND VISION TOGETHER FOR ADDED REALISM. BEEP VOLUME CONTROLLABLE FROM A WHEPPER TO A BOAR. RETROADD CLICK CLEARLY MEAND TO ASSIST PROCRAM EXTRY. PROCRAMS CAN BE HEARD WHEN BEING LOADED + NO SOLDERING OR CASE CUTTING REQUIRED. ADDITIONAL AMPLIFIER NOT NECESSARY SEPARATE POWER SUPPLY NOT REQUIRED. USES NO MEMORY SO WORKS WITH ALL PROGRAMS COMPATIBLE WITH ALL OTHER ADD-ONS ENCLUDING MECHADARYE
- INCLUDING MICRODRIVE TELESOUND comes complete with easy to follow fitting instructions and costs £9.95 inclusive of post, packing





University Software LIBRARY OF ADVANCED MATH/STAT/ECON FOR SINCLAIR ZX81 AND SPECTRUM

TAPE 1 : MATRIX OPERATIONS (*), (+)

SIDEA : Inversion, multiplication, addition, subtraction, scalar multiplication and determinants of matrices and vectors within one single program. Any output can in turn be used as the input of the next operation without re-typing. Capacities : 16K ZX81: 25x25, 16K Spectrum: 15x15, 48K Spectrum: 48x48. Side B : Determinants of square matrices.

TAPE 2 : POLYNOMIALS (+)

28.95

SIDE A : Includes quadratic equations (as degree 2 polynomials) and Newton-Raphson and half-interval search methods for higher degree polynomials. Computes the real roots with 8 digits of precision. SIDE B : Plot of polynomials in any interval, values of real roots, extremum points.

TAPE 3: INTEGRATION (+)

28.95 SIDE A: Simultaneous integration of two functions by Simpson's and trapezoidal rules. Also computes the area enclosed between the two functions. SIDE B: Plot of two functions in any interval. Integrated area shaded.

TAPE 4: SUPER-REGRESSION (*)

SIDE A: A highly developed multivariate regression program with log/In option on each variable, allowing for exponential and geometric regressions. Displays estimated coefficients, standard errors, t-statistics, R², corrected R², F-statistic, degrees of freedom, Durbin-Watson statistic, variance-covariance matrix, matrix of correlation coefficients, INTERPOLATION and PLOT of residuals. Capacity examples (var.xobs.): 16K ZX81: 2x400, 5x200, 10x100, 16K Spectrum: 2x75, 5x30, 48K Spectrum : 2x1650, 5x900, 10x500, SIDE B : Plot of bivariate

regressions, slope, intercept, R², standard deviation. TAPE 5 : PROFESSIONAL LINEAR PROGRAMMING (*) £14.95 SIDE A : A user friendly optimisation program capable of handling all sorts of £14.95 linear programming problems (any combination of <=> constraints and Xi>0, $X_i < 0$, $-\alpha < X_i < \alpha$ sign constraints). Displays the cannonical equivalent of the primal, values of slack variables, dual problem and its solution. Capacity examples (var.xcons.): 16K ZX81: 10X21, 15X18, 20X13, 16K Spectrum: 8X8, 48K Spectrum : 10x45, 25x35, 50x25, SIDE B : Solutions of simultaneous equations.

£14.95

29.95

29.95

£9.95

TAPE 6: STATISTICS (*), (+) £14.95 SIDE A: STATISTICAL TESTS AND DISTRIBUTIONS. Chi-square, Students t-, F-Mann-Whitney U, Wilcoxon's Signed Rank tests and Chi-square, Students t-, F-, Binomial, Poisson and Normal distributions. Data on many samples can be entered at once, sorted and basic statistics displayed. Capacity examples (samp.xobs.): 16K ZX81 : 1x230, 2x110, 5x45, 16K Spectrum : not available, 48K Spectrum : 2x1300, 10x250, 20x125. SIDE B : DESCRIPTIVE STATISTICS. Analysis of ungrouped or grouped data.

Ungrouped data sorted and grouped. Output includes mean, mean deviation, standard error, skewness, kurtosis, moments, Pearson's coefficient, etc. A comprehensive histogram with up to 30 class intervals, class frequencies, midpoint values. Capacities : ZX81 : 450, 16K Spectrum : 200, 48K Spectrum : 2000

TAPE 7: BIBLIOFILE

An academic indexing program to keep record of books and articles. Loading and saving of files, printing and listing of up to 150 records in a file, searching for an entry and sorting records into alphabetical order. It is possible to modify, delete and add a record.

EDUCATIONAL SERIES

INTRODUCTION TO ECONOMICS SET (48K Spectrum only) : Basic concepts are introduced by extensive use of graphics, examples and excercises

MICROECONOMICS I (+) £9.95 SIDE A: Demand and supply analysis, demand theory, cost-benefit analysis. SIDE B : Budget line analysis, indifference curves, decision making in a market economy

MICROECONOMICS II (+)

SIDE A : Cobb-Douglas production function, linear programming and excercise on linear programming. SIDE B : Theory of the firm, elasticity of demand, CES production function.

MACROECONOMICS (+)

IS/LM curves, national income determination, aggregate demand and supply analysis, multipliers

ECONOMIC GEOGRAPHY (+)

SIDE A: Von Thunen's model of agricultural land use. Locational rent and principle of diminishing returns. SIDE B: Models of agricultural and urban land use

(*) Programs with INPUT, CHANGE, LPRINT and SAVE-DATA facilities. Spectrum versions of tapes 4 and 6 also embody MERGE/READ DATA facilities. A common data file can be used with these programs

(+) Recommended for "A" Level, first year university and poly students.

PLEASE SEND A5 SIZE S.A.E. FOR INFORMATION ON MICRODRIVE-BASED PACKAGES.

Tapes 1-6 : £60. Introduction to economics set : £35.

All inclusive prices for the U.K. For overseas orders add 50p per cassette. Dealers enquiries welcome

Cheques payable to: UNIVERSITY SOFTWARE, 29 St. Peter's Street, London N1 8JP. Telephone : 01-359 0978

THE SOFTWARE BANK

NOW IS YOUR CHANCE TO TRY OUT PROGRAMS BEFORE YOU BUY

Join us and get immediate access to a wealth of software by exchanging tapes 'on a temporary or permanent basis' with our members.

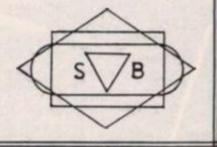
FAST RELIABLE SERVICE ALL TAPES CHECKED BEFORE DESPATCH

COMPUTERS REPRESENTED: ZX81 SPECTRUM BBC VIC20 DRAGON 32

(ENQUIRIES WELCOME FOR OTHER COMPUTERS)

Only 50p per tape exchange plus p&p. Send £5 Annual Membership Fee on full money-back approval and we will supply you with our information sheet and order form.

Office: The Software Bank 35 Alexandra Road Stoneygate Leicester **LE2 2BB**



LOW COST **BUSINESS SOFTWARE**

ZX81 16K

ACCOUNTS PREPARATION

Produces printouts of all prime entries, nominal ledger, profit and loss account and balance sheet. Has 31 nominal ledger accounts Sole Trader -

- £17.50 Limited Company - £17.50 (Combined Price - £25.00)

SALES AND PURCHASE LEDGERS

Produces day book, sales/purchases and VAT analyses, debtors/creditors listings and statements. 50 accounts and 200 monthly transactions.

- £20.00 Purchases - £20.00 (Combined Price - £25.00) Sales -

SPECTRUM 48K

ACCOUNTS PREPARATION Produces printouts of all prime entries, nominal ledger, trial balance, profit and loss account and balance sheet with supporting schedules. Has 73 nominal ledger accounts and automatically calculates VAT. Sole Trader/Partnership (up to 4) - £25.00 Limited Company - £25.00 (Combined Price - £35.00)

SALES AND PURCHASE LEDGERS


Produces day book, sales/purchases and VAT analyses, debtors/creditors listings and statements, 250 accounts and 1000 monthly transactions. Automatically calculates VAT. £25.00

All programs have been professionally developed and are being used by practising accountants and small businesses. Supplied on cassette with operating instructions.

Full details from

HESTACREST LIMITED

P.O. Box 19, Leighton Buzzard, Beds LU7 0DG Tel: 052 523 7785



You are a 'novice-hero' whose task is to raid the Warlock's mansion and find all his gold, using the keys which you find to unlock any doors and fighting off his pet monsters with your sword and shield. Each key may be used once only, but not all the doors are locked.

The questionable ethics of a young hero turning thief are satisfied by the fact that the Warlock's treasure has been extorted from the oppressed peasants in his locality. Should you be successful, you will, no doubt, restore the gold to its rightful owners. The hero-rating which you acquire directly reflects the amount of gold you have found, and no one, except the Warlock, can take this from you. (Indeed, it is possible that, in some future program, you will return as a wiser, stronger hero to deal with the Warlock permanently!)

To find the treasure and the keys you must open doors, explore hallways and defeat monsters whenever the opportunity arises. However, you may not find anything and be given an opportunity to rest and build up your strength. This strength is limited and it is reduced by fighting, so the opportunity to rest is useful. The Warlock is away at the start of the game, but he may return and catch you. If he does he will either fight you, proving difficult to chase away, or he will use his magic to turn you into a small creature, robbing you of your hero status (herorating).

When you have collected all the treasure you will be con-

gratulated and told to find your way out "... if you can!" The way out is through a door on level 0 so you are also told which level you are on. You then have to make your way to level 0, open the door (which may be locked) and leave, triumphantly.

Whenever you are confronted by a monster or the Warlock himself in a fighting mood, you will be given the op-tion to "hit it (him)" or to "run away". You cannot kill the monsters lyou are only a young hero) but you can chase them away. However, some are difficult to defeat and each blow you deliver uses up some of your strength. If you use up all your strength, then you have lost! Nevertheless, if you choose to run away you will be called a COWARD and lose some of your HQ (hero-quotient), and you MAY lose some treasure...or, you MAY be trapped by the monster. Your HQ is a factor in calculating your 'Herorating'... so your honour is at stake! If your attempt to hit the monster, or Warlock, fails to chase it away or your attempt to run away has been unsuccessful, you will be given the option to 'hit it' or 'run away' again.

As you move around the mansion you will find one of three locations: 'Door', 'Hallway' and 'Stairway'.

Oh! By the way, only the computer knows what the total amount of treasure to be found is and it won't tell you until you have reached that amount (it will be between 1500 and 2500 coins). Good luck!

Door :(may be locked) :you have two options : 'Open' or 'Leave'.

If you open the door, you may find a reward...or a monster...or nothing, and have to leave. If the door is locked and you have no key, then you have to leave...each time you leave a location, whether by choice or not, you risk meeting a monster, which may result in loss of treasure.

Hallway : three options : 'Move', 'Explore', or 'Status'.

Move: moving backwards or sideways may result in a bump on the head from a low beam, causing some loss of strength; moving forwards is safe because you would see the low beam in front of you!

Explore: you may find treasure, a key, a rest, a monster or another location or nothing and have to leave..., with the same risk as above. Status: Lists your possessions, what level you are

on and returns you to the options 'Move, Explore or Status' when you are ready. Stairway :three options : 'Up', 'Down' or 'Leave'.

Stairway three options : 'Up', 'Down' or 'Leave'. You will not know if the stairway goes up or down until you try. If you make the wrong choice you will have to leave.

Danger, magic, monsters and gold await you in Hugh Walker's super Spectrum game.

In the Aug/Sept issue of ZX Computing we printed a program called House of Horror for the ZX81 by Chris Cox. Hugh Walker has modified it for the Spectrum and added many new items which turn it into a totally different program!

One of the problems with adventure games is that you can often complete the game from the knowledge gained by entering it. Hugh has adopted two methods to prevent this from spoiling your pleasure. Firstly he has not REMmed the listing and has laid it out in an illogical way, and secondly he has used random elements to provide surprises without losing too much player skill.

Goi gra for Hui for ma inte



Variables

1. The following are DIMensioned arrays, READ from DATA. m\$(9,9) : The name of each monster (and Warlock).

- a\$(3,9) : The three locations found (door, hallway, stairway).
- k\$(3,6) : The three small creatures into which the Warlock may turn you.
- m(9) : The resistance of each monster to your blows. n(9) : The endurance of each monster to withstand successful blows.
- : The value by which your Hero-quotient is ing(9)

creased when you beat each monster and the length of each monster's name (for tabulation in lines 3090 and 3110).

- z(11) : The length of the BEEPs in line 4000.
- y(11) : The pitch of the BEEPs in line 4000.

2 The following are 'single' variables.

- hi : High Score, carried forward to successive games ('hi' = 'hr')
- *hr : Hero-rating, ie overall score in each game.
- hq : Hero-quotient, increased by defeating monsters (by a randomly-adjusted value of 'g').
- : The number of monsters beaten. ded
- : The force of your blow when you hit a monster ht (randomly selected).
- : The value by which a successful blow reduces blo the monster's endurance.
- : Random value (1 to 9) to select monster from mn m\$ (array), and associated values of 'm', 'n', and
- 'g'. : Your strength, initially 500: reduced by fighting str or bumping your head: increased by resting.
- : The value by which 'str' is reduced when you wl
- bump your head (randomly selected). : The maximum amount of treasure to find (bettres ween 1500 and 2500; randomly selected).
- : A logic variable to change course of program tr when 'tres' has been reached. It prevents more treasure being found and allows you to leave from line 1630 if you are on level 0.
- : The amount of treasure you possess. csh
- : The amount of treasure found each time. cn
- The number of keys in your possession. Random value (1 to 3) to select a\$ and direct ky
- WV GO SUB in line 140.
- fl
- : The level (floor) which you are on. : Used in lines 400 to 460; 'bp' = +1 'Up' and bp bp = -1 for 'Down': it alters 'fl' and the pitch of the BEEP routine (line 460).

(*Your hero-rating is calculate by adding 'csh' + ('ky' *5) + 'hq' and is uprated each time you change your location). In the course of the program 'f', 'i' and 'h' are used as FOR-NEXT variables for various purposes.

Please note: 1 Unlablled Random-values are used to direct some of the 'GO TOs'. 2 INKEY\$ is used for your responses to the various options offered you. This allows single-key entries to speed up operation of the game. However, PAUSEs and BEEPs have to be used to slow down the display.

Program description

Line 20	: Initialise High Score for successive
Lines 50 to 60	games. : Initialise each game (routine com- pleted by calling subroutine 5000 to 5500)
Lines 100 to 150	: 'Core-routine' to which all other routines return. Selects and PRINTs locations and directs GO SUB for each.
Location: (lines 200 Lines 200 to 220	to 460) : 'Hallway' PRINTs and acts on op- tions, using 'GO TO' : 500, 600, or 700.
Lines 300 to 330	: 'Door' PRINTS and acts on options using 'GOTO': 800 or 8200.
Lines 400 to 460	: 'Stairway' PRINTs and acts on op- tions, routine complete.
	y' routine (lines 500 to 780)

Lines 500 to 520 : Move selected by INKEYs "1" in line 220; PRINT's etc options (complete).

SPEC	TRUM	GAN	ΛE

Line 600 : 'Explore' selected by INKEYs "2" in	Lines 2500 to 2570 : 'All treasure found' routine; from line
line 220; uses 'GO TO' line 1650.	1140.
Lines 700 to 780 : 'Status' selected by INKEYs "3" in	PRINTs, sets logic variable tr to 1,
line 220, PRINTs possession, score,	returns to 'core-routine' (L 100).
what level you are on and returns to	
line 200 when you are ready.	Fight Routine (lines 3000 to 3130), from line 1080."
	Lines 3000 to 3040 : Calculates the force of your blow,
Response to 'Door' routine	decrements strength, checks to see if
Line 800 : 'Open' selected by INKEYs ''1'' in	
	you injured the monster, if you did,
line 320.	then 'GO TO' line 3050,
Random chance of: (GO TO 1500 door	if you did not, then goes to line 1050
locked) or (GO TO 1600 door open).	for another try.
	Lines 3050 to 3130 : Calculates how badly you hurt the
Responses to 'Explore' and 'Door opens' (lines 1000 to	monster, decrements monster's
1460)	endurance; if monster is still fit to
	right, then returns to line 1050,
Lines 1000 to 1800 : 'Meet Monster' routine; Selects	if monster is not fit to continue then
(from 1650) monster, PRINTS and acts on options	PRINTs, increments 'hero-quotient',
(or 8200) to fight (GO TO line 3000) or run	uses 'GO TO': 1100 or 1200 for
away (GO TO line 8500) or random	
chance of monster stealing gold in-	reward.
stead of fighting and if Warlock is	
met, random chance of Warlock using	Line 3500 : 'Title' subroutine: PRINTs title, used
magic (GO TO line 1700).	by various parts of program to which
Lines 1100 to 1150 : 'Find gold' routine, from line 1650	it returns.
(also from line 3130).	Lines 4000 to 4500 : BEEP routines (subroutines). Returns
If maximum amount has not been	to 'core-routine' if 'GO TO 4000' etc
found, calculates amount of each find	is used.
(amount reduces in proportion to total	Lines 5000 to 5190 : 'Initialise routine' subroutine called
already found), PRINTs amount found	by line 60.
	DIMs arrays, READs arrays from
and increments gold score, then	DATA (lines 7500 to 7800), PRINTs
checks gold score against maximum.	instructions and intialises variables,
Lines 1200 to 1220 : 'Find key' routine from line 1650	uses line 5500 to continue.
(also from line 3130).	Line 5500 : 'CONTINUE' routine; from various
Random chance of finding a key, or	
another location. If a key is found,	parts of program, returns to 'Core-
PRINTs and increments one key to key	routine' (1200)
score.	Lines 6000 to 6050 : 'Monster steals gold' routine; from
Line 1300 : 'Find nothing' routine; uses lines	line 1040.
(from 1650) 8000 to 8210 to complete routine.	PRINTs, decrements gold-score,
Lines 1400 to 1460 : 'Find rest' routine; random chance of	PRINTs new gold-score, checks if new
(from 1650) finding rest or another location. If rest,	gold score is below maximum and
then PRINTs, BEEPs and increments	resets tr if necessary.
strength score.	Line 6500 : "No!" routine from lines 1510,
suengui score.	1540; uses GO TO 8000 to continue.
Continuation of 'Door' routine: (lineds 1500 to 1650) from	Line 2000 All and set that have 200
	430, 1300, 1460 and 6500 - car-
line 800	ries on to L 8200.
Lines 1500 to 1550 : 'Door locked' routine; checks if you	Lines 8200 to 8210 : Random chance of meeting another
have a key (if not then GO TO 6500).	monster. From lines 330, 420
If you have a key, then asks if you	and 8000.
want to use it? (if "No" GO TO	Lines 8500 to 8530 : 'Run away' routine; from lines 1070.
6500). If "Yes" then decrements one	
from key-score and carries on to line	PRINTs "Coward" and decrements
1600.	'hero-quotient' then random chance
Lines 1600 to 1650 : 'Door opens' routine; (from line	of:
1550 or line 800).	Line 8520 : (a) Dropping gold uses GO TO 6010
PRINTs, uses 4100 for BEEPs, checks	to decrement gold-score and return
if you have finished and randomly	to 'core-routine'.
selects 'GO TO' : lines 1000, or 1100	Line 8540 : (b) being trapped; returns to line
or 1200 or 1300 or 1400.	1050 for another try.
011200011500011400.	Lines 9000 to 9050 : 'SAVE' routine; accessed by
END routines : (Lines 1700 to 2050)	'BREAK', 'GO TO 9000'.
Lines 1700 to 1770 : 'Bitter End' routine; (Warlock 'uses	
magic') from line 1030.	
PRINTs, selecting k\$ from array, uses	Further
line 1900 to 1950 to complete.	
Lines 1800 to 1880 : 'Successful End' routine; from line	developments
1630.	acterophilente
PRINTs scores and uses 1900 to	
1950 to complete.	1. A lateral dimension could be added to this program so that
Lines 1900 to 1950 : 'Hi score' and 'Play again' routines;	the 'Move' routine translates sideways, forwards or
from lines 1770, 1880 or 2050.	backwards; within a 2-dimensional array from a fixed entry
Increments High Score and asks if you	point to a fixed exit point, maintaining the vertical dimension
want to try again. If "Yes" then goes	('fl') requirements to qualify for successful exit at line 1630.
to line 50; if "No" then STOPs.	This exit point could be randomly generated in each game
Lines 2000 to 2050 : 'Out of Strength' routine; from line	and added to the exit requirements at line 1630.
3010.	 A random value could be generated (say between 0 and 10)
PRINTs and uses lines 1850 to 1950	as the vertical dimension which 'fl' would have to equal to
	qualify for successful exit at line 1630.
to complete.	quality for adougaatal ovir at line 1030.



50 PAPER O: INK 9: BORDER O: C LS 60 GD SUB 5000 100 LET wy= INT (RND #3)+1 110 CLS : PRINT " You find a "; as(wy) 120 LET hr=csh+ky#5+hq 140 GD SUB 100+100#wy 150 GO TO 100 200 PRINT '"(1) Move; (2) Explor e:(3) Status " 210 PAUSE O: IF INKEYS ("1" OR INKEYS >"3" THEN GO TO 210 220 GO TO 400+100* VAL INKEY\$ 300 PRINT '"(1) Open; (2) Leave 310 PAUSE O: IF INFEYS ("1" OR INKEY\$ >"2" THEN GO TO 310 320 IF INKEYS ="1" THEN GO TO 800 330 GO TO 8200 400 PRINT '"(1) Up; (2) Down; (3) Leave" 410 PAUSE O: IF INKEYS ("1" OR INKEY\$ >"3" THEN GO TO 410 420 IF INKEY\$ ="3" THEN GO TO 8200 430 IF INT (RND #3) THEN PRI NT '" No way "; ("up!" AND INKEY \$ ="1"); ("down!" AND INKEY\$ ="2 ");; GO TO 8000 440 LET bp=(INKEY\$ ="1")-(INK EY\$ ="2") 450 LET fl=fl+bp: PRINT '" O.K. You are now on level ";fl 460 FOR f=2 TO 30 STEP 2: BORDE R INT (4/4): BEEP .05, f*bp: NEX T f: BORDER O: RETURN 500 PRINT '"1:Forward 2:Back 3: Left 4:Right" 510 PAUSE 0: IF INKEYS >"1" AN D INT (RND #2) THEN PRINT " You run into a low beam"''" and hurt your head";: GO SUB 4500: L ET w1= INT (RND *5)+1: LET str= str-w1#10: PRINT ".... Ouch!" 520 PAUSE 50: RETURN 600 GO TO 1650 700 CLS : PRINT TAB 12: "STATUS

720 PRINT ' TAB 7; "A sword and shield" 730 PRINT ' TAB 7; "Strength ";str 740 PRINT ' TAB 7; "Gold coins ";csh 750 PRINT ' TAB 7; "Keys "; ky 760 PRINT ' TAB 7; "Monsters Bea ten..";ded 770 PRINT ' TAB 7; "Hero rating.";hr 780 PRINT '' TAB 7; You are on level ";fl : GO SUB 550C: GO TO 200 800 GO TO 1500+100* INT (RND * 2) 1000 LET mn= INT (RND #9)+1 1010 CLS : PRINT '" SUDDENLY!"'' " You meet the ";m\$(mn) 1020 FOR 1=2 TO 21: BEEP .04,10: BORDER INT (RND #7): BEEP .05 .-10: NEXT F: BORDER O 1030 IF NOT INT (PND #5' AND mn=9 THEN GO TO 1700 1040 IF NOT INT (RND #10) THE N GO TO 6000 1050 INPUT "": PRINT '" What do you do?"''"(1) Hit ";("it" AND m n(9); ("him" AND mn=9);"! (2) Ru r away!" 1060 PAUSE O: IF INKEYS ("1" OR INKEY\$ >"2" THEN GO TO 1060 1070 IF INKEYS ="2" THEN GO TO 8500 1080 IF INKEY\$ ="1" THEN GC TO 3000 1100 IF tr THEN PAUSE 50: RETUR N 1110 LET cn= INT (RND *(500/(I NT (csh/500)+1)))+50 1120 PRINT ' INK 6; " You find "; cn;" gold coins." 1130 LET csh=csh+cn 1140 IF csh >= tres THEN GO TO 2500 1150 GC TO 4100 1200 IF INT (RND #2) THEN PAU SE 50: RETURN 1210 PRINT '" You find a key." 1220 LET ky=ky+1: GO TO 4100 1300 PRINT '" Nothing there";: G 0 TO 8000 1400 IF INT (RND #2) THEN RET URN 1410 PRINT '" You find some some "''" food and wine. "''" Have a r est."

710 PRINT '"You have:"

ZX COMPUTING APRIL/MAY 1984

+5: IF str>500 THEN LET str=500 1430 PRINT '" ZZZZZ ZZZZZ ZZZZZ ZZZZZ ZZZZZ" 1440 FOR f=1 TO 5: BEEP 1.5,-48: BEEF 0.2, -47: PAUSE 25: NEXT f 1450 PRINT ''" Oh dear! Time to 90. "; 1460 GO TO 8000 1500 PRINT '" Door locked!";: GO SUB 4500: PRINT ".... Have you a key?" 1510 PAUSE 50: IF ky(1 THEN GO TO 6500 1520 PRINT '" Yes.";: PAUSE 20: PRINT "do you want to use it?(Y/ N) " 1530 PAUSE 0: IF INKEY\$ () "y" AND INKEYS () "Y" AND INKEYS (> "n" AND INKEY\$ <> "N" THE N GO TO 1530 INKEY\$ ="n" OR 1540 IF INKEY\$ ="N" THEN GO TO 6500 1550 PRINT '" Yes..... Unlock do or.";: LET ky=ky-1: PAUSE 20: PR INT "...click" 1600 PRINT '" The door opens."; 1610 GO SUB 4100 1620 PRINT ".....look!" 1630 IF NOT fl AND tr THEN GC TO 1800 1640 PAUSE 50 1650 GO TO 1000+100* INT (RND * 5) 1700 CLS : GO SUB 3500 1710 PRINT ' TAB 9; "THE BITTER E ND"' TAB 9; "*************** 1720 PRINT ''" You met your E nd at the " 1730 PRINT '" hands of the WA RLOCK. "''" He turned you into a ";k\$(INT (RND *3)+1) 1740 PRINT '" Your Hero-ratin g WAS ";hr 1750 PRINT ' INK 6;" You foun d ";csh;" gold coins." 1760 GO SUB 4000: PRINT AT 19,1 O: "NOW HOP IT !": PAUSE 20: PRINT "; AT 18,14; "HOP" AT 19,14;" : PAUSE 10: PRINT AT 18,14;" "; AT 19,14; "HOP" 1770 GO TO 1900 1800 GO SUB 3500 1810 PRINT ' TAB 8; "Congratulati ons!" 1820 PRINT '" You've cheated t he Warlock" 1830 PRINT ' TAB 8; "and his pets ... 1840 FOR i=1 TO 3: GO SUB 4100:

NEXT i 1850 PRINT ' INK 6;" You found ";csh;" gold coins." 1860 PRINT '" You have ";ky;" key";("s" AND ky (> 1);" left." 1870 PRINT '" You defeated ";d ed;" Monsters." 1880 PRINT '" Your hero-rating ";("i" AND str)0);("wa" AND str (= 0);"s ";hr 1900 IF hr?hi THEN LET hi=hr 1910 PRINT AT 21,7; "Highest Sco re:";hi 1920 INPUT "": PRINT #0; TAB 7;" Another go ? (Y/N) ": PAUSE O 1930 IF INKEY\$ ="Y" OR INKEY\$ ="y" THEN CLS : GO TO 50 1940 IF INKEYS =""" OR INKEYS ="N" THEN STOP 1950 GO TO 1920 2000 GO SUB 3500 2010 PRINT '" You've run out o f strength." 2020 PRINT '" The Warlock has won again!" 2030 GO SUB 4000 2040 PRINT ' TAB S; "Before you d ied" 2050 GO TO 1850 2500 GD SUB 4100: CLS : PRINT A T 1,10; "WELL DONE!" 2510 PRINT '' TAB 3; "You have fo und all of " 2520 PRINT ' TAB 3; "the Warlock' s treasure!" 2525 PRINT ' TAB 3; "Now get out" :: PAUSE 20: PRINT "... if you can 1 2530 PRINT '' TAB 3; "You are on level ";fl 2540 PRINT ' TAB 3; "The way but is through " 2550 PRINT ' TAB 3;"a door on le ve! 0" 2560 PAUSE 30: PRINT ''' TAB 10; "Good luck!" 2570 LET tr=1: GC TO 5500 3000 LET ht= INT (RND #10)+1 3010 LET str=str-ht#(INT (RND #2)+1): IF str(1 THEN GO TO 200 0 3020 IF ht)m(mn) THEN GO TO 305 C 3030 PPINT '" You didn't hurt th e ";m\$(mn) '3040 GO SUB 4500: GO TO 1050 3050 LET blo=ht-m(mn) 3060 PRINT '(" You hurt the " AN D blo)= 3); (" You frightened th

ZX COMPUTING APRIL/MAY 1984


e " AND blo (= 2);m\$(mn): GO SUP 4100 3070 LET n(mn)=n(mn)-blo 3080 IF n(mn)(1 THEN GO TO 3110 3090 IF n(mn)(3 THEN PRINT '" T he ";m\$(mn)(TO g(mn));" looks v ery ill." 3100 GO TO 1050 3110 PAUSE 50: PRINT '" The "im\$ (mn) (TO g(mn)); " runs away": GO SUB 4100: PRINT '" BUT your str ength is now ";str 3120 LET hg=hg+g(mn) *(INT (RND #3)+1): LET ded=ded+1 3130 GO TO 1100+100* INT (RND * 2) 3500 CLS : PRINT AT 1,12; "WARLC CK"' TAP 12; "******* : RETURN 4000 FOR f=1 TO 11: BEEP z(f),y(f): NEXT f: RETURN 4100 FOR f=10 TO 20: FOR h=0 TO 3: BORDER h: BEEP .016, f#2-h: NE XT h: NEXT f: BORDER O: RETURN 4500 FOR f=5 TO 6: BEEP .5, -6%f: NEXT f: PAUSE 50: RETURN 5000 GO SUB 3500 5010 PRINT AT 15,6; "Instruction s follow" 5020 GO SUB 5500: GO SUB 3500 5030 DIM m\$(9,9): DIM a\$(3,9) 5040 DIM m(9): DIM n(9): DIM g(9 5050 DIM k\$(3,6): DIM z(11): DIM ×(11) 5060 RESTORE : FOR f=1 TO 9: REA D m\$(f): READ m(f): READ n(f): R EAD g(f): NEXT f 5070 FOR f=1 TO 3: READ a\$(f): N EXT 4 5080 FOR f=1 TO 11: READ z(f): R EAD y(f): NEXT f 5090 FOR f=1 TO 3: READ k\$(f): N FXT f 5100 PRINT '" You are a novice h ero raiding"'' TAB 5; "the Warloc k's Mansion." 5110 PRINT '" You hope to find h is "; FLASH 1; PAPER 6; "TREASURE . * 5120 PRINT '" The Warlock is away "'' TAB 13; FLASH 1; "BUT": FLASH O 5130 PRINT '" He has left his pe ts guard it!" 5140 FRINT ''"BEWARE THE RETURN OF THE WARLOCK" 5150 FOR f=1 TO 3: FOR i=4 TO 7: FOR h=2 TO 6: BEEP .01, f+i+h: B OFDER h: BEEP .01, i+h-f: BORDER

i: BEEP .01, h+f-i: BORDER f: NEX T h: NEXT i: NEXT f: BORDER O 5160 LET hr=0: LET tr=0: LET ky= 0 5170 LET tres=1500+100* INT (RN D. #10) 5180 LET fl=0: LET ded=0: LET hg =0 5190 LET str=500: LET csh=0 5500 PRINT AT 21,3; "Press any k ey to CONTINUE": PAUSE 0: CLS : RETURN 6000 PRINT '" Who knocks you ove r and "'' takes some of your go! d. " 5010 LET csh=csk- INT (csh/(INT (RND *3)+1)) 6020 PRINT ''; INK 6;" You now h ave ";csh;" gold coins." 6030 IF tr AND csh(tres THEN LE T tr=0: PRINT ''' TAB 3; "Start 1 ooking again." 6050 GO TO 4500 6500 PRINT '" No!";: GD TO 8000 7500 DATA "Goblin", 5, 8, 6, "Troll" , 3, 10, 5, "Demon", 2, 10, 5, "Vampire" .2.8.7, "Werewolf", 4,9,8, "Python" ,3,4,6, "Ghost",2,8,5, "Dragon",4, 8,6, "WARLOCK", 8,12,7 7500 DATA "Hallway.", "Door. ", "St airway. " 7700 DATA 1,4,1,4,0.3,4,1.2,4,0. 75,7,0.5,6,1,6,0.3,4,0.7,4,0.5,3 ,1,4 7800 DATA "rabbit", "frog", "flea" 8000 PRINT "....Leave!": GO SUB 4500 8200 IF NOT INT (RND *5) THEN GO TO 1000 9210 RETURN 2500 PRINT '" Coward": LET hg=hg -g(mn)*(INT (RND *3)+1): IF hq <1 THEN LET hg=0 8510 GO TO 8520+10* INT (RND *3 8520 PRINT '" Unfortunately, in your haste"'' you trip and drop some gold.": GO TO 6010 8530 GD TO 4500 8540 PRINT '" Oh! Bad luck! He t raps you. ": GO SUB 4500: GO TO 1 050 9000 CLEAR : LET SS="WARLOCK" 9010 SAVE S& LINE 0: BEEP 1,10 9020 PRINT "REWIND & PRESS ANY K EY TO VERIFY " 9030 PAUSE O 9040 VERIFY S\$: BEEP 1.0 9050 STOP

BOOK REVIEWS

BOOKSheff

Patrick Cain once more puts on his thinking cap, stokes the log fire and settles down with three new books.



ZX COMPUTING APRIL/MAY 1984

The Joy of Computers — Peter Laurie

Don't push off to fetch your Kleenex please, but I must admit that the life of a reviewer can be a dull and arduous one. Long before these witty, well-penned testimonials ever reach the page there are periods of intense self denial and solitude to be gone through, sifting and sorting wearily through page after page of 'INKEY\$' memory addresses and almost illegible program list-ings. Of course it really is all fun and I love it; but sometimes I love it more than others and reading 'The Joy of Computers' was one of those times. Published by Hutchinson and written by Peter Laurie, an editor of Practical Computing, the 200 pages, many of them with superb colour illustrations, are themselves a joy to read.

A VDU screen on the cover shows a picture of a window opening to a country scene with green fields and trees and a golden sun setting between two mountains (maybe the book should have been called 'The Joy of Landscapes'). Opening the cover and turning to the introduction on page seven gives a clue to the strange cover subject. Peter Laurie speaking of the limitation of his book says "I can only open windows into a multitude of fascinating gardens: I hope my readers will think it worth while to go out into them!" His treatment of those gardens on the pages inside the book is as effective as the garden picture on the glossy hardbound cover is pretty.

The publishers have aimed The Joy of Computing' at anyone who has just bought or is about to buy their first computer. It is my belief that

BOOK REVIEWS

its appeal will be broader than this. The text is not pertinent to any particular computer; rather, it introduces, in nontechnical language how computers work, how they can and are being used and attempts to explore the future that they are already making reality. Throughout the text is enlarged by brilliant colour illustrations.

Subdivided into four sections; the readers can read from start to finish or flit from section to section as takes his fancy. No previous knowledge of computers is required.

Section 1: 'The Computer' looks at the micro, delving below the keyboard to identify the working bits --memory and processor, transistors, chips, gates and busses: offering easy to busses: offering easy to understand descriptions of the detail. It then moves to those parts above the keyboard screens, printers and plotters and magnetic memory and gives an equally effective description of their workings and uses. The picture of the micro is completed by a discussion on software, home software games, files and operating systems. I found the text steering a difficult path well; that of being comprehensible to non-computer people and yet interesting to those of us who like to think we know a bit about such things. I'm not too shy to say that the theory and the many examples of appli-cations filled in a large piece of background for me.

Charged with this new knowledge I hesitantly turned to Section 2, 'Programming'. The idea that I might discover inadequacies in my programming knowledge was not a comforting one. Part 2 deals with programming from a basic discussion through to fractals - the study of irregular shaped objects, covering on the way, 'BASIC', 'Structured Programming', 'Ma-chine Code', 'Zipf's Law' and some other things I had never heard of. I felt quite uncomfortable. Again the discussion was informative and yet not technical; I felt I had been introduced to some new ideas new programmers and should find plenty of useful direction.

The world of 'Professional Computing' is put under the microscope in Section Three. Even amongst those who work in commercial computing there are a few with such a





wide overview. Of course computer technology is put to such widespread uses that any detailed study would be beyond the scope of any one volume; but Mr Laurie's success has been to select suitable applications that help put the state of the art into perspective. The background painted is broad and bulging with interesting information. 'Business Software', 'Database Managers', 'Image Processing', Talking Computers', 'Robots', 'Androids' and 'The Electronic Office' are only a few of the topics looked at.

The structure, uses and applications of computers

today and a look at the implications of computer technology in the future are all covered in the final section called 'Progress'. This section examines the 'Revolution in Thinking' that is taking place, 'Current Trends', 'Hardware Advances' and asks 'What Next?' and 'Where will It End?'. On the last two questions Peter Laurie has been wise enough to outline the likely shape, but not attempt to colour these particular gardens.

'The Joy of Computers' may be aimed at those who already have or are about to buy a home computer but to my mind it is a book for anyone who has an interest in todays world. Peter Laurie has opened the windows onto a number of computer gardens so successfully that most readers are likely to be encouraged to do further digging themselves.

The Joy of Computers' by Peter Laurie is published by Hutchinsons and is a gift worth treating yourself to at £9.99. ISBN 0 09 153 0105

20 Programs for the ZX Spectrum and 16K ZX81 — S Daly

I have often in the past raved on these pages about the quality of books published by Babini Publishing. The books are economical and although small are filled with advice and instruction of good quality that is logically laid out and written with the reader in mind. '20 Programs for the ZX Spectrum and 16K ZX 81' certainly does not suggest a novel approach to computer books: how then does this Babini Publication, written by S. Daly, stand up against the many similar titles available?

Often such books aimed at more than one machine appear to consider only one and look at others as an afterthought. I was grateful to find that here this was not so. All the programs contained could be readily loaded onto other systems, precluding the use of PEEK/POKE, machine code routines and various graphic symbols that are peculiar to particular machines.

As the author points out, most of the programs are accompanied by flow charts detailing the logic of each program and enabling conver-

sion to coding forms for other machines. Flow charts too are helpful to less experienced programmers giving guidance on program development and structure while more experienced users can clearly follow the logic in order and can modify or improve the program as desired - rather like clearing away the trees to expose the wood. Each program is further supported by a short but precise descriptive text. Many other books lay greater emphasis on these texts, including in them an almost line by line description of the program offering detail of all but the kitchen sink. This is not Mr. Daly's style. I found the texts to be at times a little too brief and often wished for further description of the listings; but for the most part they were adequate.

Of the programs: it may well be that the author didn't have to say too much about them anyway. Not because the flow charts were sufficient but because in most cases the program didn't require them. There were six sections of programs; two games sections e.g. 'Bragg', 'Pontoon', 'Solitaire', 'Battleships'; a section on filing systems; some mathematical programs and a section of statistics. There was also a chapter on sorting containing one 'Alpha Sort' program. Unfortunately, like the title, few of the programs were novel. 'Binary to Decimal' or 'Decimal to Binary' programs are ten a penny but to be fair, the examples inclued here were of a high quality and represent a good allocation of basic programs for the new user.

Throughout this book the author has taken pains to ensure that the programs are bug free and as is typical of Babini books all listings were dumped from print to ensure their accuracy. Experienced users are unlikely to find too much of real benefit in this well compiled little volume but to the host of new users who should have recently joined us, the twenty programs included should prove to be worthwhile and act as useful guides to developing and improving their own programming ability.

²⁰ Programs for the ZX Spectrum and the 16K ZX81' is written by S. Daly, published by Babini publishing and at £1.95 for over 110 pages, represents good value. ISBN 0-85934-103-8



BOOK REVIEWS

Self-instruct BASIC A practical guide — Antony & James Clark

It's said that first impressions go a long way: my first impression of this book certainly didn't take it any further than the floor. As I opened the cover I thought 'Self Destruct Basic' might have been more appropriate! For some reason the publishers, Pitman, have bound this volume in a fashion similar to a secretary's shorthand pad. Opening it for a second time, with a bit more care, I began to form second impressions of the novel binding and the contents.

Once mastered, the cover proved to be a great success. This book, by father and son authors Antony and James Clark, is intended to be a step by step guide to beginners on both the ZX Spectrum and the BBC Micro Computer, and as a teaching aid the cover folds into a readily accessible support for the inner texts. Having many times in the past all but lost concentration trying to type a listing into the computer while being continually frustrated by losing my place on the page, I found this simple and effective solution most convenient.

But let's not judge a book by the cover alone, what of the text that is so adequately supported? The book is aimed at beginners and assumes little more than that the reader has successfully set up the computer and glanced over the manual. I should dispute, however, that it is suitable for users as young as nine years, if for no other reason than that

they at such an age are likely to lose interest very quickly in such a factual treatment of the problem. Readers who can sustain interest are intended, on completion, to be familiar with a full range of programming instructions and to be aware of their usefulness. The topics covered are strings, string arrays, input and assignment statements randomize, FOR NEXT loops, screen formatting and all commands necessary for their implementation. Also included are examples and hints on program writing and programming style. New users will find that

New users will find that there is no shortage of books with similar material, so other than the novel binding, what have Messrs. Clark included to make their book worthy of any note? The strength of 'Self Instruct Basic' is not the content, which is no more than might be expected in an elementary book, but the method of presentation. From what I can remember of the hours I have spent close to sleep at the back of a lecture hall as a student teacher, the technique has much merit.

In each section there is an introduction to the topic, an example of its use and a short discussion to highlight and reinforce the principle. Further, there are suggestions for putting the newly discovered technique to use and questions to ensure that the theory has been properly learned. In the main though, this is a book to be used when sitting in front of the computer. Any computer user worth his chips' knows that hands on experience is the only way to develop skill - this book is intended to be used as a companion and guide while gaining that experience. It is a well structured course in basic programming and should be followed, as suggested, in the order laid out. To gain all the book has to offer the reader should be prepared to be a good student following that course and investigating the projects suggested. All that it has to offer is a good ground-ing in BASIC for both Spec-trum and BBC users but that is no small task.

On first impressions 'Self Instruct Basic' may seem flimsy; but as a guide to new users it has my 'backing'.

'Self Instruct Basic a Practical Guide' is written by Antony and James Clark, published by Pitman and costs £4.95. ISBN 0 273 02020X

SINCLAIR SOLUTIONS



Our regular 'agony uncle', Peter Shaw, answers some more of your programming queries!

Thank you once again for your correspondence. I am always glad to help any readers with computer problems, although I am sure you understand that I cannot deal with every letter I receive. To start with, I have had about two dozen letters asking for the address of Fountain Computers Limited. I mentioned in a previous issue that Fountain produced a sheet called 'Improving the Spectrum Display' for £1. The sheet explains how to 'fine tune' your Spectrum to your television for the maximum colour output. but the minimum dot crawl. The method is not compatible with issue 3 machines. Fountain's address is; Darvill Road, Ropley, Alresford, Hants SO24 OBW.

Dear Peter

I am writing to ask you what the error report code H means. For after typing in a program on my ZX81 which included machine code this was displayed and it quite baffled me for it is not detailed in the ZX81 manual. Please could you enlighten me.

Darren Crook Velindre Wales

Darren

This is what's known as a crash. Usually with the average ZX81, crash looks much more hi-res-and-modernart-mode, but this crash has somehow called the error report routine, and the report H has been thrown out because the report subroutine has been

called in a non-standard way. What you must do is check the program listing with the machine code you already have in your computer. This is probably where the problem lies.

Dear Peter

I would be pleased if you could print a copy of the "Conver-sion Table", for converting sion Table", for converting ZX81 PEEK values to that of the Spectrum.

In various books I have seen such tables to convert ZX80 PEEK values to the ZX81, but I have not yet seen one for the ZX81 to Spectrum.

Although I have both the Spectrum and ZX81, I much prefer the ZX81 with 16K memory, as the programs devised for it are both short and sweet, not as long-winded and bug-ridden as Spectrum programs. Thus, the Spectrum lies neglected until I convert PEEK values from better programs for it.

J T Clench Hall Green Birmingham

Mr Clench

z

1

1

1

I took your letter as a challenge and sat down and worked out the necessary conversions. Here they are for the first time, as you and I believe, in print at last/

X81	SPECTRUM
6384	23610
6385	23611
6386	23613
6388	23730
6390	23617

Dear Peter

I read today about Sinclair's new computer, the QL, in another publication. There are a few points which seem a little unclear, and I would be most grateful if you could clear up these problems for me.

I am told that the machine has 128K of memory; how much is available to the user? There is an 'industry standard' monitor output. What type of monitor output is it, and how is it wired up? I have ZX Microdrives, can I plug them

onto the QL? Finally, I have heard no mention of a cassette interface, and I cannot see one on the picture I have of the QL. Is there a cassette interface, and if so at what BAUD rate does it work?

Thank you for your help.

David Pryce Heald Green Manchester

David

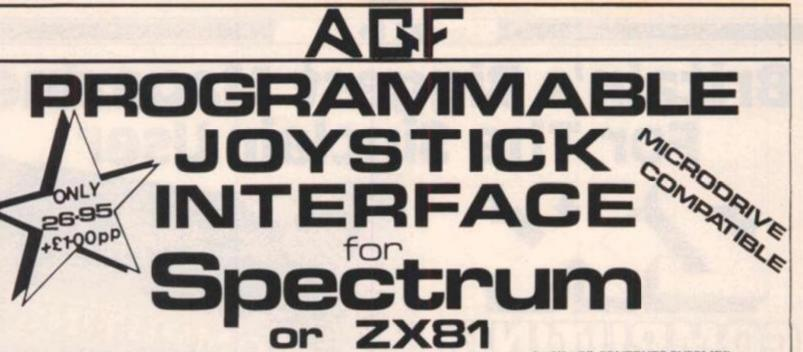
The QL does indeed have 128K of memory, when you are in the high resolution mode you have 96K left. This is what I am told, but not something I have checked for myself. The monitor output is an RGB interface, which is wired up as follows;

1 RED 2 GREEN 3 BLUE 4 VSYNC 5 CSYNC 6 VIDEO (COMPOSITE MONOCHROME VIDEO)

8 GROUND

This should be compatible with most RGB monitors on the market providing you have the right cable.

Your ZX Microdrives, however, are not compatible with the QL. Sinclair have produced a slightly improved version of the microdrive especially for the QL. As for your last question, no, the QL doesn't have a cassette interface. Sinclair feels that as it already has two drives built in you won't need cassettes. Not good news for the independent software houses.



COLOR COLOR

AGF PROGRAMMABLE INTERFACE

Recognised as the only true Hardware Programmed joystick interface this product offers all the features associated with such a design.

You can use any Atari-compatible joystick controller with any software for your Sinclair Spectrum or ZX81, not just those with a joystick option.

Movement of the joystick is recognised by the computer exactly the same as pressing the appropriate control keys, and can therefore give the most immediate response to that movement. The hardware programmed design works with all possible key-reading methods, both BASIC and Machine Code.

Eight directional movement, with or without the fire button being pressed, can be achieved by only programming the left, right, up, down and fire keys required by the game.

Programming is achieved by a two-digit code, which is looked up on the Programming Chart supplied, for each direction and firing button. These two numbers are then selected on a pair of leads which are clipped onto appropriately numbered strips on the interface.

Once configured this can be marked onto a Quick Reference Programming Card for storing with the game. As the programming is *not* power dependent the interface can be immediately used when next switched on.

The keyboard remains fully functional and can be used simultaneously with the joystick.

An integral rear expansion connector means there is no need to remove the interface to connect other peripherals.

NB. A recent design improvement now means that the AGF Programmable Interface works with the new Quickshot II rapid "Auto Fire" feature.

KEY FEATURES

- Programmable design gives TOTAL software support.
- * Accepts Atari, Competition Pro, Wico, Starfighter, Quick Shot, Le Stick etc.
- Rear extension connector for all other add-ons.
- * Free demo program and instructions.

Quickshot II. JOYSTICK

NEW IMPROVED GRIP : BUILT-IN STABILIZING SUCTION CUPS

TRIGGER FIRE BUTTON : RAPID AUTO FIRE SWITCH : TOP FIRE BUTTON

DDRESS	and the set of section of section and the section of the section o		
END C.W.C	. (NO STAMP NEEDED) TO: A.G.F. HARDWARE, DEPT.ZXC	ant at test	
FREEPOST,	BOGNOR REGIS, WEST SUSSEX, PO22 9BR.		and the second s
QTY	ITEM	ITEM PRICE	TOTAL
-	PROGRAMMABLE INTERFACE	27.95	Serve-
	JOYSTICK(S)	17.95	
Carry N	PACK(S) QUICK REFERENCE CARDS	1.00	
	ZX81 ZX SPECTRUM Please tick QUIRIES WELCOME EXPORT PRICES ON APPLICATION	FINAL TOTAL	and the second s

ZX COMPUTING APRIL/MAY 1984

PACKAGE CONTENTS SUPPLIED

- Programmable Interface Module as illustrated, complete with clip-on programming leads.
- Self adhesive programming chart detailing how to define which key is simulated by UP, DOWN, LEFT, RIGHT, and FIRE.



 One pack of ten Quick Reference Programming Cards for at-a-glance setting to your games requirements.

		-		-			 	-
45	1	ē.,						
ŧ		11	1		П			1
-		13						1.00
4		H			11			1.2
-		11				1		-
•		24		1				-

- 12 months guarantee and full written instructions.
- 16.95

Britain's Biggest Magazine For The Sinclair User

ZX 84



Don't be disappointed - make sure you get every issue of ZX Computing!

Just £12.70 will ensure that the next six issues will be lovingly wrapped and posted to you. Just fill in the form below, cut it out and send it with your cheque or postal order (made payable to ASP Ltd) to:

ZX Computing Subscriptions, PO Box 35, Wolsey House, Wolsey Road, Hemel Hempstead, Herts HP2 4SS.

Alternatively you can pay with your Access or Barclaycard: simply fill in your card number, sign the form and send it off. Do NOT send your card!

Cube game to send You round the wist

Machine

code

rum on and tune up with our guitar tutor

Britain's Best Ma

gazine

spectrum

graphics to

get you animated!

Make the most of your ZX Computer with ZX Computing - bi-monthly!

Cut out and SEND TO:		Subscription Order Form Please commence my subscription to ZX Computing	
	PUTING		with the very next issue.
ZX COMPUTING Subscriptions, PO Box 35, Wolsey House, Wolsey Road, Hemel Hempstead, Herts HP2 4SS.		Please use BLOCK CAPITALS and include post codes.	
	£12.70 for six issues UK		ADDRESS
SUBSCRIPTION	£14.20 for six issues overseas surface mail		POSTCODE
(tick as appropriate)	£25.00 for six issues overseas airmail		Signature

PROGRAMMING TIPS

Conversion tips

A guide to ZX81/Spectrum program conversions from David Nowotnik.

The versions of BASIC offered by the two ZX computers are so similar that many programs for one can be used by the other. The ZX81 has only two commands which are not present on the Spectrum, SCROLL and UNPLOT, and these should cause you few problems when converting ZX81 programs to the Spectrum (see Table 1).

There are quite a lot of commands and functions on the Spectrum which are not available on the ZX81. A list of these appears in Table 4. The stars indicate those commands and functions for which there is no simple translation to ZX81 BASIC. Those for colour and sound can be ommitted; but you will have to find some alternative for the high resolution and file I/O commands.

The command PLOT appears on both computers, but the effect is quite different, so beware! Another tip: PEEK and POKE should be used with caution. In conversion, addresses will almost certainly have to be changed. Some of those

changes appear in the tables. A command such as POKE USR "a"... on the Spectrum indicates User Defined Graphics; ZX81 users don't have this facility, so you'll have to omit this and use a standard character instead.

SCROLL	RANDOMISE USR 3582 or LET t = USR 3582	If the program uses random numbers, they could become rather predictable with the first option. If so, use the second, using a variable (in this case t) which is otherwise not used.
LOT Y,X	PRINT AT 21 - Y/2,X/2;	Print the appropriate quarter square graphics character.
UNPLOT Y,X	PRINT AT 21 - Y/2, X/2;	Print a space, or the appropriate quarter square graphics character.

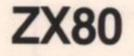
Spectrum	ZX81	Comments
BIN eg LET y = BIN 10010101	LET y = (decimal no.) Conversion to decimal: 10010101 = 149 128 64 32 16 8 4 2 1 Add these numbers together when a 1 appears at the appropriate position in binary.	BIN allows the represen- tation of a number in binary. On the ZX81 use the decimal equivalent, but beware; BIN is often used with User Defined Graphics, which are not available on the ZX81.
READ/DATA eg READ x,y DATA 50,60	LET LET X = 50 LET Y = 60	READ and DATA are used to store a lot of information in a program. Use LET instead.
DEF FN and FN eg DEF a(x) = SQR x LET t = FN a(i)	LET X\$="SQR X" LET X=I LET T= VAL X\$	The defined function can appear in a string. Use the keyword for built-in functions (eg SQR). The equivalent of FN may need 2 lines, as shown.
PLOT	no equivalent	
SCREEN\$ eg LET a = SCREEN\$ x,y	LET A = PEEK(PEEK 16396 + 256*PEEK 16397 + 1 + Y + 33*X)	Used in interactive games to detect characters in the display file. Note — this formula only works when a RAM pack is fitted.
Table 2 Spectrum to ZX81	conversions.	

PROGRAMMING TIPS

ZX81		Spectrum	Comments
1 FRAME POKE 164	436,255	POKE 23672,0:POKE 23673,0	
POKE 164		LET t = (PEEK 23672+256*	every second. In the example, use the first line to start the
LET T = (65535 - PEEK 16436 - 256*PEEK 16437)		PEEK 23673)/50	'clock'. The variable T will have the time in seconds after
/50	V2100 701	For times greater than 10 minutes, you can use byte 23674 as well.	the start. The counter can only be used for 10 minutes.
2 Line nur	mber zero		
POKE 16	510,0	POKE 23756,0	Converts the first line of a program to line number zero.
		(As the start of BASIC can move, eg with microdrives) use with caution.	which cannot be edited, and so is protected.
3 RAMTO	P 388,X-256*INT	CLEAR x	Creates a safe area at the
(X/256)	300,X-200 INT		top of RAM starting at address
Table 3 Ge	neral interconversion	POKE 16389, INT (X/256) hints.	x, for storing data, machine code etc.
	and strained		
BEEP	FORMAT		
BORDER BRIGHT	 INK INVERSE 	* BIN FN	
CAT	* MERGE	• IN •	
CIRCLE CLOSE	• MOVE • OPEN	OVER POINT	
DATA	OUT	* SCREEN\$	
DEF FN	PAPER	• VAL\$ •	
DRAW	* READ		
FLASH	RESTORI VERIFY		
Table 4 Sp DO IT WITH Would you like to 1) TAP	transfer your Spectrum PE TO MICRODRIVE		IRE SPECTRUI
Table 4 Sp DO IT WITH Would you like to 1) TAP 2) TAP 3) MIC 4) MIC	transfer your Spectrum PE TO MICRODRIVE PE TO TAPE CRODRIVE TO TAPE CRODRIVE TO MICROD THE TEASS-ES	n programs from	FIRST TAPE HIRE 26 PAGE CATALOGUE NEWSLETTER OVER 250 DIFFERENT ZX SPECTRUM
Table 4 Sp DO IT WITH Would you like to 1) TAP 2) TAP 3) MIC 4) MIC	transfer your Spectrum PE TO MICRODRIVE PE TO TAPE CRODRIVE TO TAPE CRODRIVE TO MICROC	n programs from NGRO	FIRST TAPE HIRE 26 PAGE CATALOGUE NEWSLETTER OVER 050 DIFFERENT
Table 4 Sp DO IT WITH Would you like to 1) TAF 2) TAF 3) Mid 4) Mid Then do it with t	transfer your Spectrum PE TO MICRODRIVE DE TO TAPE CRODRIVE TO TAPE CRODRIVE TO MICROO THE TEASS-SE		FIRST TAPE HIRE 26 PAGE CATALOGUE NEWSLETTER OVER 250 DIFFERENT 2X SPECTRUM PROGRAMMES AND OVER 2000 TAPES IN STOCK ANY TWO TAPES ONLY £2.20 (Inc VAT & p&p) FOR TWO WEEK'S HIRE
Teble 4 Sp DO IT WITH Would you like to 1) TAF 2) TAF 3) Mid 4) Mid Then do it with the TEARS-ES	transfer your Spectrum PE TO MICRODRIVE DE TO MICRODRIVE DE TO TAPE CRODRIVE TO TAPE CRODRIVE TO MICROD THE TEASS - SPECTRUM	PRIVE	FIRST TAPE HIRE 26 PAGE CATALOGUE 26 PAGE CATALOGUE NEWSLETTER OVER 250 DIFFERENT ZX SPECTRUM PROGRAMMES AND OVER 2000 TAPES IN STOCK ANY TWO TAPES ONLY £2.20 (inc VAT & p&p)
Table 4 Sp DO IT WITH Would you like to 1 1) TAF 2) TAF 3) Mid 4) Mid Then do it with the IIIIIIIIIIIIIIIIIIIIIIIIIIIIIIIIIIII	transfer your Spectrum PE TO MICRODRIVE DE TO TAPE CRODRIVE TO TAPE CRODRIVE TO MICROO THE TEASS-SE	PRIVE	FIRST TAPE HIRE 26 PAGE CATALOGUE NEWSLETTER OVER 250 DIFFERENT 2X SPECTRUM PROGRAMMES AND OVER 2000 TAPES IN STOCK ANY TWO TAPES ONLY £2.20 (Inc VAT & p&p) FOR TWO WEEK'S HIRE
DO IT WITH Would you like to 1) TAF 2) TAF 3) MIC 3) MIC 4) MIC Then do it with the Image: Sector methods Spectrum program of reliable and efficient Just load the TRA Simple screen instruct	transfer your Spectrum PE TO MICRODRIVE DE TO MICRODRIVE DE TO TAPE CRODRIVE TO TAPE CRODRIVE TO MICROD THE TEASS - SPECTRUM EXSpectrum	PRIVE	FIRST TAPE HIRE 26 PAGE CATALOGUE 26 PAGE CATALOGUE NEWSLETTER OVER 250 DIFFERENT 2X SPECTRUM PROGRAMMES AND OVER 2000 TAPES IN STOCK ANY TWO TAPES ONLY £2.20 (INC VAT & D&D) FOR TWO WEEK'S HIRE LIFE MEMBERSHIP ONLY £6.00 MANY POPULAR TAPES ALSO FOR SALE
DO IT WITH Would you like to 1) TAF 2) TAF 3) MIC 3) MIC 4) MIC Then do it with the Image: Section program of reliable and efficient. Just load the TEA Spectrum program of reliable and efficient. Just load the TEA simple screen instruct the simple screen		PRIVE	FIRST TAPE HIRE 26 PAGE CATALOGUE NEWSLETTER OVER 250 DIFFERENT ZX SPECTRUM PROGRAMMES AND OVER 2000 TAPES IN STOCK ANY TWO TAPES ONLY £2.20 (INC VAT & P&P) FOR TWO WEEK'S HIRE LIFE MEMBERSHIP ONLY £6.00 MANY POPULAR TAPES ALSO FOR SALE AT DISCOUNT PRICES
Table 4 Sp DO IT WITH Would you like to 1) TAF 2) TAF 3) Mid 4) Mid Then do it with to Spectrum program of reliable and efficient Just load the TEA simple screen instruct has whether they are or mic, etc. it will tra- sove again or load you		A programs from PRIVE	FIRST TAPE HIRE 26 PAGE CATALOGUE 26 PAGE CATALOGUE NEWSLETTER OVER 250 DIFFERENT ZX SPECTRUM PROGRAMMES AND OVER 2000 TAPES IN STOCK ANY TWO TAPES ONLY £2.20 (INC VAT & P&P) FOR TWO WEEK'S HIRE LIFE MEMBERSHIP ONLY £6.00 MANY POPULAR TAPES ALSO FOR SALE AT DISCOUNT PRICES
DO IT WITH Would you like to 1) TAF 2) TAF 3) Mit 3) Mit 4) Mit Then do it with the Then do it with the Spectrum program of reliable and efficient Just load the TRA Spectrum program of reliable and efficient Ust load the TRA Spectrum program of reliable and efficient for mile, etc. it will the save again or load yo For only & 5.50 you		PRIVE PR	FIRST TAPE HIRE 26 PAGE CATALOGUE NEWSLETTER OVER 250 DIFFERENT 2X SPECTRUM PROGRAMMES AND OVER 2000 TAPES IN STOCK ANY TWO TAPES ONLY E2.20 (INC VAT & P&O) FOR TWO WEEK'S HIRE DIFFEMEMBERSHIP ONLY E6.00 MANY POPULAR TAPES ALSO FOR SALE AT DISCOUNT PRICES JOIN NOW or send 30p stamps for catalogue DIFFEMEMBERSHIP and understand the Soffware DEFEMEMBERSHIP and understand the
Table 4 Sp DO IT WITH Would you like to 1) TAF 2) TAF 3) Mil 4) Mil Then do it with the Million of the Million Spectrum program of reliable and efficient Just load the Million Sove again or load yo For only & 5.50 you you do not intringe co		n programs from DRIVE PRIVE	FIRST TAPE HIRE 26 PAGE CATALOGUE NEWSLETTER OVER 250 DIFFERENT 2X SPECTRUM PROGRAMMES AND OVER 2000 TAPES IN STOCK ANY TWO TAPES ONLY E2.20 (INC VAT & P&O) FOR TWO WEEK'S HIRE IFE MEMBERSHIP ONLY E6.00 MANY POPULAR TAPES ALSO FOR SALE AT DISCOUNT PRICES JOIN NOW or send 30p stamps for catalogue OFF WARD AND STATUS FOR SALE AT DISCOUNT PRICES
Table 4 Sp DO IT WITH Would you like to 1) TAF 2) TAF 3) Mil 4) Mil Then do it with the Spectrum program of reliable and efficient Just load the TRA Spectrum program of reliable and efficient Just load the TRA		In programs from DRIVE PRIVE	<section-header><text><text><text><text><text><text><text><text><text></text></text></text></text></text></text></text></text></text></section-header>

SPECIFICATIONS

MACHINE SPECIFICATIONS



Dimensions Width 174mm (6.85 in) Depth 218mm (8.58 in) Height 38 mm (1.5 in) Weight 300g (10.5oz)

Microprocessor/Memory Z80A 3.25 MHz clock ROM: 4K bytes containing BASIC RAM: 1K bytes internal, externally expandable to 16K bytes.

Display

Requires an ordinary domestic black and white colour TV. The lead supplied connects between the ZX80 and your TV's aerial socket. The display organisation is 24 lines of 32 characters per line showing black characters on a white screen. The ZX80 does not connect to a printer.

Programming

Programs can be entered on the keyboard or loaded from cassette. The ZX80 has automatic "wrap round" so lines of program can be any length but not multi-statement lines. Syntax check

The syntax of the entered line is checked character by character. A syntax error cursor marks the first place the syntax breaks down if there is an error. Once any errors have been edited out the syntax error cursor disappears. Only syntax error-free lines of code are accepted by the ZX80.

Graphics

Total of 22 graphics symbols giving 48 x 64 pixels resolution consisting of 10 symbols plus space and inverses. Includes symbols for drawing bar charts. Under control of your BASIC program any character can be printed in reverse field.

Editing

The line edit allows you to edit any line of program or input including statement numbers. The redit and cursor control keys are EDIT, RUBOUT, HOME.

Arithmetic

Arithmetic operators $\pm, -, x, \pm$ exponentiate. Relational operators $\langle , \rangle, =$, yielding 0 or -1. Logical operators AND OR NOT yielding boolean result. Relational operators also apply to strings. ZX80 BASIC uses 16 bit two's complement arithmetic (\pm 32767).

Variables

Numeric variable names may be any length, must begin with a letter and consist of alphanumerics. Every character in the name is compared thus an infinity of unique names is available.

String variables may be assigned to or from, shortened but not concatenated. String variable names are A\$ - Z\$. Strings do not require a dimension statement and can be any length.

Arrays have a maximum dimension of 255 (256 elements) each. Array names consist of a single letter A-Z.

Control variable names in FOR. . . NEXT loops consist of a single letter A-Z.

Expression evaluator

The full expression evaluator is called whenever a constant or variable is encountered during program execution. This allows you to use expressions in place of constants especially useful in GOTOs, GOSUBs, FOR... NEXT etc.

Immediate mode

The ZX80 will function in the "calculator mode" by immediately executing a statement if it is not preceded with a line number.

Cassette interface

Works with most domestic cassette recorders. The transfer rate is 250 baud using a unique tape-recording format. Other systems are not compatible with the ZX80's. The ZX80 also SAVEs the variables as well as the program on cassette. Therefore you can save the data for updating next time the program is executed. The ZX80 does not support separate data files. The lead supplied with the ZX80 is fitted with 3.5mm jack plugs.

Expansion bus

At the rear has 8 data, 16 address, 13 control lines from the processor and Ov, 5v, 9-11v, @ and internal memory control line. These signals enable you to interface the ZX80 to your own electronics, PIO, CTC, SIO if you want I/O ports etc. Power supply

The ZX80 requires approximately 400mA from 7-11v DC. It has its own internal 5v regulator.

TV standard

The ZX80 is designed to work with UHF TVs (channel 36)and is the version required for use in the United Kingdom. The ZX80 USA is designed to work with a VHF TV(American channel 2. European channel 3) and is the version required for the American TV system, also for countries without UHF.

ZX81

Dimensions Width 167mm (6.32 in) Depth 175mm (6.80 in) Height 40 mm (1.57 in) Weight 350 gms (12.15 oz)

Microprocessor/Memory Z80A 3.25 MHz clock ROM: Containing 8K BASIC interpreter RAM: 1K bytes internal, externally expandable to 16K bytes.

Keyboard

40 key touch-sensitive membrane. Using function mode and single press key-word system, this gives the equivalent of 91 keys and also graphics mode allows an additional 20 graphical and 54 inverse video characters to be entered directly. Display

Requires an ordinary domestic black and white or colour TV. The aerial lead supplied connects the ZX81 to the TV aerial socket. The display is organised as 24 lines of 32 characters with black characters on a white background.

Two mode speeds

The ZX81 can operate in two software-selectable modes - FAST and NORMAL. FAST is ideal for really high-speed computing. In NORMAL mode however the ZX81 allows continuously moving, flicker-free animated displays.

Printer

The 8K ROM will permit instructions (LPRINT, LLIST and COPY) to drive the Sinclair ZX Printer.

Programming

Programs can be entered via the keyboard or loaded from cassette. Programs and data can be saved onto cassette so that they

SPECIFICATIONS

are not lost when the ZX81 is turned off. Syntax check

The syntax of a line of program is checked on entry. A syntax error cursor marks the first place the syntax breaks down if there is an error. The syntax error cursor disappears when errors have been corrected. Only lines free from syntax errors will be entered into the program.

Graphics

Apart from the 20 graphics characters, space and its inverse, the display may also be divided into 64 x 44 pixels, each of which may be 'blacked' in or 'whited' out under program control. Editing

A line editor allows you to edit any line of program or input, including program line numbers. Lines may be deleted, increased or decreased in size.

Arithmetic

Arithmetic operators +, -, x, \div , exponentiate. Relational operators =, < >, >, <, < =,>=, may compare string and arithmetic variables to yeild 0 (False) or 1(True). Logical operators AND, OR, NOT yield boolean results.

Floating-point numbers

Numbers are stored in 5 bytes in floating-point binary form giving a range of \pm 3 x 10⁻³³ to \pm 7 x 10³⁸ accurate to 9½ decimal digits.

Scientific functions

Natural logs/antilogs; SIN, COS, TAN and their inverses;SQR; ex.

Variables Numerical: String:

any letter followed by alphanumerics As to Zs

Numerical arrays:

FOR-NEXT loops:

A-Z (loops may be nested to any depth. A-Z As to Zs

String arrays:

ZX SPECTRUM

Dimensions

Width 233 mm Depth 144 mm Height 30 mm

CPU/Memory

Z80A microprocessor running at 3.5 MHz. 16K-byte ROM containing BASIC interpreter and operating system.

16K-byte RAM (plus optional 32K-byte RAM on internal expansion board) or 48K-byte RAM.

Keyboard

40-key keyboard with upper and lower case with capitals lock feature. All BASIC words obtained by single keys, plus 16 graphics characters, 22 colour control codes and 21 user-definable graphics characters. All keys have auto repeat.

Display

Memory-mapped display of 256 pixels x 192 pixels; plus one attributes byte per character square, defining one of eight foreground colours, one of eight background colours, normal or extra brightness and flashing or steady. Screen border colour also settable to one of eight colours. Will drive a PAL UHF colour TV set, or black and white set (which will give a scale of grey), on channel 36.

Sound

Internal loudspeaker can be operated over more than 10 octaves (actually 130 semitones) via basic BEEP command. Jack sockets at the rear of computer allow connections to external amplifier/ speaker.

Graphics

Point, line, circle and arc drawing commands in high-resolution graphics.

16 pre-defined graphics characters plus 21 user-definable

Arrays

Arrays may be multi-dimensional with subscripts starting at 1.

Expression evaluator

The full expression evaluator is called whenever an expression, constant or variable is encountered during program execution. This powerful feature allows use of expressions in place of constants and is especially useful in GOTO, GOSUB etc. Command mode

The ZX81 will execute statements immediately, enabling it to perform like a calculator.

Cassette interface

Works using domestic cassette recorders. The transfer rate is 250 baud and uses a unique recording format not compatible with other systems. The ZX81 will save the data as well as the program to avoid the need to re-enter the data when the program is next loaded.

ZX81 will search through a tape for the required program). The cassette leads supplied have 3.5 mm jack plugs.

Expansion port

At the rear, this has the full data, address and control buses from the Z80A CPU as well as OV, +5V, +9V, 0 and the memory select lines. These signals enable you to interface the ZX81 to the Sinclair 16K RAM pack and ZX printer.

Power supply

The ZX81 requires approximately 420mA at 7–11V DC. It has its own internal 5V regulator. The ready assembled ZX81 comes complete with a power supply. The ZX81 kit does not include a power supply.

TV standard

The ZX81 is designed to work with UHF TVs (channel 36) 625 lines.

graphics characters. Also functions to yield character at a given position, attribute at a given position (colours, brightness and flash) and whether a given pixel is set. Text may be written on the screen on 24 lines of 32 characters. Text and graphics may be freely mixed.


Colours

Foreground and background colours, brightness and flashing are set by BASIC INK, PAPER, BRIGHT and FLASH commands. OVER may also be set, which performs an exclusive - or operation to overwrite any printing or plotting that is already on the screen. IN-VERSE will give inverse video printing. These six commands may be set globally to cover all further PRINT, PLOT, DRAW or CIRCLE commands, or locally within these commands to cover only the results of that command. They may also be set locally to cover text printed by an INPUT statement. Colour-control codes, which may be accessed from the keyboard, may be inserted into text or program listing, and when displayed will override the globally set colours until another control code is encountered. Brightness and flashing codes may be inserted into program or text, similarly. Colour-control codes in a program listing have no effect on its ex-ecution. Border colour is set by a BORDER command. The eight colours available are black, blue, red, magneta, green, cyan, vellow and white. All eight colours may be present on the screen at once, with some areas flashing and others steady, and any area may be highlighted extra bright.

Screen

The screen is divided into two sections. The top section — normally the first 22 lines — displays the program listing or the results of program or command execution. The bottom section — normally the last 2 lines — shows the command or program line currently being entered, or the program line currently being edited. It also shows the report messages. Full editing facilities of cursor left, cursor right, insert and delete (with auto-repeat facility) are available over this line. The bottom section will expand to accept a current line of up to 22 lines.

SPECIFICATIONS



Mathematical Operations And Functions

Arithmetic operations of +, -, \times , +, and raise to a power. Mathematical functions of sine, cosine, tangent and their inverses; natural logs and exponentials; sign function, absolute value function, and integer function; square root function, random number generation, and pi.

Numbers are stored as five bytes of floating point binary - giving a range of $+ 3 \times 10^{-39}$ to $+ 7 \times 10^{38}$ accurate to 9½ decimal digits. Binary numbers may be entered directly with the BIN function. =,

>, <, > =, < = and <> may be used to compare string or arithmetic values or variables to yield 0 (false) or 1 (true). Logical operators AND, OR and NOT yield boolean results but will accept 0 (false) and any number (true).

User-definable functions are defined using DEF FN, and called using FN. They may take up to 26 numeric and 26 string arguments, and may yield string or numeric results. There is a full DATA mechanism, using the commands READ,

There is a full DATA mechanism, using the commands READ, DATA and RESTORE.

A real-time clock is obtainable.

String Operations And Functions

Strings can be concatenated with +. String variables or values may be compared with =, >, <, > =, <=, <> to give boolean results. String functions are VAL, VAL\$, STR\$ and LEN. CHR\$ and CODE convert numbers to characters and vice versa, using the ASCII code. A string slicing mechanism exists, using the form a\$ (x TO y).

Variable Names

Numeric — any string starting with a letter (upper and lower case are not distinguished between, and spaces are ignored).

String – A\$ to Z\$. FOR-NEXT loops – A-Z.

Numeric arrays - A-Z.

String arrays - A\$ to Z\$.

Simple variables and arrays with the same name are allowed and distinguished between.

Arrays

Arrays may be multi-dimensional, with subscripts starting at 1. String arrays, technically character arrays, may have their last subscript omitted, yielding a string.

Expression Evaluator

A full expression evaluator is called during program execution whenever an expression, constant or variable is encountered. This allows the use of expressions as arguments to GOTO, GOSUB, etc.

It also operates on commands allowing the ZX Spectrum to operate as a calculator.

Cassette Interface

A tone leader is recorded before the information to overcome the automatic recording level fluctuations of some tape recorders, and a Schmitt trigger is used to remove noise on playback.

All saved information is started with a header containing information as to its type, title, length and address information. Program, screens, blocks of memory, string and character arrays may all be saved separately.

Programs, blocks of memory and arrays may be verified after saving.

Programs and arrays may be merged from tape to combine them with the existing contents of memory. Where two line numbers or variables names coincide, the old one is overwritten.

Programs may be saved with a line number, where execution will start immediately on loading.

The cassette interface runs at 1500 baud, through two 3.5 mm jack plugs.

Expansion Port

This has the full data, address and control busses from the Z80A, and is used to interface to the ZX Printer, the RS232 and NET interfaces and the ZX Microdrives. IN and OUT commands give the I/O port equivalents of PEEK and POKE.

ZX81 Compatibility

ZX81 BASIC is essentially a subset of ZX Spectrum BASIC. The differences are as follows.

FAST and SLOW: the ZX Spectrum operates at the speed of the ZX81 in FAST mode with the steady display of SLOW mode, and does not include these commands.

SCROLL: the ZX Spectrum scrolls automatically, asking the operator "scroll?" every time a screen is filled.

UNPLOT: the ZX Spectrum can unplot a pixel using PLOT OVER, and thus achieves unplot.

Character set: the ZX Spectrum uses the ASCII character set, as opposed to the ZX81 non-standard set.

ZX COMPUTING

SOFTWARE GAMES

Lineage: 40p per word.



Semi display: £9.00 per single column centimetre. Ring for information on series bookings/discounts.

All advertisements in this section must be prepaid. Advertisements are accepted subject to the terms and conditions printed on the advertisement rate card (available on request).



01 - 437 0699

Send your requirements to: MARK BECAREVIC ASP LTD., 1 Golden Square, London W1

SPECTRUM FOR SPECTRUM SPECIAL OFFER SOFTWARE SUPPLIES 20 super programs on one tape including: Atic Atac £5.35 Jet Set Willy Lunar Jetman £5.35 Defender, Breakout, Fighter, Lunar Landing. (Hopefully available now) The Hobbit£14.80 Hall of Things Transylvanian Tower ... £6.35 **Doomsday Castle** All for only £3.95 including VAT. Make Manic Miner £5.80 Wheely cheques/postal orders payable to: Miner Mod £1.85 **Dungeon Master** Chess Player £6.80 and many others at competi-KH Television, No P&P. We pay. Many more tive prices. 12 Harbour Street, titles in stock. PHONE NCS 0480 811813 CPU Whitstable, Kent. for more information or order via your credit card. Tel: 0227 263365 PO Box 13, Herne Bay, Kent CT6 5UR TRADE ENQUIRIES WELCOME SPECTRUM GAME 50 games for the Si clair spectrum, 16/4K. Join the Spectrum Software Club now, and choose a FREE GAME CASSETTE for you to keep from our Top Twenty Best Sellers listed below OVER 150 tried-and-tested guality games available at a discount from all the top software houses — Only are filly super high onality of mes of one The Need BEST programs are stocked. Our unique Exchange Plan means you can njoy any game from our catalogue for up to 30 days for just £1.00. EXCHANGE YOUR EXISTING GAMES or the Free Game you get from us. NEWSLETTER HARDWARE DISCOUNTS REVIEWS ETC STOP PRESS: *** TOP 20 TAPES *** 3D ANT ATTACK 48 11 3D SPACE WARS FLIGHT SIMULATOR 16/48 12 TRANSAM LUNAR JETMAN 48 13 MASTERCHESS ARCADIA 16/48 14 FROGGER KONG 16/48 15 AH DIDDUMS PENETRATOR 48 17 BLASTERMIND 16/48 There are now sixty games on this fantastic 48 48 16/48 16/48 compilation, yes 60 super high resolution arcade games that you will have hours and hours of 6 16/48 45 enjoyment from, guaranteed!!! 16/48 18 GOLF 48 19 MAZE CHASE 16/48 20 JD ESCAPE QUEST ADVENTURE GULPMAN 16/48 10 60 of the best games around including: Pacman, MEMBERSHIP APPLICATION Invaders, Frogger, Fruit Machine, Defender, Please enrol me as a member of the Name Spectrum Software Club. I enclose £9.95 (payable to Video International) Addr Lunar Lander, Pontoon, plus much more!! All on Address ind me the following Free Cassette one tape for only £9.95. Spectrum Software Club (ZX), Video International, 287-291 High Street, Epping, Essex CM16 4DA New for the 48K Spectrum, "Flipwind". An amazin g simulation of the sidewinder arcade fruit machine, features include random holds and nudges, flipwinding reels to a winning line. NOVA SOFTWARE 4 ZX81 GAMES FOR Visually stunning graphics and 'state of the art' presents THE PRICE OF 1 THE LAST SHIP OF ZENDOK machine code, true arcade sound effects. (48 ZX SPECTRUM) Multigames has 4 games on Introductory price £5.50. £4.95 le first part of a 3 part adventure 1 cassette for £3.50 Still available 50 arcade games ZX81 £6.99 The Empire of Thailax Are you MULTIGAMES ONLY AVAILABLE BY MAIL ORDER FROM: brave enough to challenge the evil Thailaxians? In this first text The Old Malthouse, adventure, you must re-activate the last ship of the once great fleet of Zendok by finding 6 controlling Brimpsfield, Nr. Gloucester ANCO SOFTWARE (DEPT ZX) 25 Corsewall Street, Coatbridge, crystals. Please make cheques/POs pay Scotland ML5 1PX able to: A. B. Saxton; and send to: Tel: 0236 32381 Nova Software, (Dept ZX), 2 Gertrude Road, Dracott, Derby's FAWKES computing tape I for ZX81. See software games ad in last issue or phone us on 0454 ANCO SOFTWARE ... THE ULTIMATE EXPERIENCE DE7 2NW. (Part 2 out soon) 416706 for more details.

ZX COMPUTING APRIL/MAY 1984

SOFTWARE APPLICATIONS GRAPH-IT plots any type of graph using cartesian/polar coordinates as required. Plots irregular data or functions (eg y = X2) (\$ 16/48K) RATIO Understand accounts with this simple-to-use program. Ratio plans a dozen or so emportant ratios, and tests you too! (\$ 16/48K) PROGAID (Socitum 16/48K) [here-SPECTRUM NOW FOR THE 48K ZX SPECTRUM POOLS MULTI-COLOURED SPTIRE-GRAPHICS A new UTILITY program: Replace User Defined PREDICTOR Graphics with Multi-Coloured Sprites and greatly PROGAID (Spectrum 16/48K) Userriendly machine code utility renum-bers, deletes, case change, list ariables, program length, memory, improve your games. casting program using 6 differ methods of prediction, based analysis of current form £4.99 FEATURES REM kill. ght and Demonstration program: Character Generator program: Instruction HOME INVESTOR (16/48K) 1.6.0 program. Create any size characters up to full screen. Choose driven program enables user to ascertain future value of investment, MAYDAY SOFTWARE colour, bright and flash for each character square. Save character Dept ZX, 181 Portland Crescent, actual rate of growth, present values, period required to amass specific sum, mortgages, and annuities, flat and redemption yields, net of tax returns data: Create animated characters. Beginners guide on how to use Stanmore, Middlesex HA7 1LR Sprites. ALPHA-NUM (48K) Nine-feature menu Remarkable Machine code routine prints Multi-Coloured Sprites includes alphabetical and numerical sorting, indexing, review, update and copy (for printer). Invaluable for teachers, small traders, authors, etc. instantly. Unprints Sprites fully restoring background. SPECTRUM SPEEDYLOAD: teachers small traders, authors, etc. R. G. Winfield, Oak Cottage, Gore Lane, Rayne, Essex CM7 8RL. Price £4.95.For 2 or more programs add £4 per program. ONLY £6 including p&p Halve your waiting time! This short program lets you save/load at From: B. SIDES SOFTWARE 3000 baud. Easy to use. Cassette (48K), £3.95. Ness Micro Systems, 100 Drakies Avenue, Inverness. 4 Willesden Road, Cefn-Glas, Bridgend, South Wales CF31 4RE TAPE COPIER 5 Makes back-up copies of all Spectrum programs (incl header-SPECTRUM SYNTHESISER **KEEP THE BANK** SPECTRUM KOPYKAT ss, m/c, unstoppable) that we are vare of with many unique features. (48K) Metronome, drum sounds. MANAGER AT BAY rolling chords and plano options IMPROVED PERFORMANCE WITH ... HOMAC Full money back guarantee if you By professional musician, £5.00. Scott Massie, No. 1 Bungalow, Firlands, Burghfield Common Simply the best. Copying any proare not satisfied. **ZX Home Accounting** am is now as easy as LOADing id SAVEing your own programs. * Loads in all program parts System continuously Verifies. Abo gram names. Header data. Abort Pro-Any ZX Spectrum program can be backed-up onto a fresh tape. Berks. Database for up to 1,000 re-* Full antions Even programs that cannot cords Spectrum: 3,000 for book-keeping and financial friendly. M/Drive Genuinely copies stopped can now be copied, 100 onto microdrive - stops programs to help make them run. per cent machine code. Prints file forecasting. ROADSAFETY MADE FUN on names. Copies headerless files. Fast data entry Cost only £4.50 or £5.50 with SPECTRUM KOPYKAT uses no M/Drive. (Overseas: +£1 Europe. £2 others). 48K ZX Spectrum. Work through Manages most accounts: bank program area so full size pro-grams over 41.7K (9K for 16K credit card, cash, savings, standing orders, direct debits this entertaining, educational credit 16K program with your under tens, they'll probably win a small prize!! £3.25. D J H Software, 179 Cornish 5 Stars from the HCW Review. With 3 out of 4 ratings of 100%! machines) can be copied PLUS FREE Header Reader Predicts credit card bills LERM, Dept ZX, Cottingham, Market Harborough, Leics. Up to 94 account headings program Despatched by first class Rd., Chipping Norton, Oxon. covering an eighteen month period (Spectrum: 30 months) return of post. Send cheque/PO for £4.95 to: MEDSOFT, 61 Ardeen Road, Doncaster, South Yorks DN2 5ER. IT CAN EVEN COPY ITSELF with annual carry forward. Printed or displayed sum-VICTAGRAPH PLOT WINDOW maries and statements for any Auto-Data Vehicle Diagnosis for ZX Spectrum & Tandy CGP 115 Printer Plotter (and interface) account or period. Fault Finder Spectrum version provides TOTAL PRICE £8 Suitable for most makes of vehicle Extremely comprehensive covering engine gearbox (manual and automatic) for up to twenty currencies or individuals; ZX81 for any New package and instructions absolute system only. Position your single currency only. design under the calibrated window brakes, suspension, steering an electrical system Superb value at £5.5 inc. VAT, Cheques and POs to ER brakes hen place the window mask sight POOLS PREDICTION HOMAC£8.95 inc. VAT. Cheques and POs to ERC Computer Services (Dundee), 53 Thurso Crescent, Dundee. over each co-ordinate and read off (ZX81-16K SPECTRUM) "POOLSWINNER" The ultimate pools Please state if ZX81 (16K) or K, Y for er into Data For plotter Victagraphics (ZX), 6A Bow Street, Rugeley, Staffs. U.K. WS15 2BT. Tel: (08894) 2426 Spectrum (48K) version is re-quired. Price includes cass-ettes and instructions. Post and and pages. Uses a database containing every match for 10 years League Football lover 20,000 packing £1.05 HORSE RACING ANALYSIS BY COMPUTER RATING METHODS ·Database updates automatically as results **David Martin** COMPUTER RATING METHODS Be like the Professionals, do your own RATINGS with real confidence when you use this unique "METHOD". There's nothing to beat it, so IT'S GOT TO BE YOUR BEST BET. Also included in this unique package is a very successful and easy Method for finding the most consistent "HORSE TO FOLLOW" plus a superb Staking Plan. Remember, you've nothing to lose but a lot to gain when you know "HOW" Suitable for both FLAT & N/H and supplied on one cassette. Don't delay, write today for further informa-tion leaflet enclosing SAE to: CRM, 14 Langdale Place, Newton INTERIOR DESIGNER ·Can be used in different modes for your own Associates Ltd Make furniture layouts with your 48/16K Spectrum. Move furniture unque Forecast Weh 10 year database £12.50 (p&p heet 71A Princes Road. with keyboard or joystick and copy POOLSDATA" **Richmond**, Surrey Outsbase containing teams, scores and dates of English Football League matches using printer £4.95 Mr. R. Williams, 84 Brentmoor Road, Bramhall, Stockport, SK7 3PY, **TW10 6DQ** 1978-83 • For analysis by users own programs • Supplied with starter analysis programs • 2 years data £7.50 5 years data £12.50 Telephone: 01-948 1053 0801 mediate dispatch from SELEC SOFTWARE Im MUSIC GAMES CRM, 14 Langdale Place, Newton Aycliffe, Darlington, Co Durham DLS 7DX. SPECTRUM 16K/48K 061-428 7425 **CRICKET STATISTICS.** Batting FIREWORK MUSIC Educational and Bowling figures, updates etc. 48K Spectrum. Great value £2.50. ame to help learn note names in reble / bass clefs. Action. colour. fireworks, explosions - and you learn to read music! Ages 8 SAE K Harrison, 50 Hill Top Avenue, Harrogate, N. Yorks. SPECTRUM Trade Secrets. TUNER Develop a sharp musical ear while you play Super tuning practice for guitarists etc. 1 and 2 player versions together for just £5. WANTED Includes making programs, unlistable, unstoppable, invisible, how to reveal such, revealing hidden 151 £5. Basic in machine code progams SPECTRUM owners we special-PROGRAMMERS. New, exciting SOFTWARE COTTAGE ise in serious software for home plus hints/tips, plus microdrive supplement - £3. ZX guaranteed (office ZC), 29 Chadderton Drive. programmes required for the ZX 19 Westfield Drive. Spectrum, cash/royalties paid. Phone Capricorn Software for Loughborough, Leics. LE11 3QJ and business applications. Send SAE for catalogue. SD Systems m: ZX81 ca LAE for tu Unsworth, Bury, Lancs. (ZX) PO Box 24, Hitchin, Herts. detail. (0795) 533979. 151 **ZX COMPUTING APRIL/MAY 1984**



UTILITIES



C10 COMPUTER CASSETTES INTRODUCTORY with library case and inlay card. 60p includes p&p. N. Dawson, OFFER Harlaw, Branthwaite, Workington, For ZX81 Users, a **New Ram-Pack** Anti-Wobble Module USTERED OFFICA Soon To Be Available Designed by professionals, the IDM 90 offers a no nonesense approach eliminate whiteout caused by Ram Pack wear & tear A Low Cost ZX81 to The IDM 90 is compact with a superb plastic coated finish in 4 attractive **EPROM** Programmer colours: black, red, yellow, & white (Larger model No. IDM 91 for printer facility) Cheap and simple to operate. for use with Intel 2716, 2732 or Price: £4.60 inc. VAT. P & P 70p. Send cheque, P/O, to similar Eproms. No awkward Gorof Rd., Ystradgynlais timing, just use poke statement IDM Products Swansea. Tel: 0639 842404 to program Eprom. Other (Dept ZX) (Money refunded if not delighted) peripherals can be plugged into rear of board. Fully assembled and tested. Only extras required are 4 x 9V batteries. For further Sircal Instruments (UK) Ltd., 11 Southfields Court, Home Computer "CONSOLE" in teakwood finish Sutton Common Road Sutton, Surrey SM1 3JH Simple self-assembly to house your: computer, VDU/TV. cassette player, tapes, REPAIRS printer, magazines ZX81 SPECTRUM. We can now SAFELY. offer out-of-guarantee repairs by our Computer Dept. Our engineers have had over three years experience servicing Sinclair TO ORDER: Send £49.00 plus £6.00 p&p Computer products. Price includ-ing p&p. ZX81 £11.50, 16K Ram (delivery 21 days) to: £9.95, Spectrum £18.75. Send with FORDBURY PRODUCTS cheque or PO. T.V. Service of Cambridge, French's Road, Cambridge CB4 3NP Phone (0223) 311371 PO Box 20, Hertford SG14 2LW FURTHER ENQUIRIES 0992 52053 SERVICES adapt electronics CABINETS The ar Soried India for ZXBG and the later RAMICK of Basic. Keep your micro and EDGE COMMUNICATION and add general methods or 2014day CASSETTE LEADS Devoted Senter Types (per SK ASSC Todar for 2218) or update year old 22100 SINCLAR ZEEL Programming instruction Menual MR ARAFECT for ZEEL methods Senter VIDEO OUTPUT ADAPTOR for any 22 or 2010CTRA provides companies video for 4 phones social ford instructiones MD SOLDER Hold MCCESSART SPECTRUM RESIZE Land for Instructor 1 Presents Social for VI and or other driven and SAE for forther details. 0150 Spectrum machine code? Why not seek the help of a professional accessories dust free. programmer? Send tapes, listings, tidy and secure. details and £2 fee to K. A. Baillie, 69 827 Davenport Avenue, Hessle, Hull Write or phone for colour brochure: TO STARLING CLOSE, BUCKHURST HILL, ESSEX 1031 MARCOL CABINETS PO Box 69, Southampton. ALARMS TEL: 0703 731168 SPECTRUM BURGLAR ALARM equipment Joystick adaptor lead for use with interface 2. Enables a Please visit our 2,000 sq. ft. showrooms or write or phone for your joystick to stimulate cursor 100 control keys (5 to 8, Fire). Rooley Avenue, Bradford BD6 1DR. Telephone: 0274 731531 Only £7.99 inc P&P ABTRON, 38 Rydens Avenue, Walton-on-Thames, SPECTRUM ZX81 Surrey KT12 3JP. OVERHEATING? NOISY? NATIONWIDE **KEYBOARD RUNS HOT?** Problems solved with PR adaptor. SHOPS & DEALERS no soldering, no dismantling, just plugs in place. Please state model, £8.95 plus 75p p&p. PR adaptor plus reset switch (allows **BROWN'S CASSETTES** system reset) £10.95 plus 75p MICROS 10 TDK Hi-resolution blank data páp. ZX supply repair service 55.95 inclusive Cheques & PO's to: PR Electronics, 14 Bretby cassettes C-15 £5.95. Suitable for the use of today's computers. 89 Euston Rd, Morecambe, Lancs TEL: 411435. Also open Sundays. Each comes complete with labels, inlay cards and library casing 75p p&p. Cheques/POs Close, Doncaster DN4 6EL. 24 hour answerphone 0302 530545/ Sinclair, Commodore, Acorn/BBC + Dragon + Lynx. Authorised dealer for Bug-Byte, Imagine, Quicksilva, Artic, Mel-bourne House, Silversoft etc. 0302 539747. German stockists: ERC Services, Heinrichstrasse Brown's Cassettes (Dept ZX) 15 Royston Road, Thornbury, 93, 4000 Dusseldorf, W. Germany Bradford BD3 Tel: 0274 661545

ACCESSORIES

ZX COMPUTING APRIL/MAY 1984

ZZOOM etc. Membership is £5 per

X Guaranteed Microdrive Ex-change is run by C A Bobker

ZX GUARANTEED (Dept ZC)

29 Chadderton Drive,

Unsworth, Bury, Lancs.

year. Europe £8 per year Please make cheques p

CLASSIFIED ADVERTISEMENT - ORDER FORM

2.	3.	When placing your a, please state classifica- tion required. Min. 15 words. 35p per word.
5.	6.	Send to:
8.	9.	ASP CLASSIFIED,
11.	12.	145 Charing Cross Road, London WC2.
14.	15.	Address
	a source based on the	
Star all		
		Tel.No.(Day)



IECOV I

ADDICTIVE		
ANIROG	75	K
APPLICATIONS	115	K
AGF HARDWARE	143	K
BUFFER	55	K
CARNELL	12, 13	N
CASCADE	52	N
CAMPBELL SYSTEMS	115	N
CERAN SOFT	47	N
СНЕЕТАН	103	N
COMPUSOUND	130	N
COMPUTER CABIN	93	P
CURRAH	IBCOV	P
DIGITAL INT.		P
D. K. TRONICS	30, OBCOV	P
DISCOUNT SOFT	130	F
EAST LONDON ROBOTICS	6, 7	F
ELECTRIC SOFT	55	F
FOX		S
FILE SIXTY	00	S
		~
GRAND DESIGN		5
	47	
GRAND DESIGN	47 70	S
GRAND DESIGN GAMES MACHINE HORNBY		00 00
GRAND DESIGN		5 5 5
GRAND DESIGN GAMES MACHINE HORNBY D. HUSBAND HESTACREST		SSTL
GRAND DESIGN GAMES MACHINE HORNBY D. HUSBAND		S S T L V

NCENTIVE 123	
(ELWOOD 36	
EMPSOFT 52	2
(ILN ENG 59)
(UMA COMP 130)
MARCOL 19	9
MEOW MICROS 74	1
MICROGEN 78	3
MICRODOT 98	
MICROSPHERE 26	5
NAT SOFT LIB 146	5
PROCOM	
P. V. TUBES 66	
PICTURESQUE 87	1
PINEHURST 87	7
REOSHIFT 22, 23	
RICHARD SHEPHERD 99	9
ROMANTIC ROBOT 146	5
SOFTECH 123	3
SOFTWARE BANK, THE 12	1
SOFTWARE SUPERMARKET	3
STELL 43	3
TECHNOLOGY RESEARCH 52	2
UNIVERSITY SOFT 12	1
VIDEO GAMES INT	
WIZARD	
	-

ADDIOTIVE

EXPERIENCE THE DEVASTATING SOUND OF MICROSPEECH ON YOUR SPECTRUM

- U EVERYONE FINDS IT FUN BECAUSE IT'S EASY TO USE (it says any word you want it to say)
- M EXCLUSIVE TECHNOLOGY MEANS ALL SOUND IS NOW PUT THROUGH YOUR TV
- AND THE GAMES WITH SPEECH

CON

ULTIMATE_Lunar Jetman.....BUG BYTE_Birds and the Bees.....OCEAN..Mr Wimpy. Hunchback. Moon Alert....QUICKSILVA..Mined Out ROMIK_3D Monster Chase_Shark Attack. Colour Clash....MARTECH. Blastermind.....MOGUL. Las Vegas Lady.....CRYSTAL_The Island..... DIGITAL FANTASIA. Mysterious Adventures (Parts 1-10).....LYVERSOFT. Lunar Rescue.....BRITANNIA. Grand Prix Driver.....CDS. Time Bomb. ARCADIA. Mushroom Mania.....PSS. Blade Alley.....MR MICRO. Crazy Golf. Punchy. Harlequin.....DKTRONICS. Maziacs

REM

REM

(some of these games are new versions of original programs)

MICRO

PRINT

AND THIS ISN'T THE END OF IT! **NEW PROGRAMS FROM** POSTERN VIRGIN SALAMANDER VISIONS INCENTIVE MIKROGEN SOFTEK ABBEX ANIROG AUTOMATA **HEWSON CONSULTANTS RICHARD SHEPHERD** SOFTWARE PROJECTS THOR FANTASY MICROMANIA M.C.LOTHLORIEN

WILL BE APPEARING SOON

AVAILABLE FROM COMPUTER DEALERS NATIONWIDE INCLUDING COMET . W. H. SMITH . JOHN MENZIES . WOOLWORTHS . GREENS . SPECTRUM

You won't wait long when you order from us! Send to: MICRO SPEECH OFFER, P.O.BOX 1, GATESHEAD NE8 1AJ or telephone: NEWCASTLE (0632) 824683

Please send meMICRO SPEECH units.	
Name (Print clearly)	
Address	
Postcode	
I enclose Cheque/Postal Order payable to "Micro Speech Offer"	
or debit my Barclaycard/Access account No.	
I understand that I can have my money back within 10 days of purchase if I am not de Please allow 21 days for delivery. 12 months parts and labour guarantee.	lighted.
Signed	

COMPLETE DETAILS ARE ON OUR LEAFLET

GOSUB

PICK ONE UP FROM ANY STORE

URRAH

TEL PEPERTITIES CONTRACTOR

H ONLY £29.95 EACH

including μ FREE SPEECH GAME "MYSTIC TOWER" μ COMPREHENSIVE MANUAL μ DEMO CASSETTE

Have you got what it takes to stay in the driving seat?

Joystick

compatible.

D

Now 3D Speed Duel will test your driving skills to the limit. With its choice of 3D circuits and swinging perspective scenery Speed Duel must take the chequered flag for compelling visual excitement. Put your skills to the test against this realistic race game. There are different levels of difficulty for you to

master for miles of thrilling driving.

> ommodore 6 Version availab

OOTS, JOI W.H. SMITH, AIN and THE S oftware at the UK or + 50p post ing.